A blueprint for Moorhead...



Housing



Community Vitality

Adopted 2005 Budget



Transportation & Infrastructure

Volume I



Good Government

City of Moorhead, Minnesota



Public Safety



Economic Development

...building tomorrow today!



Table of Contents

1	Budget Transmittal Letter Pages 1-1 thru 1-47
2	Executive Summary Pages 2-1 thru 2-41
3	Elected, Official & Citywide Administration
4	Police Department Pages 4-1 thru 4-12
5	Fire Department Pages 5-1 thru 5-11
6	Operations Department Pages 6-1 thru 6-20
7	Community Services Department Pages 7-1 thru 7-29
8	Proposed Capital Projects Summary



TO:

Memorandum

DATE: Au

August 23rd, 2004

FROM:

Bruce A. Messelt

City Manager

SUBJECT: Proposed 2005 City Budget

Honorable Mayor Voxland

Members of the City Council

I am pleased and honored to transmit for your review and consideration the enclosed *Proposed* 2005 Budget for operating and capital activities of the City of Moorhead for fiscal year 2005 (January 1st – December 31st, 2005). Unlike budgeting efforts in 2003 and 2004, which reflected the economic realities of both a major recession and unprecedented reductions in state aids to local governments, the *Proposed* 2005 Budget is seemingly reflective of early successes attained through the City's sustained effort to "grow Moorhead" and, by doing so, broaden and deepen the community's economic foundation and strong quality of life characteristics.

Increasing property tax revenues from a now larger and growing tax base afford the Mayor & Council a unique opportunity to consider in 2005: Increasing municipal expenditures while lowering the overall tax extension rate. However, it remains to be seen the extent to which the City's revenue base has been fundamentally increased or diversified to adequately protect against the vagaries of either market-based tax systems or state-sponsored assistance programs. It is with this in mind that the *Proposed* 2005 Budget recommends modest increases in programmatic and capital expenditures, limited endorsement of departmental requests for supplemental personnel and operating activities, and a 4% reduction in the proposed tax extension rate.

Alternatively, with no levy limits in place for 2005, the Mayor & Council do have the opportunity to consider additional revenue generation through property tax increases, to be budgeted and expended as deemed appropriate and prudent. Similarly, further constraints and/or reductions to the existing budget are indeed possible and, in some cases, perhaps worthy of discussion (in terms of program effectiveness, community priorities, and long-term budgetary solvency), should the Mayor & Council wish to initiate such a discourse.

With these thoughts in mind, I am please to provide the Mayor & Council with the following Budget Overview and summary information.

2005 BUDGET OVERVIEW

The *Proposed* 2005 Budget totals \$43,860,344 and represents a \$1,614,045 decrease from the Adopted 2004 Budget total of \$45,474,389 \(^{1}\). Few major variations are seen in *proposed*

¹ The Adopted 2004 Budget total of \$45,474,389 is \$19,195 less than the printed amount of \$45,493,584 found in the *Proposed* 2004 Budget book. This is due to several changes resulting from utilization of the new FundWare software package, which eliminates the previous "double counting" of internal fund transfers within the Police Department (GREAT program) and Community Services Department (Festivals program).



)

Memorandum

revenues, unlike 2003 and 2004, where LGA reductions and Fees/Charges for Service saw significant changes. For example, revenue from taxes stays the same, at 11%, when comparing 2004 to 2005.

On the expenditure side, Wages and Benefits represents 32% of the *Proposed* 2005 Budget but actually see a real dollar decrease from 2004. Debt Service as a percentage of overall Budget increases in 2005; reflective of the City's investment in infrastructure for projected community growth and economic expansion. Finally, the number of City full-time employees (FTE) is projected to increase by only 0.75 FTE.

Budget Theme: The theme for the *Proposed* 2005 Budget is "<u>A Blueprint for Moorhead...</u> <u>Building Tomorrow Today</u>" and it centered on the concept of a set of blueprints. Why such a visual focus? Because blueprints evoke the essence of what Moorhead it about as it enters 2005:

- Blueprints are more than just a mere set of "what if" plans; they represent a solid set of instructions to follow. Much like what Moorhead now has in place with the updated Comprehensive Plan, Housing Market Study, JOBZ Marketing Plan, CDBG Plan, etc;
- Blueprints imply activity already underway or imminent; such as downtown redevelopment, new housing and business starts, and major infrastructure projects; and
- Much like any capital project, Moorhead is indeed building tomorrow today; in terms of both infrastructure and investments. But more so than a simple construction project, Moorhead is also building tomorrow's citizens, tomorrow's residents and businesses, and tomorrow's community all though purposeful service delivery and programming!

Budget Format: You may also note that the structure and format of this year's document is different then previous years. This is primarily due to the utilization of the City's new FundWare software system, which provides a needed electronic linkage among key financial data functions, including Accounting and Budgeting. Equally important, however, is the City's continued efforts to improve the readability and understandability of the Budget, clearly one of its most important documents. The new format created by the FundWare Budgeting module is intended to advance these objectives, supplemented as necessary with additional narrative and summary information. The City's first test of this effort may come later this year, when, fir the first time, it submits its budgeting documents for consideration for the GFOA's Distinguished Budget Award.

Tax Levy: The 2004 Legislature did not re-impose levy limits during the 2004 regular session. Accordingly, levy limits for cities over 2,500 in population will expire for taxes payable in 2005. Cities are required to adopt a proposed tax levy and proposed budget for certification to the County Auditor on or before September 15, 2004. After that date, the tax levy may be decreased but not increased. However, the proposed budget is not subject to this restriction. The actual budget amount certified by the City may be higher or lower than the originally proposed budget and may remain flexible throughout the year. The final tax levy and budget must be certified to the county auditor by December 29th.

The proposed 2005 operating levy amount, along with the amounts levied for Debt Service and Special levies, result in a total proposed City Tax Levy of \$4,741,933, which is a \$70,583

increase (1.5110%) over the 2004 levy. The *proposed* percentage increase in under the allowable maximum of 1.5125% set by the MN Department of Revenue that would allow the City exemption from the Truth-in-Taxation hearings.

Revenue: Key factors in determining the revenue portion of the *Proposed* 2005 Budget include the following:

- Overall increase in Tax Levy and Local Government Aid of \$516,104 (4.37%) over 2004
- Liquor License fees increased \$1,000 from \$5,000 to \$6,000
- An increase of \$212,000 in the transfer to the General Fund from the Electric Utility
- EDA levy of \$140,000 for marketing and land acquisition in the City's industrial park

Expenditure: Key factors in determining the expenditure portion of the *Proposed* 2005 Budget include the following:

- Operating budgets were targeted with a 3% growth factor
- Wages received a 2% increase in accordance to the union contracts
- Continued maintenance of the employee Health Care Fund
- Health insurance was increased by 10%
- Increase in City share of Health Insurance costs:

	2004	2005
Single	\$ 284.03	\$ 311.30
Single + 1	\$ 358.86	\$ 411.91
Family	\$ 458.84	\$ 524.38

- A \$250,000 capital transfer from the general fund to the capital improvement fund
- \$550,000 to General Fund Reserves

What follows is a detailed breakdown of major elements of the 2005 Proposed Budget.

TAXES AND LOCAL GOVERNMENT AID

The City is proposing a levy amount of \$3,324,243 for the General Fund (see page 1-8). Of note, the City had a pure growth increase in estimated market valuation for new construction of \$47,243,100 (4.34%), meaning that any levy increase ultimately approved will be spread out across a larger property tax base. Because of this, the resulting Tax Extension Rate is actually estimated to decrease by approximately 4% in the *Proposed* 2005 Budget.

The Department of Revenue certified the Local Government Aid for the City of Moorhead at \$7,585,565. This is an increase of \$445,521 (6.24%) over 2004.

The Economic Development Authority (EDA) under its HRA powers is authorized by Minnesota Statutes, Section 469.033, Sub 6. to levy property taxes. The levy can't exceed 0.0144% of taxable market value and is levied by the EDA with the City's consent by resolution, and can go

to any purpose of the HRA law. The maximum levy is estimated to be \$140,000. The proceeds would be used to finance marketing and the acquisition of the additional MCCARA industrial park land.

Below is a summary of Tax Levies, Local Govt Aid, Homestead Credit and Mass Transit Aid. (See page 1-8)

City:	<u>2005</u>	<u>2004</u>	<u>2003</u>	<u>2002</u>	<u>2001</u>	<u>2000</u>	
Tax Levy	4,601,933	4,533,350	4,391,017	2,847,112	4,017,157	3,579,365	
Local Govt Aid	7,585,565	7,140,044	7,140,044	8,241,938	5,087,570	4,916,955	
Homestead Cr.	0	0	0	0	897,214	896,994	
Mass Transit	0	0	260,064	246,064			
Total City	12,187,498	11,673,394	11,791,125	11,335,114	10,001,941	9,393,314	
EDA Levy	140,000	138,000	132,947				
Total	12,327,498	11,811,394	11,924,072	11,335,114	10,001,941	9,393,314	

(Table 1 – TAX LEVIES & LOCAL GOVT. AID)

TRANSFERS

Reflected in the 2005 budget are the following transfers:

Enterprise Funds to the General Fund-

•	2005	2004	2003	2002	2001
	Budget	Budget	<u>Actual</u>	<u>Actual</u>	<u>Actual</u>
Wastewater Treatment	191,000	191,000	200,237	172,830	171,379
Storm Water Utility	38,000	38,000	35,723	31,721	29,747
Sanitation	365,530	359,400	243,370	236,814	234,746
Pest Control	47,140	47,140	47,695	47,681	47,059
Forestry	20,700	20,700	21,495	21,023	20,839
Total	664,375	656,240	540,240	<u>497,500</u>	503,770



Public Service Dept. transfers to City Funds. (See page 1-9)

	2005 <u>Budget</u>	2004 <u>Budget</u>	2003 <u>Actual</u>	2002 <u>Actual</u>	2001 <u>Actual</u>
Elec. transfer to Gen Fund	3,484,000	3,272,000	3,156,000	2,986,000	2,860,000
Water transfer to Gen Fund	245,000	229,000	229,400	219,000	207,490
Electric transfer to CI	980,000	935,000	869,000	856,000	803,600
Water transfer to CI	0	0	0	0	0
Electric transfer to EDA	50,000	50,000	50,000	50,000	50,000
Total	4,759,000	4,486,000	4,304,400	4,113,850	3,921,090

The Electric transfer to the General Fund is 17.7% of proposed 2005 eligible Electric Fund revenues.

SUPPLEMENTAL BUDGET REQUESTS

Appropriations for items listed as Supplemental Requests are included in the Proposed Budget. Included with each departmental budget is a complete and comprehensive list of the Supplemental Requests submitted, along with the City Manager's recommendations. The City Manager's recommendations have been reviewed by the City Departments and, as such, represent the consensus recommendations of the Manager and Executive Leadership Team.

PERSONNEL

Please refer to the City Staffing level summary for annual staffing level changes. (See page1-10)

2005 WAGES

The Ordinance setting the salaries for elected officials hasn't been adopted at this time. Therefore a 2% wage adjustment has been incorporated for budgeting purposes. The estimated salaries would be as follows:

Mayor \$1,530/mo

Council Member \$802/mo

Wages and benefits for all authorized employees and FTE's have been incorporated into the budget, including a 2% cost of living adjustment and an increase for the City share of health insurance.

CHARGES FOR SERVICES

See pages 1-11 thru 1-27 for the City's adopted 2004 fees and service charges. The departments prior to the final adoption of the 2005 budget will update their respective fees and service charges.



The Wastewater Treatment fund has projected fee increases budgeted in 2005 pursuant to council action previously taken to set rate increase for the following years:

2004	7%
2005	7%
2006	6%
2007	3%

GENERAL FUND - INTERGOVERNMENTAL FUNDING

The table below lists Intergovernmental funding for designated programs.

	City of Fargo	State	Federal	ISD #152
BJA armored vests		3,200	3,200	
Alcohol Compliance		2,800		
DOJ Drug Enforcement			9,800	
Narcotics Task Force		69,000		
Haz-Mat	10,000	45,000		
Police Training Reimbursement				
School Resource Officer (SRO)			80,000	5,800
Youth Intervention Officer		37,340		

(Table 2 – INTERGOVERNMENTAL PROGRAM FUNDING)

LIBRARY

Lake Agassiz Regional Library (LARL) informed the City that they are not requesting an increase in funding for 2005. The budgeted support of \$570,000 does, however, reflect an increase of \$2,646 over the amount appropriated in 2004. (See pages 1-28 thru 1-32)

DEBT SERVICE

\$8,252,400 is budgeted for Bond Principal & Interest. (See page 1-33)

OTHER NOTES

• Schedule of revenue and expenditures within the Capital Improvement Fund.

2004 Public Service Transfer	980,000
Estimated Interest	10,000
Transfer from Gen Fund	250,000
Industrial Park Acquisition	(140,000)
Transfer to Mun. Imp Fund	(176,895)
Supplemental Requests	(719,565)
Remaining Balance to be	203,540
Budgeted	203,340



- The Moorhead Healthy Community Initiative (MHCI) request for \$25,000 has been included in the 2005 budget with a 3% increase for a total of \$25,750. (See pages 1-34 thru 1-35)
- Proposed to be carried under the Council Discretionary Account is a balance of \$185,096, which may be used only at the Council's discretion.
- Cultural Diversity has requested \$13,650 for 2005, which is a 5% increase (650) over the 2004 appropriation. Included is \$13,390 in the budget, which reflects a 3% increase over 2004, the same as recommended for all outside agencies. (See page 1-36 thru 1-38)
- Included within the General Fund are transfers to the following designated funds:

PIR \$ 3,500 Airport \$ 49,350 Capital Improvement \$ 250,000

• Included within the Park Fund are transfers to the following designated funds:

H H I C \$ 166,489 (\$12,500 for building reserve) Sports Center \$ 91,510

- A request for \$25,000 was received from the Lake Agassiz Arts Council which is \$3,000 more than the 2004 funding. Included in the 2005 proposed budget is a 3% increase for a total of \$22,660, the same as recommended for all outside agencies. (See page 1-39)
- Included in the budget is West Central Initiative's 2nd payment of 5 for \$15,000. (See page 1-40)
- Included in the budget is funding for the FM Metropolitan Council of Government's annual dues of \$11,807 and \$10,114 of non-assessment dues. (See pages 1-41 thru 1-42)
- The Moorhead Community Access Television 2005 budget reflects \$44,260 of City funding. This is arrived at by reducing the annual appropriation of \$50,000 by the first of a 10-year repayment amount of \$5,740 that was advanced for the purchase of equipment.

CITY OF MOORHEAD COMPARISON OF TAXES PAYABLE TAX LEVY AND LGA PAYABLE 2004 - 2005

	2004	2005	Increase (Decrease)	% CHG
OPERATING LEVY				
GENERAL FUND	2,691,060	3,302,893	611,833	
PERA RATE INCREASE	21,500	21,350	(150)	
3-2-1 PROG 236 FUND	22,350		(22,350)	
3-2-1 PROG 237 FUND	24,620_		(24,620)	
	2,759,530	3,324,243	564,713	
SPECIAL LEVY:				
TIF CLASS 3a & 3b	1,298,120	1,277,690	(20,430)	
52. 65 52 5. 52	1,298,120	1,277,690	(20,430)	
DEBT SERVICE:	 -		····	
SPECIAL ASSMTS	28,224		(28,224)	
DEBT SERVICE	394,676		(394,676)	
TIF #1 PKG RAMP	32,800		(32,800)	
PACTIV				
ARMORY	20,000		(20,000)	
	475,700	0	(475,700)	
ECON DEV AUTHORITY	138,000	140,000	2,000	
TOTAL PROPERTY TAX LEVY	4,671,350	4,741,933	70,583	1.5110%
LOCAL GOVERNMENT AID:				
GENERAL FUND	3,758,617	3,565,793	(192,824)	
PARK FUND	1,264,827	1,511,265	246,438	
LIBRARY	679,200	699,508	20,308	
ECON DEVELOP	168,303	182,230	13,927	
RESERVE RQMT	550,000	,	(550,000)	
PERMANENT IMP	200,000	200,000	` oʻ	
SPECIAL ASSMTS	483,816	938,783	454,967	
TIF #1 PKG RAMP		32,800	32,800	
ARMORY		20,000	20,000	
MASS TRANSIT	35,281	43,614	8,333	
DEBT SERVICE		391,572	391,572	
TOTAL LGA	7,140,044	7,585,565	445,521	6.24%
Mn/DOT TRANSIT AID				
TOTAL LEVY & LGA	11,811,394	12,327,498	516,104	4.37%



TO:

Harlyn Ault

Finance Director

FROM:

Guy Thoreson

Administration and Finance Manager

DATE:

June 7, 2004

RE:

Electric and Water Division Transfer - 2005

While our utility budget process is not yet underway, our ten-year operating and cash flow forecast has recently been updated.

Based on our most recent estimates of electric and water revenues for 2005, the table below outlines our estimates of electric and water transfers to City funds for 2005 in comparison to our 2004 budget.

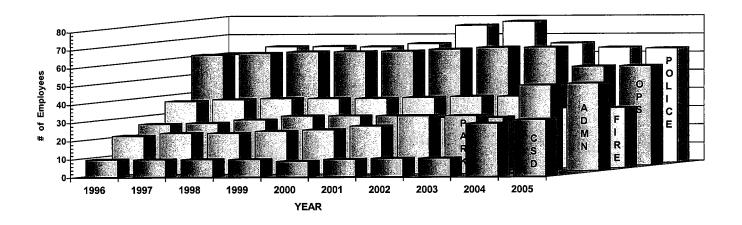
	2004 BUDGET	2005 ESTIMATE	CHANGE
Electric			
General Fund	\$3,272,000	\$3,484,000	\$+212,000
Capital Improvement Fund	920,000	980,000	+60,000
Economic Development Authority	50,000	50,000	0
TOTAL	\$4,242,000	\$4,514,000	\$+272,000
Water			7
General Fund	\$231,000	\$245,000	\$+14,000
TOTAL	\$4,473,000	\$4,759,000	\$+286,000

As usual, these are preliminary numbers.

GT/cag

CITY OF MOORHEAD

STAFFING LEVELS 1996 - 2005



■OPS

☐ FIRE

■ ADMN

	<u>1996</u>	1997	<u>1998</u>	<u>1999</u>	2000	2001	2002	2003	2004	<u>2005</u>
COMMUNITY SERVICES	9.50	9.50	9.50	9.50	8.50	9.50	10.00	10.00	29.080	31.080
PARKS - W / CSD	21.00	22.50	22.50	23.50	24.25	26.25	31.83	31.83	0.000	
ADMIN	26.00	26.50	28.25	30.38	30.38	30.38	29.38	29.38	47.000	48.000
FIRE	37.00	38.00	38.50	38.50	38.50	39.00	39.50	39.50	33.000	33.000
OPERATIONS	61.00	62.00	62.75	62.75	63.00	64.00	65.00	65.00	54.380	54.630
POLICE	60.00	64.25	64.25	64.00	65.75	75.75	77.80	65.80	63.315	62.815
	214.50	222.75	225.75	228.63	230.38	244.88	253.51	241.51	226.775	229.525

1	990		
	_	0.00	

Eng Sr. Office Assoc.

CSD

□ PARK

- 1 Patrol (Fast Grant)
- 1/2 Computer Oper/Progr
- Rental Hsg Insp 1
- 3/4 Golf Pro
- 3/4 Golf Grounds Keeper
- Crime Prevention Coor. 1
- 1 CSO
- 1/2 CSO
- Office Specialist Police 1/4
- 1/2 Office Specialist Police

- 1/2 Computer Oper/Prog
- 1/2 Building Inspector
- Office Specialist/WWT
- 3/4 Office Specialist/Payroll
- A/P Specialist

- Suprt. of Parks & Rec
- Computer Prog II
- Custodian Library
- 1/8 Parts Runner
- -1/4 Office Spl Police

1999

- 1 Forestry Mtce
- 1 Park Mktg Coor
- 3/4 Golf Pro VG
- Police GREAT Officer 1
- Office Spl WWT 1/4
- 1 **Business Dev Splts** Office Spl - Police

2000

- 1/2 Rental Hsg Insp
- Storm Water Mtce Assit
- Custodian Park
- Volunteer Coor.- Park
- Dispatchers Police
- Associate Planner 1
- Deputy Assessor - 1
- Assistant City Assessor
- City Planner - 1
- Planning & Zoning Adm 1
- Civil Engineers (WWT & Eng) 2
- Engineering Technician
- **Facility Operator** - 1
- Assistant to the City Engineer 1
- Sr. Engineering Technician

2001

- 1/2 Office Specialist -EDA
- -1/2 Office Specialist - Clerk
 - Dispatcher 1
- .17 Golf Pro
- .25 Golf Pro
- -1/2 Office Spec Assessing
- -1/2 Rental Housing Insp
- Office Spec Env Health 1
- 1 Park Tech-Tree Inspector
- 4.5 HHIC
- Office Spec Police .05
- Office Spec-COPS MORE
- WWT Utility Coordinator

2002

- Dispatchers Police
- LEC Communications Mgr

2003

□ POLICE

- City-wide reorganization: Dir of Administrative Services
 - 1 Assistant City Manager
- Accounts Payable Specialist
- 1 City Assessor
- 1 Development Svc Div Mgr
- Computer Programmer/Analyst
- Fleet Manager
- **Director of Operations** 1
- **Director of Promotional Services** - 1
- Park & Rec Div Manager
- Recreation Program Assistant
- Director of Recreation - 1
- Superintendent of Parks & Rec
- Administrative Assistant to the Fire
- Confidential Office Specialist 1
- Rental Housing Inspector - 1
- Sanitation Supervisor
- 1 WWT Mtce Supervisor
- **Engineering Inspectors** 3
- Deputy Chief of Police
- 1 Police Lieutenant
- -.36 Office Specialist Police
- -.125 Office Specialist - Police
 - Director of Public Works

 - Public Works Specialist WWT Mtce Assistant - 1

 - Director of Park Mtce - 1
 - Env & Reg Compliance Director
 - Park Mtce Supervisor
 - Park, Glf & Bldg Mtce/Fstry/ Pest Div Mgr 1
- Street Supervisor

2003 cont'd

- Fleet/Street/San Division Ma
- Refuse Carriers - 4
- Refuse Driver Office Spec - Fire/Rental Ho - 1
- Office Spec EDA
- Office Spec City Clerk Office Spec - City Clerk - 1
- Office Spec Streets/Sanitat
- -.5 Custodian - Parks HHIC

2004

- .25 Golf Course Mechanic
- Engineering Inpsector
- Engineering Technician
- Assessor
- 1 Data Manager
- Associate Planner
- Office Specialist CMO
- Neighborhood Services Co-1
- **Customer Service Supervis** 1
- 1 CSO
- -.5 Office Specialist Police
- Police Officer 1
 - Rec Program Supervisor

(cont'd) 1-10

PARKS & RECREATION FEES

ADULT PROGRAMS

	•
Water Exercise (Punch Card)	\$ 20.00 / 8 Punches

Aerobics	\$ 35.00
7 07 0 10 0 10 10 10 10 10 10 10 10 10 10 10	•
Co-Rec Volleyball (Fall)	\$100 00/Team
OU-100 Volleyball (1 dil)	20.00/Player
***************************************	20.00/1 layer
Co Doo Vallauhall (Carina)	\$100.00/Toom
Co-Rec Volleyball (Spring)	
	20.00/Player
Women's Volleyball	
	20.00/Player
Men's Volleyball	\$100.00/Team
	,
Men's League Basketball	\$250 00/Team
World Lought Busholder	
	25.00// layer
0 0 . (1) 18-13	¢ 1.00
Open Gym (Jr. High)	ֆ 1.00
	04541 44541
Master Soccer League	
	\$18/player/8 fields
FREE ADULT PROGRAMS	
Open Swim (High School Pool)	Program Not Offered
Open Swim (High School Pool)	Program Not Offered
Open Swim (High School Pool)	Program Not Offered
	Program Not Offered
Open Swim (High School Pool) YOUTH PROGRAMS	Program Not Offered
YOUTH PROGRAMS	Program Not Offered
YOUTH PROGRAMS Youth Baseball/Softball:	
YOUTH PROGRAMS Youth Baseball/Softball: T-Ball, Pop-Up, Knothole, Softball	\$30.00
YOUTH PROGRAMS Youth Baseball/Softball: T-Ball, Pop-Up, Knothole, Softball	\$30.00Program Not Offered
YOUTH PROGRAMS Youth Baseball/Softball: T-Ball, Pop-Up, Knothole, Softball	\$30.00Program Not Offered
YOUTH PROGRAMS Youth Baseball/Softball: T-Ball, Pop-Up, Knothole, Softball	
YOUTH PROGRAMS Youth Baseball/Softball: T-Ball, Pop-Up, Knothole, Softball	
YOUTH PROGRAMS Youth Baseball/Softball: T-Ball, Pop-Up, Knothole, Softball Cadet	
YOUTH PROGRAMS Youth Baseball/Softball: T-Ball, Pop-Up, Knothole, Softball	
YOUTH PROGRAMS Youth Baseball/Softball: T-Ball, Pop-Up, Knothole, Softball Cadet	\$30.00 Program Not Offered \$25.00 50% of Fee \$30.00
YOUTH PROGRAMS Youth Baseball/Softball: T-Ball, Pop-Up, Knothole, Softball Cadet	\$30.00 Program Not Offered \$25.00 50% of Fee \$30.00
YOUTH PROGRAMS Youth Baseball/Softball: T-Ball, Pop-Up, Knothole, Softball Cadet	\$30.00 Program Not Offered \$25.00 50% of Fee \$30.00
YOUTH PROGRAMS Youth Baseball/Softball: T-Ball, Pop-Up, Knothole, Softball	
YOUTH PROGRAMS Youth Baseball/Softball: T-Ball, Pop-Up, Knothole, Softball Cadet	
YOUTH PROGRAMS Youth Baseball/Softball: T-Ball, Pop-Up, Knothole, Softball	\$30.00 Program Not Offered \$25.00 50% of Fee \$30.00 \$25.00/Participant
YOUTH PROGRAMS Youth Baseball/Softball: T-Ball, Pop-Up, Knothole, Softball	\$30.00 Program Not Offered \$25.00 50% of Fee \$30.00 \$25.00/Participant
YOUTH PROGRAMS Youth Baseball/Softball: T-Ball, Pop-Up, Knothole, Softball	\$30.00 Program Not Offered \$25.00 50% of Fee \$30.00 \$25.00/Participant \$25.00
YOUTH PROGRAMS Youth Baseball/Softball: T-Ball, Pop-Up, Knothole, Softball	\$30.00 Program Not Offered \$25.00 50% of Fee \$30.00 \$25.00/Participant \$25.00 \$25.00 \$25.00 \$25.00
YOUTH PROGRAMS Youth Baseball/Softball: T-Ball, Pop-Up, Knothole, Softball	\$30.00 Program Not Offered \$25.00 50% of Fee \$30.00 \$25.00/Participant \$25.00 \$25.00 \$25.00 \$25.00
YOUTH PROGRAMS Youth Baseball/Softball: T-Ball, Pop-Up, Knothole, Softball	\$30.00 Program Not Offered \$25.00 50% of Fee \$30.00 \$25.00/Participant \$25.00 \$25.00 \$25.00 \$25.00
YOUTH PROGRAMS Youth Baseball/Softball: T-Ball, Pop-Up, Knothole, Softball	\$30.00 Program Not Offered \$25.00 50% of Fee \$30.00 \$25.00/Participant \$25.00 \$25.00 \$25.00 \$25.00
YOUTH PROGRAMS Youth Baseball/Softball: T-Ball, Pop-Up, Knothole, Softball	\$30.00 Program Not Offered \$25.00 50% of Fee \$30.00 \$25.00/Participant \$25.00 \$25.00 \$25.00 \$25.00
YOUTH PROGRAMS Youth Baseball/Softball: T-Ball, Pop-Up, Knothole, Softball	\$30.00 Program Not Offered \$25.00 50% of Fee \$30.00 \$25.00/Participant \$25.00 \$25.00 \$25.00 \$25.00 \$25.00
YOUTH PROGRAMS Youth Baseball/Softball: T-Ball, Pop-Up, Knothole, Softball	\$30.00 Program Not Offered \$25.00 50% of Fee \$30.00 \$25.00/Participant \$25.00 \$25.00 \$25.00 \$25.00 \$25.00 \$25.00 \$25.00 \$25.00
YOUTH PROGRAMS Youth Baseball/Softball: T-Ball, Pop-Up, Knothole, Softball	\$30.00 Program Not Offered \$25.00 50% of Fee \$30.00 \$25.00/Participant \$25.00 \$25.00 \$25.00 \$25.00 \$25.00 \$25.00 \$25.00 \$25.00 \$25.00 \$25.00 \$25.00
YOUTH PROGRAMS Youth Baseball/Softball: T-Ball, Pop-Up, Knothole, Softball	\$30.00 Program Not Offered \$25.00 50% of Fee \$30.00 \$25.00/Participant \$25.00 \$25.00 \$25.00 \$25.00 \$25.00 \$25.00 \$25.00 \$25.00 \$25.00 \$25.00 \$25.00
YOUTH PROGRAMS Youth Baseball/Softball: T-Ball, Pop-Up, Knothole, Softball	\$30.00 Program Not Offered \$25.00 50% of Fee \$30.00 \$25.00/Participant \$25.00 \$25.00 \$25.00 \$25.00 \$25.00 \$25.00 \$25.00 \$25.00 \$25.00 \$25.00 \$25.00 \$25.00 \$25.00
YOUTH PROGRAMS Youth Baseball/Softball: T-Ball, Pop-Up, Knothole, Softball	\$30.00 Program Not Offered \$25.00 50% of Fee \$30.00 \$25.00/Participant \$25.00 \$25.00 \$25.00 \$25.00 (Tots 4-6) 29.00 \$75.00 \$150 - 300 \$25.00/Session

Level 1-7	
Parent/Child	
Private Swim Lessons	. 30.00/four 30-min. sessions
Tennis Lesson:	
Beginner/Advanced Beginner	. \$30.00
Intermediate	. 35.00
Advanced	. 45.00
PeeWee	. 15.00
Rally	. 20.00
Art in the Park	Program Not Offered
Pumpkin Carve	.Program Not Offered
Tae Kwon Do	. \$ 35.00
Ice Show Tickets	. \$3.00 (age 6-12)
Adult (3-Show) Pass	.Not Offered
Youth Basketball Camp	. \$50.00
Youth Volleyball Camp	\$50.00
Youth Tae-Kwon-Do Camp	.Program Not Offered
Jr. High Open Gym	. \$ 1.00
Junior Golf	. \$30.00
Lil Linkers	· · · ·
Integrated Adapted Swimming Lesson	. \$30.00
Roller Blade Hockey (Mighty Ducks Arena)	Program Not Offered
YOUTH PROGRAMS	•
Summer Playgrounds at NRCS	. \$25.00 – 8 weeks (hrs 1-5 pm)
Winter Outdoor Rinks at NRCS	
Wading Pools	
Discovery	
Hershey Track Meet	

PARK FACILITIES/EQUIPMENT

Municipal Pool		
Daily Admission:	0.450	
Youth/Adult		
Family Hour		
Lap Swim		
Individual Season Pass		
Family Season Pass	\$70.00	
Municipal Pool Rental	\$50.00/hour	
•		
Wading Pools		
Daily Admission		
Rental	\$25.00/hour	
M. J. 10. 4 October		
Moorhead Sports Center:		
Ice Rentals	000 00 th	
Prime Time (8 a.m 10 p.m.)		
Non Prime Time (10 p.m 8 a.m.)		
Manager's Time (Unsold Ice)	Program Not Offered	
	ФГО ОО <i>Щ</i>	
Dry Floor Rentals		
1 Rink		
2 Rinks	\$800.00/day	
High School Rentals: Contract	\$ 71.37	
	612.00/A & B Games	
Red River Valley Figure Skating (Spring/Summer/Fall) (Contract)	\$65.00/hour	
	#00 00#	
Concordia Rentals (Contract)		
	525.00/Game	
10/14 0 4 4	¢00.00/L	
MYHA Rentals		
MYHA Tournament Game Rental	\$90.00/nour	
Coarte Coarter Figure Skater Leaker Poptal	\$ 25.00/Season (Sept-April)(April-Sept)	
Sports Certier Figure Skater Locker Nertial	D Mat O	ffered
Professional & Other Hockey: Non-prime Time	\$65.00/hour practices	
Prime Time	\$00.00/hour practices	
***************************************	600.00/Game	
Sports Contar Eitness Contar		
Sports Center Fitness Center: Daily	Program Not Offered	
Daily	15.00	
Punch Card (12 punches)		
Annual Pass (Adult)		-
Annual Pass (Family)	Program Not Offered	
Contouried Coffball(December) Compley		
Centennial Softball/Baseball Complex Softball Association	¢105 00	
Per Field		
	•	
4 Fields (Tournament)		
8 Fields (Tournament)		
12 Fields (Tournament)	Program Not Offered	
FM Athletics Youth Football	\$8.00/player/season	
Matson Field Reservation		
Legion, VFW, Babe Ruth	\$4 000 00/Season	
	year end balance in Matson Contribution Fund	
Babe Ruth		
Dane Valii	Light reimbursement after 30 hours use – MPS current rate	2
	Figur reminuractions after an inoura dae - init a content rate	•

Leagues	\$8.00/player/season
Tournaments	130.00/Field for Setup Cost*
Plus	
Plus	5.00/Tournament Game
*Set-up costs may be reduced by volunteer services. Based on full size	e field. Junior field cost would be \$65.00 set-up
Soccer Camps	
Moorhead Youth Tournament	\$ 8/game
ark Shelter Reservation (Gooseberry & Woodlawn Parks)	
Large (10 a.m 3:30 p.m. or 4:30 - 10 p.m.)	

Small (10 a.m 3:30 p.m. or 4:30 - 10 p.m.)	
	(Gooseberry/Woodlawn)
	\$40.00/day
Picnic Kit Rental	
Monday-Thursday	
Friday-Sunday	\$10.00/Weekend
(\$50 refundable deposit)	
eighborhood Recreation Center Rental	\$25.00/hour
rateboard Park:	December 1
Daily Pass	
Punch Card	
Season Pass	Program Not Offered
LF COURSE FEES:	
Weekday - 9 Holes	\$10.00
Weekday - 9 Holes Junior/Senior (restricted before 1:00 p.m.)	\$10.00
Weekday - 9 Holes	\$10.00
Weekday - 9 Holes Junior/Senior (restricted before 1:00 p.m.)	\$10.00
Weekday - 9 Holes Junior/Senior (restricted before 1:00 p.m.) Adult	\$10.00 \$16.00
Weekday - 9 Holes Junior/Senior (restricted before 1:00 p.m.)	\$10.00 \$16.00 \$16.00
Weekday - 9 Holes Junior/Senior (restricted before 1:00 p.m.) Adult Weekday - 18 Holes Junior/Senior (restricted before 1:00 p.m.) Adult	\$10.00 \$16.00 \$16.00
Weekday - 9 Holes Junior/Senior (restricted before 1:00 p.m.) Adult Weekday - 18 Holes Junior/Senior (restricted before 1:00 p.m.) Adult Weekend - 9 Holes	\$10.00 \$16.00 \$16.00 \$23.00
Weekday - 9 Holes Junior/Senior (restricted before 1:00 p.m.) Adult Weekday - 18 Holes Junior/Senior (restricted before 1:00 p.m.) Adult Weekend - 9 Holes Junior/Senior (restricted after 4:00 p.m.)	\$10.00 \$16.00 \$16.00 \$23.00
Weekday - 9 Holes Junior/Senior (restricted before 1:00 p.m.) Adult Weekday - 18 Holes Junior/Senior (restricted before 1:00 p.m.) Adult Weekend - 9 Holes	\$10.00 \$16.00 \$16.00 \$23.00
Weekday - 9 Holes Junior/Senior (restricted before 1:00 p.m.) Adult Weekday - 18 Holes Junior/Senior (restricted before 1:00 p.m.) Adult Weekend - 9 Holes Junior/Senior (restricted after 4:00 p.m.)	\$10.00 \$16.00 \$16.00 \$23.00
Weekday - 9 Holes Junior/Senior (restricted before 1:00 p.m.) Adult Weekday - 18 Holes Junior/Senior (restricted before 1:00 p.m.) Adult Weekend - 9 Holes Junior/Senior (restricted after 4:00 p.m.) Adult	\$10.00 \$16.00 \$16.00 \$23.00 \$11.00 \$18.00
Weekday - 9 Holes Junior/Senior (restricted before 1:00 p.m.) Adult Weekday - 18 Holes Junior/Senior (restricted before 1:00 p.m.) Adult Weekend - 9 Holes Junior/Senior (restricted after 4:00 p.m.) Adult	\$10.00 \$16.00 \$16.00 \$23.00 \$11.00 \$18.00
Weekday - 9 Holes Junior/Senior (restricted before 1:00 p.m.) Adult Weekday - 18 Holes Junior/Senior (restricted before 1:00 p.m.) Adult Weekend - 9 Holes Junior/Senior (restricted after 4:00 p.m.) Adult Weekend - 18 Holes Junior/Senior (restricted after 4:00 p.m.) Adult	\$10.00 \$16.00 \$16.00 \$23.00 \$11.00 \$18.00 \$18.00 \$26.00
Weekday - 9 Holes Junior/Senior (restricted before 1:00 p.m.) Adult Weekday - 18 Holes Junior/Senior (restricted before 1:00 p.m.) Adult Weekend - 9 Holes Junior/Senior (restricted after 4:00 p.m.) Adult	\$10.00 \$16.00 \$16.00 \$23.00 \$11.00 \$18.00 \$18.00 \$26.00 \$12.00
Weekday - 9 Holes Junior/Senior (restricted before 1:00 p.m.) Adult Weekday - 18 Holes Junior/Senior (restricted before 1:00 p.m.) Adult Weekend - 9 Holes Junior/Senior (restricted after 4:00 p.m.) Adult Weekend - 18 Holes Junior/Senior (restricted after 4:00 p.m.) Adult 6-Hole (Meadows only) 18 Hole play required Friday 12 Noon - 3:00 p.m., Saturday and Sund	\$10.00 \$16.00 \$16.00 \$23.00 \$11.00 \$18.00 \$18.00 \$26.00 \$12.00 ay 9:00 a.m 3:00 p.m.
Weekday - 9 Holes Junior/Senior (restricted before 1:00 p.m.) Adult Weekday - 18 Holes Junior/Senior (restricted before 1:00 p.m.) Adult Weekend - 9 Holes Junior/Senior (restricted after 4:00 p.m.) Adult Weekend - 18 Holes Junior/Senior (restricted after 4:00 p.m.) Adult 6-Hole (Meadows only)	\$10.00 \$16.00 \$16.00 \$23.00 \$11.00 \$18.00 \$18.00 \$26.00 \$12.00 ay 9:00 a.m 3:00 p.m.
Weekday - 9 Holes Junior/Senior (restricted before 1:00 p.m.)	\$10.00 \$16.00 \$16.00 \$23.00 \$11.00 \$18.00 \$18.00 \$26.00 \$12.00 ay 9:00 a.m 3:00 p.m.
Weekday - 9 Holes Junior/Senior (restricted before 1:00 p.m.) Adult Weekday - 18 Holes Junior/Senior (restricted before 1:00 p.m.) Adult Weekend - 9 Holes Junior/Senior (restricted after 4:00 p.m.) Adult Weekend - 18 Holes Junior/Senior (restricted after 4:00 p.m.) Adult 6-Hole (Meadows only)	\$10.00 \$16.00 \$16.00 \$23.00 \$11.00 \$18.00 \$18.00 \$26.00 \$12.00 ay 9:00 a.m 3:00 p.m.
Weekday - 9 Holes Junior/Senior (restricted before 1:00 p.m.)	\$10.00 \$16.00 \$16.00 \$23.00 \$11.00 \$18.00 \$18.00 \$12.00 ay 9:00 a.m 3:00 p.m.
Weekday - 9 Holes Junior/Senior (restricted before 1:00 p.m.)	\$10.00 \$16.00 \$16.00 \$23.00 \$11.00 \$18.00 \$18.00 \$26.00 \$12.00 ay 9:00 a.m 3:00 p.m. \$20.00 \$3.00 off 9-hole rounds; \$5 off 18-hole rounds.
Weekday - 9 Holes Junior/Senior (restricted before 1:00 p.m.)	\$10.00 \$16.00 \$16.00 \$23.00 \$11.00 \$18.00 \$18.00 \$26.00 \$12.00 ay 9:00 a.m 3:00 p.m. \$20.00 \$3.00 off 9-hole rounds; \$5 off 18-hole rounds.
Weekday - 9 Holes Junior/Senior (restricted before 1:00 p.m.)	\$10.00 \$16.00 \$16.00 \$23.00 \$11.00 \$18.00 \$18.00 \$26.00 \$12.00 ay 9:00 a.m 3:00 p.m. \$20.00 \$3.00 off 9-hole rounds; \$5 off 18-hole rounds.
Weekday - 9 Holes Junior/Senior (restricted before 1:00 p.m.)	\$10.00 \$16.00 \$16.00 \$23.00 \$11.00 \$18.00 \$18.00 \$26.00 \$12.00 ay 9:00 a.m 3:00 p.m. \$20.00 \$3.00 off 9-hole rounds; \$5 off 18-hole rounds. \$100.00 \$300.00 \$375.00

(Limited number available).....\$500.00

Non-restricted Pass: Single Course

Non-restricted Pass: Both Courses	,
(Limited number available)	\$600.00
Family Single Course	\$725.00
Family Both Courses	
(Includes all immediate family members of the passholder)	
Gold Pass	\$1,250.00
Offer 25 passes total. Includes unlimited play at both	
courses, unlimited range and gas cart use. Partner	
riding must pay one-half of cart rental to City.	
Course Improvement Fee (added to passes)	\$ 25.00
*** Tee Times: Three days advanced tee time privileges for a	Il passholders except Juniors.
Rentals	
6-Holes (The Meadows only)	Service Not Offered
9-Holes	
18-Holes	25.00
Private Cart Use	
Daily	N/A
Annual	
Driving Range / Range	
Jr. Basket	Service Not Offered
Basket	3.50
Punch Card (20 punches)	60.00
Punch Card (50 punches)	\$100.00
Club Rental	\$10.00
Pull Cart Rental	3.00
Senior Tour (18 holes)*	9.00
Tour plays weekday mornings at 8:00 a.m.	
Course Improvements Surcharge: **	
9-Holes	\$.25
18-Holes	

May.

MISCELLANEOUS FEES AND CHARGES

ADMINISTRATION/ACCOUNTING DEPARTMENTS:

110110111110111110000111111100000111111	
Annual Financial Report	\$25.00
Budget	15.00
Election Ward/Pct Maps	
Returned Check Charge	
Duplicate Satisfaction of Mortgage	

Photocopies:

Black and White	\$.10/page
8½ x 11 Color	1.00/page
8½ x 14 Color	1.25/page
11 x 17 Color	1.50/page

^{**} Voluntary Improvements Surcharge – these funds would be used for course improvements

COMMUNITY SERVICES DEPARTMENT

Tax Incentive Application\$275.00

ENGINEERING DEPARTMENT:

MILLIMIO DEL MANIELLE.	
Construction Plans	\$ 25.00/Engineering Plan
Engineering Lawn Grades	\$ 15.00 (Second Call Back)
Excavation Permits: Right-of-Way Excavation Permit	\$100.00
Trenching/Directional Boring Permit	
Trending/Directional boning Fernit	
	Minimum \$100.00 charge to molded oxeditation notes
Sidewalk Snow/Ice Removal Administrative Fee	\$20.00
Approach Permits	\$ 20 00 each
Curb & Gutter Replacement/Sidewalk Replacement Permits	.50/running ft
Cuito & Gutter Replacement Sidewalk Replacement Fernilo	Minimum \$10.00 Charge
	Hamanam wro.oo ondigo
Maps:	
Large City Aerial	\$15.00
City Map - Street Right-of-Ways (2-line) (Large)	7.00
Digital Copy	
City Map - Street Right-of-Ways (2-line) (Small)	5.00
City Map - Street Right-of-Ways w/plat and parcel lines	
Digital Copy	
	67.00
Quarter Section Plat	•
Quarter Section Aerial	•
Digital Copy	
Sanitary Sewer Map	
Digital Copy	
Storm Sewer Map	
Digital Copy	\$35.UU \$20.00%
Special Mapping requests, custom projects,	\$30.00/nour plus media costs

FIRE DEPARTMENT:

Reports: Fire Incident Reports (one copy free to victim of report) Codes/Correspondence And/Or Photographs requested to be produced as part of reports	\$3.00/report 3.00/1st page and .25/page thereafter 15.00/hr for staff time to assemble & copy the pages Actual cost
of production of photographs plus \$15.00 per hour for staff time used in having photographs recopied.	
Board of Appeals	\$ 25.00
Parking in Fire Lane	\$ 25.00
Daycare/Foster Care Inspections \$	\$ 50.00
Rental Registration Completed Required Elements of Crime Free Multi-Housing Program Without Participation in Crime Free Multi-Housing Program Transfer of Rental Registration Fee	\$15.00/unit \$25.00/unit \$25.00/unit

Rental	Registration	Inspection	Program	Fees

Initial Inspection	No Charge
1st Reinspection	No Charge
2 nd Reinspection	
3rd Reinspection	
4th Reinspection	
Each additional Reinspection	
Non-traffic Citation	Varies base

Late Registration Fees

One month late	\$25.00/dwelling unit
Two months late	
Three months late	\$100.00/dwelling unit

Rental Report

аі кероп:	
Rental Report (one copy free to owner and/or occupant of report)	\$3.00/report
Codes/Correspondence	3.00/1st page and
***************************************	.25/page thereafter
And/Or	\$15.00/hr for staff time to assemble & copy the pages

FORESTRY:

Dump Fees at Tree Disposal Site

1 ccs at 11cc Disposar offc	
Car	\$ 3.00 each
Pickup/without Side Boards	
Pickup/with Side Boards	
1-Ton Trucks	
2-Ton Trucks or Double Axle Trailers	20.00 each
Tandem Axle Trucks or Larger	30.00 each

- •Property owners may bring material that can be chipped to the disposal site at NO CHARGE.
- •Material originating from outside the City, but within Minnesota, will be charged two (2) times the amount shown on the schedule above. This includes elm material.
- Material originating from outside Minnesota will be charged at four (4) times the rate shown on the schedule above. This
 includes elm material.
- •Elm material from within City Limits can be dumped at no charge. Mixed loads (containing elm) will be charged at full rates.
- •Loads dumped with load tickets that included fraudulent location verification information will be subject to a \$100 penalty and additional criminal charges may be filed.

BRANCH PICKUP FEES

Branch pickups - 8" in diameter or less	•
Elm/Tree Boulevard Material	3
	•
Tree/Shrub Root balls (call-in collection)	\$20.00/cubic yd (\$20 minimum)

•Large piles of material that could be chipped (a pile that exceeds 8' wide x 12' long x 4' high) will be collected on a call-in basis by the pulpwood loader truck and charged as a pickup.

MASS TRANSIT FEES: Fees will be changed with new fareboxes following a public hearing

Fixed Route	
Cash Fares:	
Adult	\$ 1.00
Elderly & Disabled	
Youth (age 7-18)	
Child (age birth to 6)	
Offilia (age blitti to 0)	. 1100
Prepaid Tokens/Tickets: (10 or more)	
Adult	
Elderly & Disabled	50
Youth (age 7-18)	
Monthly Pass:	
Adult	\$35.00
Elderly & Disabled	
Youth (age 7-18)	
100th (age 7-10)	. 20.00
Transfers Between Moorhead Buses	Free
Transfers Between Moorhead and Fargo Buses	Free
MAT Paratransit	
Cash	\$ 2.00
Prepaid Coupons (10 or more)	
Transfers Between Moorhead and Fargo Senior Buses	
Passenger Assistants (1 per disabled person)	Free
DI ANNUNO O ZONINO DEDADINENT	
PLANNING & ZONING DEPARTMENT:	
Annexation Request	
Change in Non-Conforming Use	25.00
	25.00
Change in Non-Conforming Use	25.00 175.00
Change in Non-Conforming Use	25.00 175.00 175.00
Change in Non-Conforming Use	25.00 175.00 175.00 300.00
Change in Non-Conforming Use	25.00 175.00 175.00 300.00
Change in Non-Conforming Use	25.00 175.00 175.00 300.00
Change in Non-Conforming Use	25.00 175.00 175.00 300.00 100.00
Change in Non-Conforming Use	25.00 175.00 175.00 300.00 100.00 \$100.00
Change in Non-Conforming Use	25.00 175.00 175.00 300.00 100.00 \$100.00 15.00
Change in Non-Conforming Use	25.00 175.00 175.00 300.00 100.00 \$100.00 15.00
Change in Non-Conforming Use	25.00 175.00 175.00 300.00 100.00 \$100.00 15.00
Change in Non-Conforming Use	25.00 175.00 175.00 300.00 100.00 \$100.00 15.00 \$400.00 175.00
Change in Non-Conforming Use	25.00 175.00 175.00 300.00 100.00 \$100.00 15.00 \$400.00 175.00 \$175.00
Change in Non-Conforming Use	25.00 175.00 175.00 300.00 100.00 \$100.00 \$100.00 \$400.00 175.00 300.00
Change in Non-Conforming Use	25.00 175.00 175.00 300.00 100.00 \$100.00 15.00 \$400.00 175.00 \$175.00 300.00 25.00
Change in Non-Conforming Use Comprehensive Plan Map Amendment Conditional Use Permit Combined Conditional Use Permit/Variance Moving Permit Application Portable & High Impact Signs Annual License Fee Sign Placement Fee Subdivision of Land Minor Subdivision Variance Fee Combined Variance/Conditional Use Permit Board of Adjustment Appeal Zoning Map Amendment	25.00 175.00 175.00 300.00 100.00 \$100.00 15.00 \$400.00 175.00 \$175.00 300.00 25.00
Change in Non-Conforming Use Comprehensive Plan Map Amendment Conditional Use Permit Combined Conditional Use Permit/Variance Moving Permit Application Portable & High Impact Signs Annual License Fee Sign Placement Fee Subdivision of Land Minor Subdivision Variance Fee Combined Variance/Conditional Use Permit Board of Adjustment Appeal Zoning Map Amendment Books/Ordinances/Maps:	25.00 175.00 175.00 300.00 100.00 \$100.00 15.00 \$400.00 175.00 \$175.00 300.00 25.00
Change in Non-Conforming Use Comprehensive Plan Map Amendment Conditional Use Permit Combined Conditional Use Permit/Variance Moving Permit Application Portable & High Impact Signs Annual License Fee Sign Placement Fee Subdivision of Land Minor Subdivision Variance Fee Combined Variance/Conditional Use Permit Board of Adjustment Appeal Zoning Map Amendment Books/Ordinances/Maps: Land Use/Comprehensive Plan	25.00 175.00 175.00 300.00 100.00 \$100.00 15.00 \$400.00 175.00 \$175.00 300.00 25.00 300.00 \$35.00
Change in Non-Conforming Use Comprehensive Plan Map Amendment Conditional Use Permit Combined Conditional Use Permit/Variance Moving Permit Application Portable & High Impact Signs Annual License Fee Sign Placement Fee Subdivision of Land Minor Subdivision Variance Fee Combined Variance/Conditional Use Permit Board of Adjustment Appeal Zoning Map Amendment Books/Ordinances/Maps: Land Use/Comprehensive Plan Subdivision Ordinance	25.00 175.00 300.00 100.00 \$100.00 \$100.00 \$15.00 \$400.00 175.00 300.00 25.00 300.00 \$35.00 15.00
Change in Non-Conforming Use Comprehensive Plan Map Amendment Conditional Use Permit Combined Conditional Use Permit/Variance Moving Permit Application Portable & High Impact Signs Annual License Fee Sign Placement Fee Subdivision of Land Minor Subdivision Variance Fee Combined Variance/Conditional Use Permit Board of Adjustment Appeal Zoning Map Amendment Books/Ordinances/Maps: Land Use/Comprehensive Plan Subdivision Ordinance Zoning Ordinance	25.00 175.00 300.00 100.00 100.00 \$100.00 15.00 \$400.00 175.00 300.00 25.00 300.00 \$35.00 15.00 25.00
Change in Non-Conforming Use Comprehensive Plan Map Amendment Conditional Use Permit Combined Conditional Use Permit/Variance Moving Permit Application Portable & High Impact Signs Annual License Fee Sign Placement Fee Subdivision of Land Minor Subdivision Variance Fee Combined Variance/Conditional Use Permit Board of Adjustment Appeal Zoning Map Amendment Books/Ordinances/Maps: Land Use/Comprehensive Plan Subdivision Ordinance Zoning Ordinance Zoning Ordinance Comprehensive Plan Map	25.00 175.00 300.00 100.00 100.00 \$100.00 \$100.00 15.00 \$400.00 175.00 300.00 25.00 300.00 \$35.00 15.00 25.00 10.00
Change in Non-Conforming Use Comprehensive Plan Map Amendment Conditional Use Permit Combined Conditional Use Permit/Variance Moving Permit Application Portable & High Impact Signs Annual License Fee Sign Placement Fee Subdivision of Land Minor Subdivision Variance Fee Combined Variance/Conditional Use Permit Board of Adjustment Appeal Zoning Map Amendment Books/Ordinances/Maps: Land Use/Comprehensive Plan Subdivision Ordinance Zoning Ordinance	25.00 175.00 300.00 100.00 100.00 \$100.00 15.00 \$400.00 175.00 300.00 25.00 300.00 \$35.00 15.00 25.00 10.00 10.00

POLICE DEPARTMENT:

Animal Control:	
Licenses (Dogs and Cats)	\$ 5.00
Licenses (Dogs & Cats – Spayed/Neutered)	
Room/Board: Dogs	
Cats	
Impound	· · · · · · · · · · · · · · · · · · ·
No License Penalty Fee	50.00
Accident Reports (State)	\$ 5.00/report
Incident Reports (one copy free to victim of report)	3.00/1st page
for all pages thereafter	
and/or	\$15.00/hour for staff time to assemble & copy the pages
Record Checks	\$4.00
Drivers License Printouts	4.00
Audio Cassette Tapes	5.00
Video Tapes	22.00
Photos	
	cost of reprints
Digital Photos	
	\$.35 for each page
911 Type Transcripts (per hour)	. \$ 20.00
Radio Audio Recording (per hour)	20.00
Impound Fees	\$75.00 PLUS
possible additional charges by the towing firm for extra work (i.e. dollying, winching, etc.)	performed to complete the impound
(no. donying, anisoning, cooy	\$ 5.00/Day Storage Charge
Parking Violations	\$ 15.00
Late Penalty on all Parking Fees	
	25.00 over 30 days
Fire Lane Parking Violation	\$ 25.00
Handicap Parking Violation	100.00
Graffiti Removal	Cost to be determined

SANITATION DEPARTMENT:

Businesses with multiple containers are charged with the following formula:

- Container Rental charge (see chart below)
 - + Trip fee (# of coll/week x \$3.50 x 4.33 weeks/mo.)
 - + C.Y. fee (Container size x # of coll/week x \$1.58 x 4.33 weeks/mo.)
 - +SWMT (Container rent + trip fee + c.y. fee x 17%)
 - = Tota

Businesses with single containers are charged as follows:

1 YARD CONTAINER

Collection	Container	Trip	Cubic Yard			
Frequency Rental	Fee	Fee	Subtotal	Tax	Total	
4	5.5	15.16	6.84	27.50	4.68	32.18
2	5.5	30.31	13.68	49.49	8.41	57.91
3	5.5	45.47	20.52	71.49	12.15	83.65
4	5.5	60.62	27.37	93.49	15.89	109.38
5	5.5	75.78	34.21	115.49	19.63	135.12
6	5.5	90.93	41.05	137.48	23.37	160.85

2 YARD CONTAINER

Collection	Container	Trip	Cubic Yard			
Frequency	Rental	Fee	Fee	Subtotal	Tax	Total
. 1	9	15.16	13.68	37.84	6.43	44.28
2	9	30.31	27.37	66.68	11.33	78.01
3	9	45.47	41.05	95.52	16.24	111.76
.	9	60.62	54,73	124.35	21.14	145.49
5	9	75.78	68.41	153.19	26.04	179.24
6	9	90.93	82.10	182.03	30.94	212.97

3 YARD CONTAINER

Collection	Container	Trip	Cubic Yard			
Frequency	Rental	Fee	Fee	Subtotal	Tax	Total
1	11	15.16	20.52	46.68	7.94	54.62
2	11	30.31	41.05	82.36	14.00	96.36
3	41	45.47	61.57	118.04	20.07	138.11
4	11	60.62	82.10	153.72	26.13	179.85
6	11	75.78	102.62	189.40	32.20	221.60
	11	90.93	123.15	225.08	38.26	263.34

4 YARD CONTAINER

Collection	Container	Trip	Cubic Yard			
Frequency	Rental	Fee	Fee	Subtotal	Tax	Total
		15.16	27.37	57.53	9.78	67.30
2	15	30.31	54.73	100.04	17.01	117.05
3	15	45.47	82.10	142.57	24.24	166.80
4	15	60.62	109:46	185.08	31.46	216.55
5	15	75.78	136.83	227.61	38.69	266.30
6	15	90.93	164.19	270.12	45.92	316.04

6 YARD CONTAINER

Collection	Container	Trip	Cubic Yard			
Frequency	Rental	Fee	Fee	Subtotal	Tax	Total
1	17	15.16	41.05	73.21	12.45	85.65
2	17	30.31	82.10	129.41	22.00	151.41
3	17	45.47	123.15	185.62	31.55	217.17
4	17	60.62	164.19	241.81	41.11	282.92
5	17	75.78	205.24	298.02	50.66	348.69
6	17	90.93	246.29	354.22	60.22	414.44

SMALL BUSINESS - \$16.05 LARGE BUSINESS - \$27.61

Disposal at Transfer Station - Mixed Municipal Solid Waste	
All Cars (.75 cubic yard [cy])	\$ 5.00
Station Wagons (1.0 cy)	7.50
Vans, Pickups, Medium Trailers (2 cy)	10.00
Pickups with sideboards (3 cy)	15.00
1 Ton Trucks and Large Trailers (4 cy)	20.00
2 Ton Trucks (8 cy)	30.00
2 Ton Trucks with sideboards (10 cy)	45.00
Tandem (20 cy)	90.00
(17% Solid Waste Management Tax will be charged on above rates	
Packer Type Garbage Box per yard	\$ 15.00
10 yards	
12 yards	
16 yards	
18 yards	
20 yards	
25 yards	
(includes 17% Solid Waste Management Tax)	
Roll-off Containers	
Container Rental	\$ 2.50/c.y./Month
+ Trip Fee	65.00/Trip
+ Disposal Fee	11.00/c.y.
+ 10% Overhead Fee	•
+ Solid Waste Management Tax	17% of container rental
-	trip fee & disposal fee
Semi Trailers	Send to landfill
Appliances	5 10.00
Appliances with freon	15.00
Non-residents	Double above rates
ilding Materials:E	
Special Pick Up Fee	
Cars (.75 c.y.)	13.00
Station Wagons (1.0 c.y.)	19.00
Van, Pickups, Medium Trailers (2 c.y.)	25.00
Pickups with sideboard (3 c.y.)	38.00
1-Ton Trucks & Large Trailers (4 c.y.)	50.00
2-Ton Trucks (8 c.y.)	75.00
2-Ton Trucks with Sideboards (10 c.y.)	113.00
Tandem (20 c.y.)	

Packer type garbage box per yard.....\$30.00

10 yards	360.00 480.00 540.00 600.00
Recycling Container	\$ 5.00
Residential Garbage Collection Apartments	\$ 9.86/Month \$10.61/Month
\$0.60/nor	65.00/Trip Fee PLUS 26/ton + 10% Overhead Fee n-compacted c.y. nanagement tax
Non-residents	Double above rates

NO HAZARDOUS WASTE SHALL BE DUMPED!!!

WASTEWATER SYSTEMS DIVISION

With military and	
Hauled Wastewater/Septage Disposal Service Charge\$	30.00 / 1,000 Gallons
Equipment Rates	
Pressure Jet Machine w/Service Truck & Operators\$1	40.00/hour
Vacuum Inductor w/Service Truck & Operator 1	
Semi-Tractor w/Tanker & Operator1	
Sludge Applicator & Operator	
14" Crisafulli Pump w/Tractor	
6-inch Pump	
4-inch Pump1	25.00/hour
3-inch Pump1	
	75.00/hour
	90.00/hour
	30.00/hour
	42.00/hour
Mini-camera Service Inspection (with operators)\$4	00.00/service
Sewer Plugs:	•
42" -60"\$1	50.00/hour
30" - 42"	00.00/hour
	50.00/hour
6" - 12"	25.00/hour
Sewer Connection Charge:	
Single Family Residential\$ 2	50.00 per lot
All other uses	50.00 per acre
Wastewater Testing and Analysis	
BOD5 (Total and/or Carbonaceous)*\$	
OOD (1 todato)	39.00
Total Suspended Solids*	15.00
Volatile Suspended Solids	17.00
pH	10.00
Dissolved Oxygen	15.00
	25.00
Ammonia Nitrogen*	40.00
	40.00
Total Solids	15.00

20.00 Volatile Solids * Certified Analytes Prices apply to each sample analyzed (eg.; if influent and effluent analyzed, cost would be doubled). Prices listed are for samples delivered to the Moorhead WWT Facility, 2121 28th Street North. Prices listed will be increased by 25% for samples picked up by WWSD personnel within City limits. Prices listed will be increased by 50% for samples picked up by WWSD personnel outside City limits but within a ten (10) mile radius of the Moorhead WWTF. WWSD personnel must be notified of specific analyses to be conducted at least seven (7) days prior to sample(s) being delivered or picked up. **UTILITY BILLING COLLECTIONS:** Fire Service Fee \$ 0.50/Month **Forestry Services** Residential \$ 3.00Month Pest Control \$2.25/month Wastewater Disposal: Residential \$8.39/mo + \$1.29/CCF Volume charges are based on actual monthly water use. For May, June, July, August, September, and October billings, volume charges are based on the lesser of actual monthly water use or a maximum of 1.5 times the average water use of November, December, January, February, March, and April. For new customers and customers with no water use for some or all winter months, 600 CF is assumed. Volume charges are based on actual monthly water use. Wastewater charges are not applied to (or credits may be issued for) separately metered, non-sewered water use. Volume charges are based on actual monthly water use. Wastewater charges are not applied to (or credits may be issued for) separately metered, non-sewered water use. For residential customers, volume charges are based on actual monthly water use. For May, June, July, August, September, and October billings, volume charges are based on the lesser of actual monthly water use or a maximum of 1.5 times the average water use for November, December, January, February, March, and April. For customers without water service, new customers, and customers with no water use for some or all winter months, 600 CF is assumed. For commercial customers, volume charges are based on actual monthly water use. Industrial Customer Charge.....\$ 8.39/mo Flow Charge.....\$1,713.54/MG 0.00 / 1,000 lbs TSS Surcharge BOD and TSS surcharges apply to loadings at concentrations greater than 300 mg/L. **Sanitary Sewer Connection Charges:** Single Family Residential\$250.00 per lot Sump Pump Program Waivers Seasonal Waiver.....\$30.00/Year Non-seasonal Waiver No Charge

Residential \$ 4.22/month

Multiple Family Tenant 4.22/month

Commercial 16.72/month

Storm Water Utility ★ *

......

Institute/Industrial 32.22/month

* * Storm water utility billed with Wastewater Disposal Charges.

LICENSE/PERMIT FEES

\$ 100.00	0
25.00	0
\$200.00	0
50.00	0
\$ 200.00	0
25.00	0
\$ 250.00	0
\$ -25.0 (9 \$ 500.00 (Ordinance No. 2004-8)
0.00	\$ 250.00 (Ordinance No. 2004-8)
2,500.00	9 \$5,000.00 (Ordinance No. 2004-8)
0.00	0 \$5.22
\$ 25.00	0
# 200 O	2
1,000.00	J
500.00)
\$100.00)
35.00)
10.00)
\$ 50.00)
\$ 25.00	D/Screen/Year
\$ 50.00)
e 35.00	1
120.00)
¢ 35.00	.
25.00	
ን ፍ ሰብ	
35.00 35.00	
35.00)
35.00 25.00))
35.00 25.00 25.00)))
)))
35.00 25.00 25.00))))
	\$ 200.00 25.00 \$ 250.00 \$ 250.00 \$ 250.00 \$ 25.00 \$ 300.00 \$ 25.00 \$ 500.00 \$ 500.00 \$ 50.00

Figure 1. Detail Oaks as Otsassa	100.00
Fireworks Retail Sale or Storage	\$10.00/first nazzlo + \$5.00/nazzlo thereafter
Fuel Dispensing Stations	
Grain Handling/Dust	
Hazardous Materials	
Liquefied Petroleum Gas	
Paint Dealer	
Parit Dealer	20.00
Pest Control	
Service Station	
Spray Painting/Undercoating	25.00
Tank Installation (above or underground fuel)	Same as Building Permit Fee Schedule Table 3-A
Tank Removal (above or underground fuel)	
Temporary Structures	
Waste Tire Processing/Storage	35.00
Woodworking/Finishing	
FOOD/BEVERAGE/LODGING LICENSES	
Plan Reviews	
Food/Beverage/Lodging	\$150.00
Lodging Fees (No. of sleeping rooms, units and/or cabins) 1 - 18	\$125.00 \$150.00 \$175.00
Restaurant Fees (Seating Capacity) Inspection Fee + Seating	g Fee = Total License Fee
Inspection Fee	\$150.00
Seating Fee	
Late Fee	27.00
Limited Restaurant (Seating Capacity) Inspection Fee + Seat	
Inspection Fee	
Seating Fee	
Late Fee	25.00
Retail Food Handler License – Fees/Penalties (Fees set by I \$ 0 to \$49,999	\$ 77.00 fee, \$ 17.00 penalty
\$50,000 to \$249,999	\$ 165.00 fee, \$ 51.00 penalty
\$250,000 to \$999,999	\$ 276.00 fee, \$ 91.00 penalty
\$1,000,000 to \$4,999,999	\$ 799.00 fee, \$264.00 penalty
\$5,000,000 to \$9,999,999	\$1,162.00 fee, \$383.00 penalty
\$10,000,000 and over	\$1,376.00 fee, \$454.00 penalty
Special Event Fee	\$50.00

Vending Machine Fees	_	
	e chine on site	•
Exception: Nut vending machines Late Fee		
Mobile Food Unit		
		\$100.00
Mobile Home Park Fees		
	***************************************	\$100.00/50 sites
	••••	
Late Fee	***************************************	25.00
Swimming Pool Fees		
Annual		· · ·
Seasonal		
	* - Table 3-A (Other than New	1 and 2 Family Dwellings)
Total Valuation	Fee	
\$ 1 to \$ 1,500	\$25.00	\$27.50
1,501 to 2,000	\$27.50 for the first \$1,500 plus \$100.00 or fraction thereof to a	
2,001 to 25,000	\$35.75 for the first \$2,000.00 pl \$1,000.00 or fraction thereof to	
25,001 to 50,000	\$200.20 for the first \$25,000.00 \$1,000.00 or fraction thereof to	
50,001 to 100,000	\$337.70 for the first \$50,000.00 \$1,000.00 or fraction thereof to	
100,001 and up	\$530.20 for the first \$100,000.0 \$1,000.00 or fraction thereof	00 plus \$3.30 for each additional
Swimming Pools		By valuation as above
Wood Burning Stoves		\$30.00
Signs		\$25.00
Demolition		\$30.00
Inspections when no City F	Permit is issued	\$50.00
Manufactured Homes (mot	ile homes in courts)	\$30.00
Installation of LP and Propagation	ane tanks	\$15.00
Moving Permits (Building C	Codes)	\$30.00
Plan Review (project for wh	nich a site plan review is required)	
Inspection fee charge for in \$50.00 PLUS 25¢/mil		to the City which are located more than 10 miles from the

For the first five (5) fixture openings	\$25.00
For each fixture opening over five (5)	4.00
New Water Taps, each	35.00
New Sewer Taps, each	35.00
An investigation fee equal to the permit fee shall be charged	
whenever work is started prior to obtaining a permit	

HEATING PERMIT FEES - Table 3-C

Total Valuation	Fee
\$ 1.00 to \$ 500.00	\$16.50
\$ 501.00 to \$ 1,000.00	\$27.50
\$ 1,001.00 to \$10,000.00	\$27.50 for the first \$1,000.00 plus \$5.50 for each additional \$1,000.00 or fraction thereof, to and including \$10,000.00.
\$10,001.00 to \$50,000.00	\$77.00 for the first \$10,000.00 plus \$3.30 for each additional \$1,000.00 or fraction thereof, to and including \$50,000.00.
\$50,001.00 to \$100,000.00	\$209.00 for the first $$50,000.00$ plus $$2.20$ for each additional $$1,000.00$ or fraction thereof, to and including $$100,000.00$.
\$ 100,001.00 and up	\$319.00 for the first \$100,000 plus \$1.10 for each additional \$1,000.00 or fraction thereof.

BUILDING PERMIT FEES - Table 3-D (New 1 and 2 family dwellings)

Total Valuation	Fee
\$ 1.00 to \$ 1,000.00	\$22.00
\$ 1,001.00 to \$100,000.00	\$22.00 for the first \$1,000.00 plus \$3.85 for each additional \$1,000.00 or fraction thereof, to and including \$100,000.00.
\$ 100,001.00 and up	\$403.15 for the first \$100,000 plus \$1.93 for eachadditional \$1,000.00 or fraction thereof.

Other Inspections

Reinspection, additional plan reviews, changes, revisions.......\$55.00/hour (½ hour minimum)



June 18, 2004

Bruce Messelt Moorhead City Manager PO Box 779 Moorhead MN 56561-0779

Dear Bruce:

Lake Agassiz Regional Library (LARL) is pleased to present its' 2005 Preliminary Budget. It is a budget that has capitalized on savings and investments to purchase a new automation system and provide growth in library collections while finding new ways to reach more rural residents, now and in the future. And, we are pleased to let you know that this is being accomplished with no increase in the Signatory budget for the third year in a row.

As just mentioned, savings and investments created this opportunity at a time when city, county, and state budgets have been hit hard. LARL's budget reduction measures just prior to and early on in the biennium reduced the impact of shortfalls. State grants in areas such as: (1) senior volunteers; (2) delivery; (3) literacy; (4) staff training; and (5) serving those with disabilities, has provided more than \$200,000 to advance programs and services.

Together, your support and the work of many LARL staff and Board members, makes this year's level budget request a reality while continuing to make progress in a number of areas. As in 2004 and 2003, LARL's 2005 Budget request for the City of Moorhead is unchanged at \$567,354. A copy of the Board approved 2005 proposed budget is attached.

Over the last two years, a number of improvements have come about at the regional and local levels. These are just a few:

- ---a new automation system (scheduled to 'go live' in Sept. 2004);
- ---new children's computers with a variety of educational software programs in all branches;
- ---genealogy, poetry, literature, test preparation, and automotive repair online databases (available 24 hrs.

Lake Agassiz Regional Library

118 South 5th Street

PO Box 900

Moorhead, MN 56561-0900

phone 218.233.3757

toll free 800.247.0449 (within the LARL Region)

fax 218.233.7556

www.larl.org

Ada 218.784.4480

Bagley 218.694.6201

Barnesville 218.354.2301

Breckenridge 218.643.2113

Climax 218.857.2455

Crookston 218.281.4522

Detroit Lakes 218.847.2168

Fertile 218.945.6137

Fosston 218.435.1320

Hawley 218.483.4549

Mahnomen 218.935.2843

McIntosh 218.563.4555

Moorhead 218.233.7594

Mobile Library 800.247.0449

- a day/7 days a week);
- ---community partnerships for opening Library Links sites (in communities without a library) as an alternative to the growingly expensive and less viable Mobile Library;
- ---Locally, Fosston opened a new library as part of a community fine arts center;
- ---Crookston has re-modeled and re-carpeted;
- ---Detroit Lakes continues to offer a vibrant program for adults and children with a strong Friends group. This has resulted in a \$250,000 gift to the Library which will allow for some remodeling and enhancements to their library;
- ---Bagley is still working at raising funds for a new facility.

I would suggest for your consideration that this may well be the time when Moorhead may want to consider how it might plan for its changing demographics as highlighted by new schools being built and expanded as well as growing housing developments. On a more short-term, Moorhead Public Library continues to define itself as a traditional library with little comfortable seating, need for more modern displays, and a more inviting children's area (some of which is already being dealt with).

Celebrating its' 100th Anniversary, Moorhead Public Library can well be proud *i* its' history. It also may be the time to begin making plans for the next 25 years. What soon coming investment in Downtown will make the Moorhead Library look even more dated? What will be found in the media centers of our new schools, stores like Barnes & Noble, and community centers that become gathering points for the community that is not reflected in the local library?

Whenever I have advocated for renovation or new construction it has been because of two things: 1) library change is not keeping pace with community change; and/or 2) the library is not reflecting a thriving community. New library renovation or construction is often used by realtors, Chamber organizations and businesses to point to a quality of life that makes moving to the community a good investment.

I share this with you knowing that LARL's role is in the area of operations and that capital investment is uniquely the decision of the community. It is my hope that you will at least ask the question...is it time to plan for the future of library facilities? I also bring the topic forward because a temporary branch library (as in Fargo, which has been highly successful in meeting new demands and different customers) may be a model for Moorhead as it works over the next few years to keep Moorhead Library services vibrant. In all cases, staffing, training, interlibrary loan, delivery, materials, marketing, and echnology would involve LARL.

There is no purpose in these thoughts other than to create the opportunity to open up this subject for discussion now or in the foreseeable future which, of course, is your decision.

Sincerely,

Kathy Fredette

Regional Library Director

Kathy Fredette

218-233-3757, ext. 127

fredettek@larl.org

www.larl.org

cc: Anne Fredine, Moorhead Public Library Director/HUB Supervisor Stan Iverson, President, LARL Board of Trustees/Moorhead Library Board Member

Anne McLarnan, President, Moorhead Public Library Board Yoke-Sim Gunaratne, LARL Trustee/Moorhead Public Library Board Member

Cynthia Saar, LARL Trustee/Moorhead Public Library Board Member Linda Swanson, LARL Trustee/Moorhead Public Library Board Member Laurie Winterfeldt-Shanks, Moorhead City Council/LARL Trustee/ Moorhead Public Library Board Member

LAKE AGASSIZ REGIONAL LIBRARY

2005 PRELIMINARY BUDGET

with 2004/2005 BUDGET COMPARISON

Adopted June 17, 2004 - LARL Full Board Meeting.

	2004 Final	2005 Prelim	\$\$	%
CATEGORY	Budget	Budget	Variance	Variance
Personnel	1,647,594	1,798,321	150,727	9.00%
Library Materials	277,334	360,570	83,236	30.01%
Automation/Cataloging	90,282	86,500	(-3,782)	-4.19%
Programs/Services	33,700	38,900	5,200	15.43%
Other Operating Expenses	190,902	. 195,521	4,619	2.42%
Vehicle Expenses	10,533	21,066	10,533	100.00%
Capital Expenses	41,500	120,500	79,000	190.36%
Total Budget	2,291,845	2,621,378	329,533	14.38%

This Budget does the following:

- 1. Raises the Library Materials Budget to \$2.50 per capita. LARL is currently at \$2.07 per capita. (The state average is \$4.04 per capita.)
- 2. Adds \$25,000 for new materials at Library Link sites.
- 3. Adds \$4,619 for additional delivery to Library Link sites.
- 4. Allows for 60 hrs/wk of Library Link Sites part-time staffing (\$31,210).
- 5. Includes equipment for 6 Library Link sites.
- 6. Includes previous NCAP expenses into LARL's Annual Budget.
- 7. Innovative Interfaces Upgrade/Replacement \$20,000 annually to be added to whatever dollars are unspent from the current migration/upgrade project.
- 8. Includes \$50,000 per year for Technology (computer hardware/software) Upgrades.
- 9. Includes \$29,000 for III annual maintenance fee.
- 10. Increases the adult/children's programming budget by \$2,500.
- 11. Adds \$10,533 to Mobile Library and Van costs for gasoline/insurance/maintenance & repair.
- 12. Includes the Network Administrator and Volunteer Coordinator positions.
- 13. Increases staff training by \$2,700.
- 14. Lowers Operating Reserve.
- 15. Contributes interest income to budget.
- 16. Keeps Signatory costs virtually level for 2005!

LAKE AGASSIZ REGIONAL LIBRARY 2005 PRELIMINARY BUDGET

June 17, 2004 - Adopted by the Full Board.

	2003 Final	2004 Final	2005 Prelim.
REVENUE	Budget	Budget	* Budget
Becker County	150,665	160,098	4160:098
Detroit Lakes	174,370	174,370	174,370
Clay County	215,201	201,881	201,881
Moorhead	567,354	567,354	-567,354
Clearwater County	61,723	61,723	61 723
Mahnomen County	22,353	22,353	22,853
Mahnomen	14,586	14,586	14,586
Norman County	73,027	73,027	73,027
Polk County	180,381	180,381	180,381
Crookston	182,078	178,436	178:436
Wilkin County	40,421	40,421	40,421
Breckenridge	72,205	7 2,205	72,205
SUB-TOTAL	1,754,364	1,746,835	1,746,835
GRANTS			
State Basic Support	488,361	493,125	493,125
OTHER REVENUE			
Miscellaneous	75,950	75,950	75,950
Mobile Library Repl. Fund	0	0	25,000
3-year Library Links Project	0 -	0	10.533
Designated Fund for Lib. Links	0	0.	30,000
Transfer from current ML Oper	0	0	- 40,000
NWRL (est.) Reimbursement	0	0	30.000
Fund Balance/Shortfall	35,907	0	169.945
TOTAL REVENUE	2,354,582	2,315,910	2,621,378
EXPENDITURES			22
Operating	2,308,082	2,250,345	2,500,878
Capital	46,500	41,500	120,500
TOTAL EXPENDITURES	2,354,582	2,291,845	2,621,378

DEBT SERVICE 2005 BOND PAYMENT SCHEDULE

<u>Fund</u>	Fund Description	. <u>P</u>	<u>Principal</u> <u>Interest</u>			<u>Total</u>	
301	Municipal Improvement	\$	105,000	\$	70,395	\$	175,395
302*	MYHA Ice Arena		40,000		36,607		76,607
303**	Pactiv				323,674		323,674
304	Municipal Impr - East Highway 10		60,000		47,660		107,660
305	Debt Service Fund		285,000		105,822		390,822
386	Tax Increment - Urban Renewal		155,000		51,000		206,000
390	Tax Increment - Conference Cntr		780,000		106,255		886,255
392	Tax Increment - Brookdale Mall		100,000		175,000		275,000
395	Tax Increment - Regency/Holiday		155,000		502,064		657,064
	Special Assessments	•	1,675,000		1,219,252	- 2	2,894,252
601	Wastewater Treatment		903,486		832,423		1,735,909
613	Golf Course		145,000		227,958		372,958
615*	Sports Center		40,000		17,782		57,782
701	Vehicle Fund		65,000		3,022		68,022
874	Armory		25,000		_		25,000
	Total 2005 Bond Payments	\$ 4	1,533,486	\$:	3,718,914	\$ 8	3,252,400

^{*} Revenue Bonds funded by MYHA and ISD #152
**Debt Service payments will be funded from the prepayment of the Pactiv notes.



July 19, 2004

Bruce Messelt, City Manager City of Moorhead P.O. Box 779 Moorhead, MN 56561

Dear Bruce,

I am writing to formally request an item for \$25,000 be included in the city's FY2005 budget for Moorhead Healthy Community Initiative. This amount reflects the same amount the city has invested into the Initiative for the past several years. Because of mounting operational costs over that period of time, I am also requesting that if resources are available at the city, that an increase be considered.

As you know, the City of Moorhead and Moorhead Healthy Community Initiative (MCHI) have enjoyed a mutually beneficial relationship over the ten-year duration of the Initiative. The city has justifiably been proud of its role in the establishment of the Initiative and has promoted the Initiative as one of the examples of quality of life here in Moorhead. The Initiative has benefited from the leadership and support of the City, including the past five years, a financial contribution that matches the support provided by the Bremer Foundation. A new grant application is being prepared for Bremer for the next two years.

Local support is particularly critical now for the Initiative as state support is no longer available for after school programs. MHCI will continue to play both a supportive and leadership role to assure that the collective efforts in providing after school programs are maximized. The most critical role that we have been playing this past year is providing scholarships for kids who wish to participate in fee-based extra-curricular activities as well as those who need to be a part of after school activities that are now charging fees. After providing scholarships consistently to about 200 kids per year, our requests were 365 this past year! We are able to provide scholarships only to the extent that local citizens and companies are providing us with donations. The board and staff recently completed its strategic planning. We have resolved that it is critical during these times of reduced cash flow that we look to our own most valuable resource: our people. One of our initiatives is to examine ways that we can keep the message of healthy community/ healthy youth and developmental assets in front of every Moorhead resident, helping

each one become an asset builder. We do not need expensive programs, complex educational and training seminars, but we do need to be creative as to how we deliver this call to action to our concerned citizens. As you know because of your involvement in the planning, MHCI has assumed a collaborative role in setting up a community dialogue on service learning. It is to this end that we look to our partners to help us maintain the infrastructure and cash flow to provide these resources and to be more creative and responsive.

The \$25,000 match for the year 2005 will fund the following goals:

- 1. Sustain a citizen-driven foundation of MHCI through active involvement of adults and youth;
- 2. Sustain MHCI organizational support in order to coordinate and facilitate the provision of after school programs throughout the city;
- 3. Provide ongoing funding to provide scholarships to kids, K-12 for fee-based extra-curricular activities and out of school activities;
- 4. Promote and support the mentoring of Moorhead children and youth through the MentorLink program;
- Coordinate the LinkingUp mentoring program which provides college student mentors to sixth and seventh graders who are being introduced to the idea of attending post secondary education;
- 6. Promote the eight core values and 40 developmental assets throughout the community; and
- 7. Facilitate and participate in community wide efforts to support, engage and involve youth in civic improvement and self-enhancement projects.

Please contact me at 299-5437 should you have any questions or need more information. I am also very interested in attending a meeting of the council to update and provide information as may be useful.

Sincerely,

Barry Nelson) Executive Director

CC: Harlyn Ault

CULTURAL DIVERSITY RESOURCES

CULTURAL DIVERSITY

303 Roberts Street Fargo, ND 58102

PH: (701) 526-3000 FAX: (701) 526-3001

FARGO • WEST FARGO • DILWORTH • MOORHEAD

Mr. Harlyn Alt

July 9, 2004

Finance Director City of Moorhead P.O. Box 779, 500 Center Avenue Moorhead, MN 56560

Dear Mr. Alt:

Re: Funding Request for \$13,650 from the City of Moorhead for Year 2005

Cultural Diversity Resources would like to request that the City of Moorhead consider a budget allocation of \$13,650 to continue with our diversity programs and services for 2005. The amount requested includes a five percent increase for cost-of-living adjustments over 2003-budget of \$13,000. This also takes into account that more people including refugees and immigrants may have to be served due to increased numbers wanting to live in Moorhead due to economic growth, new schools and more new apartments and houses.

The funds will be used towards the continuation of programs and services to assist the poor and needy such as:

1. Multi-Ethnic Leadership Development

The goal is to increase the pool of ethnic leaders and eliminate barriers to community participation. In 2003, 39 refugee individuals received leadership and grant-writing training, public speaking, and technical assistance.

Cultural Diversity Resources (CDR) provides office and meeting space, administrative and technical services to assist the refugee and ethnic groups. Currently, refugees from the Bosnian, Sudanese and Somali community have offices and are using the facilities for meetings and workshops. CDR also assists ethnic groups through training workshop on a variety of topics-board issues, grant writing, fundraising and how to run a nonprofit organization. The majority of these individuals (85%) served are low to very low income. Native American groups have also used the space for meeting purposes.

CDR assisted the City of Moorhead with its recent community questionnaire to gather input from ethnic communities about community needs. Several ethnic individuals also met with Lisa Vatsndal to provide feedback on issues and needs in Moorhead.

2. Self-sufficiency – community connectors program

The goal is to assist individuals with language and cultural barriers to overcome housing, employment or poverty and move them towards self-sufficiency. The program served 130 individuals with housing and self-sufficiency issues in 2004.

Bilingual community connectors provided interpretation, information and referral services to assist clients access social and public services.

In 2004, CDR was successful in resettling 28 Bosnian refugees and helped them work towards self-sufficiency. CDR will continue to assist both new and old refugee and immigrants resettling into Moorhead and Clay County.

3. Community Interpreter Services (CIS)

CIS scheduled 610 medical interpreting appointments until July 2004 when the focus was on social and non-medical interpreting. Almost all clients receiving the interpretative services are refugees from low to very low-income background.

3. Domestic Violence Advocacy Project

Beginning of April 2004, four refugee and immigrant women (Bosnian, Hispanic, Sudanese and Arab-speaking) completed more than 30 hours of training to be domestic violence advocates. These women are assisting victims of domestic abuse on a variety of issues in partnership with many community agencies. Plans are underway to educate the ethnic communities about child and domestic abuse issues.

4. Community Technology Center

CDR received 10 new laptop computers to establish a 'Community Technology Center' in 2004. So far, 45 individuals have participated in computer classes. CDR also assisted 30 low-income individuals with income tax filing when CDR became a 'Volunteer Income Tax Assistance Center.'

5. Other programs and activities

Cultural Diversity Resources sponsors an annual refugee picnic where refugee families have an opportunity to socialize and meet with the general public. About 400 refugee individuals and residents in the Fargo-Moorhead metro area attended the function in 2004. CDR also organizes a 'Cultivate our Cultures' annual event featuring a variety show of local performers, cultural exhibits, ethnic foods, and children's activities. Other programs include human rights and diversity training, cultural presentations and publication of cultural profiles.

I want to thank the City of Moorhead for the ongoing partnership. I proud to announce that Fargo-Moorhead metro city was listed as one of 23 smartest cities for the work and approach to cultural diversity issues in the country. Please find enclosed the 2003 Annual Report and an article from the 'Forum.' Please call me on (701) 526-3000 ext. 203 if you have questions.

Sincerely,

Yoke-Sim Gunaratne
Executive Director

Enc.: 2003 Annual Report, Forum article

Cc.: Mr. Bruce Messelt, Manager, City of Moorhead

F-M group's approach to diversity high on list

Forum staff reports

A civic research organization has named the approach to cultural diversity in Fargo-Moorhead one of the 23 smartest in the country.

Pew Partnership for Civic Change said Cultural Diversity Resources, a Fargo-based nonprofit providing training and interpretive services, demonstrates seven key elements to building lasting change in a community.

Those elements are: investing right the first time, working together, building on existing assets, exercising democratic virtues, preserving the past, growing new leaders and inventing the future.

"The Fargo-Moorhead partnership is a top-flight example of how communities across this country can, and should, approach the cultural and racial changes in our country," Suzanne Morse, executive director of the Virginia-based organization, said in a news release.

Cultural Diversity Resources was founded in 1993.

The agency's efforts have taught about 5,000 people about cultural differences, helped schools develop inclusive curriculums and has lead new people to participate in community affairs, Morse said.



LAAC Board Members

Bill Thomas, President Bob Anderson, Vice President Rebecca Sundet-Schoenwald, Secretary Ben Clapp, Treasure Marilyn Ansten Hope Deutscher Cathy Jelsing Robert Kurkowski Jon Offut Sherry Shadley Steve Stark Martha Keeler Olsen, Executive Director

LAAC Member Organizations

Acappella Xpress American Guild of Organists Avalon Events Center Bonanzaville **Brant School of Dance Arts** Children's Museum at Yunker Farm Concordia College Creative Arts Studio The Entertainment Company FM Area Music Club FM Area Youth Symphonies FM Chamber Chorale FM Opera FM Community Theatre FM Symphony Fargo Park District Fargo Public Schools Fargo Theatre Fine Arts Club Friends of the Fargo Public Library Gooseberry Park Players Great Plains Harmony Heritage Hjemkomst Interpretive Center Jazz Arts Group KCCM/MN Public Radio Kid Core/Kids Kollectibles Lake Agassiz Concert Band Lake Agassiz Girls Choir Learning Bank Master Chorale Minnesota State University-Moorhead Moorhead Public Schools North Dakota State University Plains Art Museum Prairie Public Broadcasting Quilters' Guild of North Dakota Red River Boy Choir Red River Watercolor Society Rourke Art Gallery & Museum Third Street Acting Company Trollwood Arts & Culture Park Trollwood Performing Arts School

West Fargo Public Schools

Bruce A. Messelt City Manager 500 Center Avenue PO Box 779 Moorhead, MN 56561

May 24, 2004

Dear Bruce:

We have completed our re-granting round for 2004 and are making preparations for 2005. I met with Mayor Voxland on May 17th where I presented him with the results of the re-granting. He instructed me to present you with our formal request for 2005 arts funding. In a very much appreciated show of support for the arts in our area, the Mayor supported our request for \$25,000.00.

Moorhead raised its support for the arts from \$20,000.00 to \$22,000.00 in 2001. It has remained at that level since then. Even in difficult budgeting circumstances a year ago, Moorhead came through with its promised amount. That fact did not go unnoticed by LAAC or its members.

This year we were able to fund 21 of the 25 applicants, either fully or partially, who requested funding totaling \$63,985.00. We would love to have been able to fund all worthy applicants fully. Currently the funding level is at \$45.000.00.

Our number one function at LAAC is to be the instrument for re-granting city funds to area arts organizations. We do that and more. And to those ends the cities of Fargo and Moorhead provide operational funding to us. LAAC has developed, in the past few years, wonderful tools which "advocate and serve the arts." Our website, Art Forum, and Arts Events Calendar provide the means to promote our members' events, advocate for the needs of the arts community, and inform the public on a variety of matters related to the arts. We have plans for impacting arts education. The possibilities for making good use of our tools and talent is limited, however, by financial constraints. LAAC is very responsible, fiscally, we live within our means; but we want to do more with what we have. At the very least we want to make sure that the public is well aware of the informational tools that are at their disposal. And when they take advantage of what we offer, we want them to find a quality product.

LAAC products, or tools, do not garner income above and beyond cost. In fact, they cost us. It is for this reason that we rely on the generosity of our membership, which is growing, our contributors, and the city for support of our efforts. We want to give more financial support to the arts organizations in Fargo and Moorhead so that those dollars can turn into greater economic growth in our communities. So that we can continue to do what we do here at LAAC, and so that we can do it better, we respectfully request the improved request of \$25,000.00 for fiscal year 2005.

Sincerely,

Martha Keeler Olsen **Executive Director**



1000 Western Avenue Fergus Falls, MN 56537

July 19, 2004

Bruce Messelt City of Moorhead 500 Center Ave PO Box 779 Moorhead, MN 56561-0779

Dear Mr. Messelt:

"Bringing People and Resources Together...to Create Opportunities" has been the mission of West Central Initiative (WCI) over the past eighteen years. As we expand our capacity to meet the challenges in this new century, we are requesting City of Moorhead, to consider our charitable funding proposal of \$15,000 in 2005. This would represent the second payment of your intention to fund \$75,000 over 5 years 2004-2008.

We are profoundly thankful for the prior support extended by the City of Moorhead, in building this regional public foundation. Your support has enabled WCI to address critical needs in economic and community development, youth and family services and childcare. Through our partnership, WCI has provided over \$5.4 million in grants and loans in Clay County, including over 1.5 million in Moorhead.

Over the next few years, West Central Initiative will expand efforts that benefit Moorhead, Clay County, and the region. We will continue to emphasize the creation and retention of quality jobs, community development, technology, and programs for youth and families.

Support by the City of Moorhead, and other donors will allow us to address more regional issues and opportunities. To facilitate our continuing growth over the next five years, The McKnight Foundation has made an endowment challenge grant on a matching dollar-for-dollar basis, up to \$1.6 million. Also if WCI meets the challenge within the prescribed time, McKnight will award us an additional \$500,000 toward the endowment. The McKnight challenge runs from July 1, 2001 through June 30, 2006.

We welcome the opportunity to meet with you to discuss our plans for the future and details of our request.

Sincerely,

Nancy Straw President

CC: Kim Embretson, Wes Binner, WCI

Hancy Straw

Metropolitan Council of Governments

701.232.3242 ♦ FAX 701.232.5043 ♦ Case Plaza ♦ One North 2nd Street, Suite 232 ♦ Fargo, North Dakota 58102 metrocog@fmmetrocog.org

July 12, 2004

Mr. Bruce Messelt City Manager Moorhead City Hall P.O. Box 779 Moorhead, MN 56560

RE: Invoice for 2005

Dear Mr. Messelt:

The Fargo-Moorhead Metropolitan Council of Governments' 2005 revised operating budget was approved by the Council's Policy Board at their June 17, 2004 meeting. The 2005 operating "core budget" is \$565,503. Moorhead's dues share of this operating budget is \$11,807 (about 2%). Please note that there is no change in dues from 2004. Additionally, Moorhead's 2005 non-dues assessment of \$10,114 should be forwarded to COG, as local governments have asked the Council to administer these metropolitan consultant projects. We would appreciate receiving our annual dues payment (\$11,807) and the \$10,114 of non-dues assessment by January 31, 2005, or as soon as possible.

Also, please be aware that the City of Moorhead has agreed to cooperate with other metro jurisdictions for updated digital aerial photos. This will not be a COG assessment. However, for budgetary purposes you should be aware that Moorhead's share will be \$3,072.

Please feel free to call me if there are any questions regarding this \$21,921January payment. Thank you very much for the City's past support and we look forward to continued cooperative efforts on behalf of Moorhead.

Sincerely,

Robert L. Bright Executive Director

RLB Attachment

cc: Jeff Schaumann, Bob Zimmerman

File: RLB Letter/201.01

Moorhead Non-Dues Assessments 2005

Total Non-Dues	\$10,114
ITS Regional Architecture	\$ 768
Quiet Zone	\$1,000
Advanced Traffic Analysis Center Technical Assistance	\$ 768
Transportation / Land Use Growth Planning	\$ 384
Clay County Road 80 Corridor Study	\$ 240
Metropolitan Water Task Force	\$1,500
Metrowide Traffic Counting	\$2,304
Intelligent Transportation Systems Assistance	\$ 384
JARC	\$2,100
Traffic Count Maintenance Fund	\$ 576
Planning Advisory Service (PAS)	\$ 90

Please submit total dues (\$11,807) and total non-dues (\$10,114) assessments (Total of \$21,921) to COG by January 31, 2005.



TO:

Memorandum

DATE: September 7, 2004

FROM: Bruce A. Messelt
City Manager

Honorable Mayor Voxland Members of the Council

SUBJECT: Proposed 2004/05 Organizational Realignment

History & Overview: Over the past several months, your City leadership and rank and file staff have engaged in a conversation on a potential organizational realignment to best position the City for future growth and expansion. As the community grows, so does the need for new and expanded City services in certain areas. In order to take the organization to the "next level," I am seeking your input and support on a key end-of-year realignment plan that will ensure the organization remains dynamic, responsive, and efficient for future growth in the community.

Existing Vacancies: Three vacancies have been held open in the organization for several months, including:

- Associate Planner, Community Services Department (vacant since September 2003)
- Office Specialist, City Manager's Office/Clerk's Office (vacant since February 2004)
- Office Specialist, Community Services Department (vacant since July 2004)

Reallocation: The proposal before you tonight recommends reallocating personnel dollars in a more strategic and efficient manner. A modest amount of savings has been realized by holding these positions open (approximately \$55,000), and staff recommends these funds be reallocated to other, more immediate needs throughout the organization.

Realignment Plan: My recommendation is to rehire one and reallocate the remaining two of the three FTE vacancies mentioned above to more strategic areas. I propose the following:

- Hire New Neighborhood Services Coordinator (please see rationale below)
- Hire New Data Manager (please see rationale below)
- Replace Vacant CMO Office Specialist with Customer Service Supervisor
- Rehire CSD Office Specialist (emphasis on Econ. Dev. & Customer Service)
- Expand Part-Time Assessor from ¼ time to Full Time

The hiring of these positions is made possible with savings realized from holding the Associate Planner and Office Specialist vacancies open, along with a recommended increase in general fund-supported expenditures. The following is a breakout table that shows the sources of revenue and expenditures for the proposed realignment plan:

Resource Realignment

Proposed Resource to be Reallocated	2004
Community Services:	
Associate Planner (vacant)	45K
Office Specialist (vacant)	37K
City Manager's Office/Clerk:	
Office Specialist (vacant)	37K
Other Resources:	
Mass Transit	16.5K
Temporary Assessor	9.5K
Information Technology	15 K
Total Available Resources:	160K
Proposed Reallocation of Resources	2004/05
Community Services:	
Associate Planner to Assessor	51K
Replace Office Specialist (Econ. Dev./Customer Service Focus)	37K
City Manager's Office/Clerk:	
Office Specialist to Customer Service Supervisor	45K
Data Manager	51K
Neighborhood Services Coordinator	60 K
Total Proposed Resources:	244K
Less 2004 Vacancy Savings:	55K
2004 Needs:	29K *
2005 Needs:	84K

^{*}Assumes October 1st hiring date for new positions.

Rationale: The proposed realignment plan allows the organization to modestly, albeit conservatively, meet the increasing demands and challenges of our growing community. In terms of functional benefits, the proposed realignment improves services in the following areas:

Responsive and innovative neighborhood services with a new Neighborhood Services
 Unit Coordinator. This person will be charged with creating neighborhood preservation
 and revitalization programs while overseeing code compliance and the new
 administrative diversion program for problem properties. The position will take
 ownership of all code compliance issues and matrix across department lines (e.g.
 Community Services, Police, and Fire) to develop partnerships and programs that



encourage compliance to the new property maintenance standards. By consolidating code compliance into a single area, greater efficiencies and enforcement can occur.

- Better customer services and support with a new Customer Service Supervisor. City Hall has never had a formal customer service manager to schedule, train, and coordinate the activities of the City Hall staff that deal directly with our residents and citizens. This individual will improve front-line business functions and deploy a new customer-relations program for support staff. Better coordination and scheduling will result from this change. I also expect this person to work closely with the City Manager's Office to chart progress and ensure the consistent delivery of high-quality, customer-friendly services to the community. A detailed organizational chart outlining the relationship of this position to the organization will be available for review in the future.
- Increased emphasis on data integration and systems analysis with the new Data Manager position. Such positions are typically found in larger organizations, and I believe this position will help streamline business processes and introduce many strategic-level initiatives in the organization (e.g. e-commerce). This project manager will work across departmental lines to find new data efficiencies and opportunities for e-projects (e.g. Joint CAMA system with Clay County, GIS planning, GPS usage, etc.).
- More timely and responsive assessments with a full-time Assessor. With the majority of the Development Service Director's time being spent on development issues and projects, there is a backlog of work for the Assessing Unit to complete. This new position backfills the loss of Peter's time while improving service delivery to the community. Additionally, Peter's time will now focus solely on development issues, thereby increasing the amount of staff time devoted to growing the community and our tax base.

Net FTE Impact: After the shifts and adjustments in the organization are made, a net increase of 2.0 FTE is needed to implement the realignment plan. A formal change to the City's authorized strength level would be required by the Mayor and Council at a future meeting.

Physical Space Issues: Due to recent vacancies in City Hall and the pending relocation of Mass Transit to the Ground Transit Center (GTC) in Fargo, appropriate office space to accommodate these additional positions is found with existing City buildings. Additionally, well thought out physical space changes, now under consideration, will even further advance the organizational and community service objectives being proposed. They include the following:

• Locate the Neighborhood Services Unit at the Remley Fire Annex, bringing together neighborhood coordinating functions, the code compliance team, the Fire Marshall, Environmental Compliance Officer, and Fire Department officials currently conducting Rental Housing inspections. Other programmatic areas, such as CDBG and housing assistance could also be collocated with this unit at Remley, so as to integrate most neighborhood service functions, with additional coordination necessary among Police personnel and Police Volunteers, Operations Personnel, and necessary legal and IT support.



- Locate the Data Manager and Customer Service Supervisor positions on the 3rd Floor of City Hall, thereby maximizing their effectiveness, access, and customer service potential.
- Move the Development Services Director to 4th Floor City Hall, to be co-located with the Planning and Economic Development functions, as well as perhaps with the Building Codes Unit, which could move from Remley to City Hall to fully integrate all Development Service and related (e.g. Engineering) functions.

Summary: This end-of-year realignment plan achieves many important goals and objectives on behalf of the Mayor and Council. By reallocating existing vacancies and coupling them with additional resources, The City is able to improve the development services function, increase the integration of its databases and business processes, improve neighborhood services and code enforcement efforts, and create a lasting, tangible front-line customer service initiative that our citizens will notice and appreciate.

Over the next several days, I look forward to hearing your feedback and comments on this proposed plan, as well as those of City employees most directly affected (whom I will brief following tonight's discussion). Ever cognizant of resource constraints, the proposed resource realignment will aide tremendously in moving the organization to the "next level" without a major increase in general fund expenditures.

Thank you.

AMENDMENTS TO PROPOSED 2005 BUDGET

	REVENUES	EXPENDITURES
RIGINAL 2005 PROPOSED BUDGET	\$43,860,344	\$43,860,344
Staffing Changes:		
Eliminate Associate Planner position		(39,154)
Eliminate assessing temporary employee		(9,610)
Add Assessor position		51,000
Eliminate City Clerk Office Specialist position		(35,752)
Add Customer Service Supervisor position		45,000 (40,532)
Reallocate transit Office Specialist to 100% transit		(16,532) (15,000)
Reduce IT machinery & equipment expenditures		(15,000) 51,000
Add Data Manager position		60,000
Add Neighborhood Services Coordinator position General Fund reserves		(50,000)
Reduce unallocated council discretionary		(40,952)
Reduce unallocated council discretionary		(40,002)
SCBA Grant:		()
Reduce match included in original budget (12,000-9,600)		(3,400)
Increase Capital Improvements unallocated		3,400
Recognize grant revenue	86,400	00.400
Include purchase of SCBA equipment		86,400
Town & Country Golf Course:		
Golf Course operating budget	106,500	106,500
Land lease revenue	10,800	
Land purchase repayment		10,800
Veterans' Memorial:		
City Match - Capital Improvements		7,500
Reduce Capital Improvements unallocated		(7,500)
Uplinks GPS System:		
GPS advertising revenue	32,400	
GPS advertising commission (25%)		8,100
Cart rental rate increase (4,000 @ \$1.00)	4,000	
Projected addn'l cart rentals	4,550	
Lease Payment (50,000-8,000)		42,000
Golf Sales/Sponsorship (reduction of estimated unused		
revenue previously budgeted for commissioned sales)		(9,150)
Forestry Bucket Truck:		
Lease payments - 3 months		31,500
Lease / purchase option - 6 months		44,500
From reserves	76,000	,
City Manager Dudgets		
City Manager Budget:		(2,000)
Charter Commission (from 3,000 to 1,000)		1,000
Strategic Economic Development (from 2,000 to 3,000)		1,000
City Manager Contingent (from 2,000 to 3,000)		1,000
OOPTED 2005 BUDGET	\$44,180,994	\$44,180,994



CITY COUNCIL



MORRIS KELSVEN WARD 1



NANCY OTTO WARD 1



HONORABLE MARK VOXLAND MAYOR



JOHN ROWELL WARD 2



DIANE WRAY WILLIAMS WARD 2



LAURI WINTERFELDT-SHANKS WARD 3



DAN HUNT WARD 3



JIM DANIELSON WARD 4



GREG LEMKE WARD 4

CITY ADMINISTRATION

JOEL HEWITT FIRE CHIEF

CHAD MARTIN
OPERATIONS DEPARTMENT
DIRECTOR

BRIAN NEUGEBAUER
CITY ATTORNEY

HARLYN AULT FINANCE DIRECTOR

JEAN THOMPSON HUMAN RESOURCES



BRUCE MESSELT CITY MANAGER



MICHAEL REDLINGER ASSISTANT CITY MANAGER

GRANT WEYLAND POLICE CHIEF

SCOTT HUTCHINS COMMUNITY SERVICES DIRECTOR

ROBERT ZIMMERMAN CITY ENGINEER

KAYE BUCHHOLZ CITY CLERK

DON REDDEN
INFORMATION TECHNOLOGY

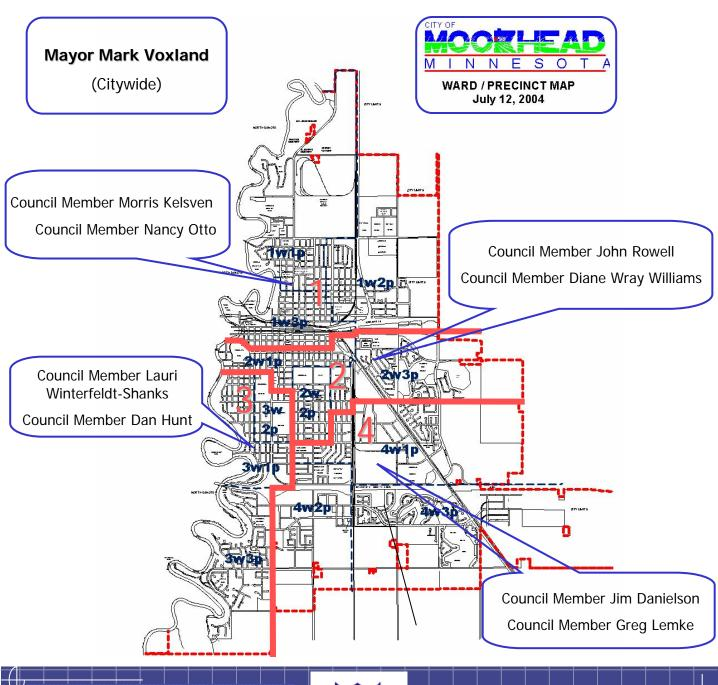
A blueprint for Moorhead ...



... building tomorrow today!



POLITICAL REPRESENTATION



A blueprint for Moorhead ...



... building tomorrow today!



DEMOGRAPHIC INFORMATION

Population:	Moorhead Population 2000 (U.S. Census) 32,	177
	Moorhead Population 2003 (U.S. Census Estimate)32,	786
	Fargo-Moorhead SMSA Population 2000 174,	,367

Age Distribution:	<u>Age</u>	<u>Number</u>	<u>Age</u>	<u>Number</u>
(2000 Census)	0-4	1,870	5-14	4,163
	15-19	3,967	20-24	4,737
	25-44	7,790	45-54	3,503
	55-64	2,043	65-74	1,878
	75-84	1,548	85+	678

Median Age - 28.7

Racial Distribution:	White	29,628	92.0%	
(2000 Census)	Black	247	0.8%	
	American Indian Native Hawaiian &	410	1.3%	
	Other Pacific Islander	14	0.0%	
	Other	676	2.1%	
	2 or more Races	577	1.8%	
	Hispanic*	1,439	4.5%	* Not a race, bu ethnic group

Al-America City

2 - 3

but an



HISTORY OF MOORHEAD

Historic Moorhead - Moorhead, Minnesota, is indeed at a crossroads: a natural crossing point of the Red River of the North, a place where Minnesota and the Dakotas meet. This has made Moorhead of today a civic, cultural, educational and commercial hub. But in the old days, it was a much different, and much wilder, story.

Frontier Settlement – Moorhead was settled in the 1870s at a natural crossing of the Red River. For many years, this lively frontier town served as a transfer point for goods and passengers between the Twin Cities of Minneapolis and St. Paul and Winnipeg, Manitoba. Hudson Bay Company goods were hauled by oxcart from St. Cloud to Moorhead, then reloaded onto riverboats for the journey north on the Red. It was a rough-and-ready time-and Moorhead was a rough-and-tumble town!



(Front St.) Center Ave. - 1923

The New City - Founded on September 22, 1871, the city was named for William G. Moorhead, a director of the Northern Pacific Railway. Moorhead was officially incorporated in 1881 and later that same decade added electric, water, sewer, fire and police services. That was also when Moorhead developed a reputation as "Sin City," with more than 100 bars at a time when neighboring Fargo, N.D., did not allow the sale of alcohol.



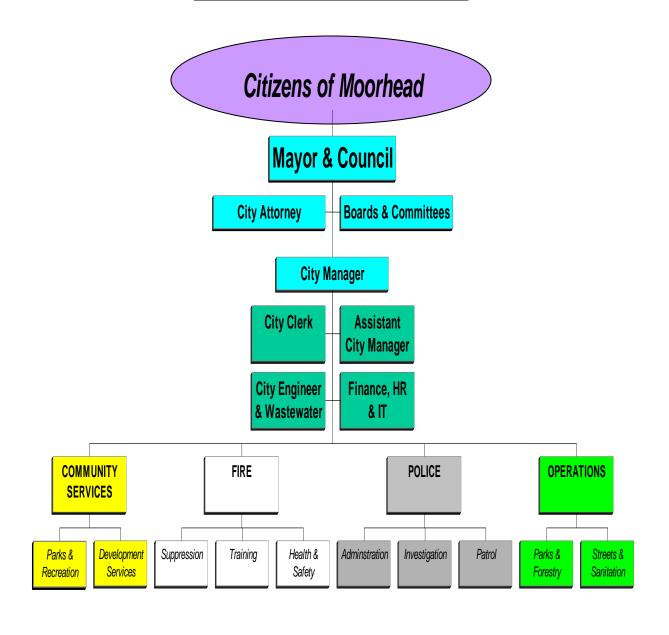
(Front St.) Center Ave. - 1987

Transcontinental Crossing - Today, Moorhead is still considered a transcontinental crossing; with I-94 intersecting U.S. Highway 75 here and I-29 just west of the City limits. While distribution and transfer industries remain a vital part of our business environment, educational, community, and service industries now play an increasingly important role. Concordia College, Minnesota State University Moorhead, and Minnesota State Community & Technical College - Moorhead have helped build a strong reputation for education and culture.





CITY ORGANIZATION



A blueprint for Moorhead ...

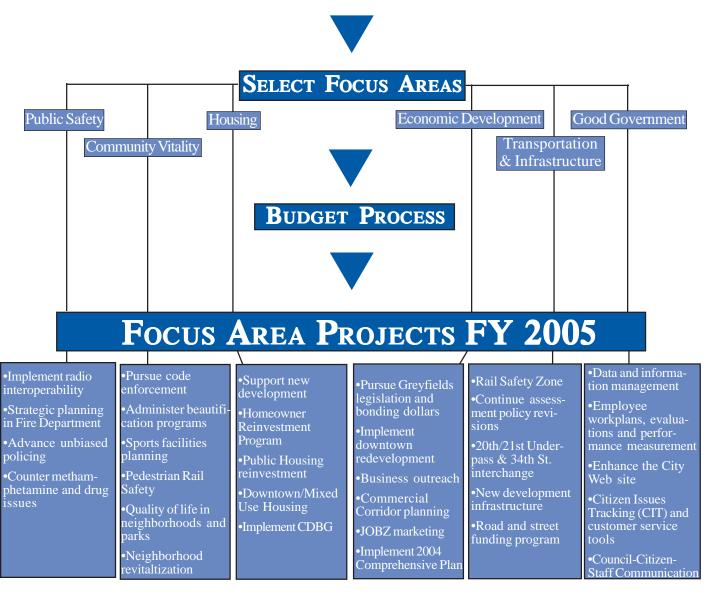


CITY OF MOORHEAD STRATEGIC DIRECTION

2004 Comprehensive Plan

- CDBG Consolidated Plan for Housing & Community Development
- EDA 2003 Goals/Strategies Report
- Downtown Revitalization Plan
- Housing Market Study/Task Force Report
- Human Rights Report
- Beautification Task Force Report

- Metropolitan Bicycle/Pedestrian Plan
- Metropolitan Transportation Plan
- Project Tomorrow
- Romkey Neighborhood Task Force Report
- Transit Development Plan
- Transportation Improvement Plan
- Veteran's Memorial Task Force Report





DEPARTMENTAL WORKPLANS, PROJECTS & NORMAL SERVICE DELIVERY



2004-2005 BUDGET COMPARISON

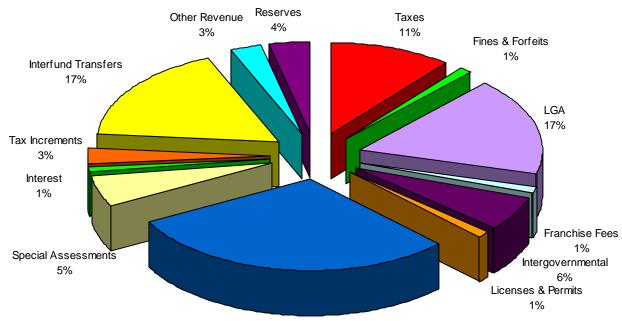
	2004 BUDGET	2004 ADJUSTED*	2005 BUDGET	INCREASE (DECREASE)
ELECTED OFFICIALS & CITYWIDE ADMIN	\$ 21,966,536	\$ 22,445,540	\$ 20,387,950	\$ (2,057,590)
POLICE DEPARTMENT	5,608,401	5,620,976	5,561,425	(59,551)
FIRE DEPARTMENT	2,372,638	2,373,038	2,596,872	223,834
OPERATIONS DEPARTMENT	8,109,458	8,493,109	9,331,603	838,494
COMMUNITY SERVICES DEPT.	5,508,606	6,541,726	6,303,144	(238,582)
TO RESERVES:	1,927,945	0	0	0
TOTAL:	\$ 45,493,584	\$ 45,474,389	\$ 44,180,994	\$ (1,293,395)

^{*}Adjusted to reflect account structure changes implemented during the Fundware conversion.





BUDGETED REVENUES



Chgs for Services 30%

Taxes	\$ 4,741,933
Fines & Forfeits	506,500
LGA	7,585,565
Franchise Fees	415,600
Intergovernmental	2,760,569
Licenses & Permits	544,593
Chgs for Services	13,181,656
Interest	357,530
Special Assessments	2,361,648
Tax Increments	1,293,462
Interfund Transfers	7,570,389
Other Revenue	1,174,712
Reserves	1,686,837
	\$44,180,994

A blueprint for Moorhead ...



... building tomorrow today!



COMPARISON OF TAXES PAYABLE

	2003*	2004	2005	Increase (Decrease)
OPERATING LEVY				
GENERAL FUND	2,009,598	2,691,060	3,302,893	611,833
PERA RATE INCREASE	22,800	21,500	21,350	(150)
3-2-1PROG 236 FUND	22,350	22,350		(22,350)
3-2-1PROG 237 FUND	24,620	24,620	2 224 242	(24,620)
	2,079,368	2,759,530	3,324,243	564,713
SPECIAL LEVY:				
TIF CLASS 3a & 3b	1,257,249	1,298,120	1,277,690	(20,430)
	1,257,249	1,298,120	1,277,690	(20,430)
DEBT SERVICE:				()
SPECIAL ASSMTS	462,400	28,224		(28,224)
DEBT SERVICE TIF #1PKG RAMP	450,000 42,000	394,676 32,800		(394,676) (32,800)
PACTIV	80,000	32,000		(32,000)
ARMORY	20,000	20,000		(20,000)
	1,054,400	475,700	0	(475,700)
ECON DEV AUTHORITY	133,000	138,000	140,000	2,000
TOTAL PROPERTY TAX LEVY	4,524,017	4,671,350	4,741,933	70,583
LOCAL COVERNMENT AIR.				
LOCAL GOVERNMENT AID: GENERAL FUND	4,310,884	3,758,617	3,572,805	(185,812)
PARKFUND	1,254,355	1,264,827	1.511.265	246,438
LIBRARY	654,319	679,200	699,508	20,308
ECON DEVELOP	170,486	168,303	175,218	6,915
RESERVE RQMT	550,000	550,000		(550,000)
PERMANENT IMP	200,000	200,000	200,000	0
SPECIAL ASSMTS		483,816	938,783	454,967
TIF #1PKG RAMP ARMORY			32,800 20,000	32,800 20,000
MASSTRANSIT		35,281	43.614	8,333
DEBT SERVICE		00,201	391,572	391,572
TOTAL LGA	7,140,044	7,140,044	7,585,565	445,521
M n/DOT TRANSIT AID	260,928			
TOTAL LEVY & LGA	11,924,989	11,811,394	12,327,498	516,104
	(*			

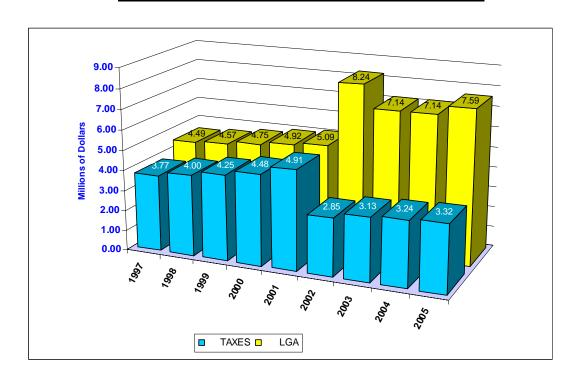
* Actual, following LGA reductions -



(\$1,196,652)



FOR THE YEARS 1997 - 2005



	<u> 1997</u>	<u>1998</u>	<u> 1999</u>	2000	<u>2001</u>	<u>2002</u>	<u>2003</u>	<u>2004</u>	<u>2005</u>
TAXES	3,765,797	4,001,051	4,247,025	4,476,359	4,914,371	2,847,112	3,133,768	3,235,230	3,324,243
LGA	4,493,722	4,569,100	4,745,176	4,916,955	5,087,570	8,241,938	7,140,044	7,140,044	7,585,565
TOTAL	8,259,519	8,570,151	8,992,201	9,393,314	10,001,941	11,089,050	10,273,812	10,375,274	10,909,808
\$	Change	310,632	422,050	401,113	608,627	1,087,109	-815,238	101,462	534,534
9	6 Change	3.76%	4.92%	4.46%	6.48%	10.87%	-7.35%	0.99%	5.15%

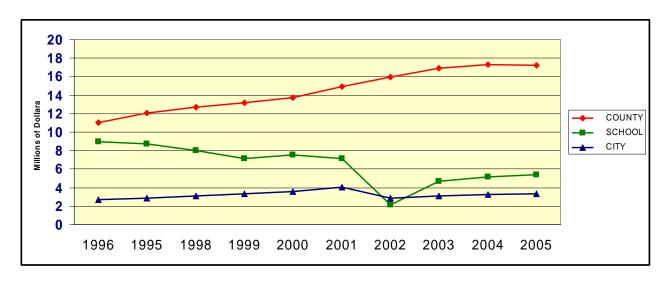
NOTE: For comparative purposes, 2003, 2004 and 2005 taxes exclude the Levy for Class 3a and 3b property and the EDA Tax Levy. In 2005 these amounts are \$1,277,690 and \$140,000 respectively.

A blueprint for Moorhead ...





LOCAL TAX LEVIES FOR YEARS 1996-2005



	<u>1996</u>	<u>1995</u>	<u>1998</u>	<u> 1999</u>	2000	2001	2002	2003	2004	2005
COUNTY	11,050,972	12,063,473	12,714,225	13,172,119	13,763,086	14,916,170	15,917,864	16,900,284	17,285,455	17,230,252
SCHOOL	8,976,760	8,728,439	8,034,561	7,180,282	7,551,750	7,123,057	2,128,407	4,683,034	5,180,514	5,424,413
CITY	2,662,181	2,868,391	3,103,645	3,350,075	3,579,365	4,017,157	2,847,112	3,133,768	3,235,230	3,324,243 *

^{*} Excludes Levy for Class 3A & 3B property and EDA Levy.

Impact on a Typical Moorhead Home

Decrease in Taxes Paid:

A 4% Decrease in Tax Extension Rate: (28.731% to 27.543%)

2004

\$100,000 Home

\$230 in Taxes

2005

\$100,000 Home

\$220 in Taxes

If your home appreciates in value (Average of 8%):

2004

\$100,000 Value

\$230 in Taxes

2005

\$108,000 Value

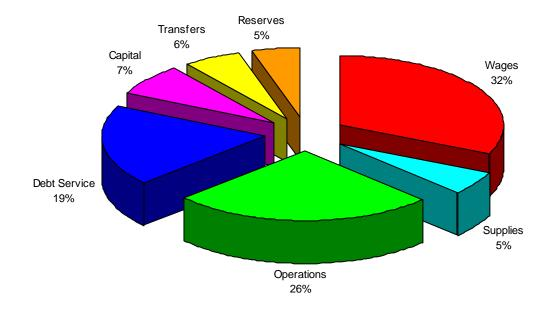
\$239 in Taxes

A blueprint for Moorhead ...





BUDGETED EXPENDITURES

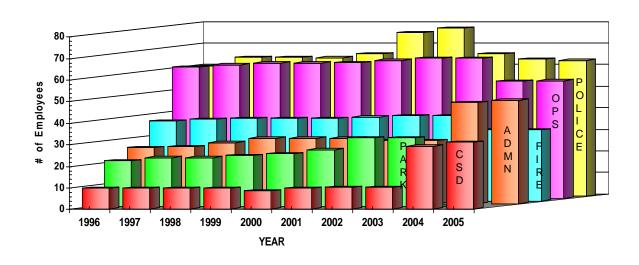


Wages	\$ 14,018,683
Supplies	2,396,953
Operations	11,543,351
Debt Service	8,316,706
Capital	3,216,019
Transfers	2,614,729
Reserves	2,074,553
	\$ 44,180,994





CITY STAFFING LEVELS FOR 1996-2005



■ CSD	■ PARK	■ ADMN	□ FIRE	■ OPS	□ POLICE
-------	--------	--------	--------	-------	----------

FUND	1996	1997	1998	1999	2000	2001	2002	2003	2004	2005
CSD	9.5	9.5	9.5	9.5	8.5	9.5	10	10	39.08	31.08
PARKS	21	22.5	22.5	23.5	24.25	26.25	31.83	31.83	0	0
ADMIN	26	26.5	28.25	30.38	30.38	30.38	29.38	29.38	47	48
FIRE	37	38	38.5	38.5	38.5	39	39.5	39.5	33	33
OPS	61	62	62.75	62.75	63	64	65	65	54.38	54.63
POLICE	60	64.25	64.25	64	65.75	75.75	77.8	65.8	63.315	62.815
	214.5	222.8	225.8	228.63	230.4	244.9	253.5	241.5	226.775	229.525
-										





REQUESTED & FUNDED SUPPLEMENTALS

	Depa	artmental Req	uests	City Mgr Proposal		ıl
			,	Operating /	Capital	
	Operating	Capital	Total	Reserves	Improvement	Total
ADMINISRATION/ELECTED OFFICIALS					· <u> </u>	
Engineering	22,500	48,000	70,500	22,500	48,000	70,500
Storm Water		90,525	90,525	90,525		90,525
	22,500	138,525	161,025	113,025	48,000	161,025
COMMUNITY SERVICES						
Planning		65,000	65,000			-
Ecomomic Development	1,100		1,100	1,100		1,100
Park Admin/Recreation	11,300	108,200	119,500	11,300	13,500	24,800
Mass Transit	8,333	245,733	254,066	8,333	12,400	20,733
Airport	7,000	8,700	15,700	7,000	8,700	15,700
Village Green Golf Course	2,000	4,000	6,000	2,000	4,000	6,000
Meadows Golf Course	6,500	85,000	91,500	-	10,000	10,000
Sports Center	4,000		4,000	2,000		2,000
HHIC	10,000	34,500	44,500	7,000	19,000	26,000
	50,233	551,133	601,366	38,733	67,600	106,333
POLICE						
Police	90,022	254,008	344,030	17,280	92,465	109,745
FIRE						
Fire Protection	60,431	206,100	266,531	22,020	92,700	114,720
OPERATIONS						
General Government Building	34,000	66,000	100,000	15,000	58,000	73,000
Maintenance Shop		1,200	1,200			-
Street & Alley	41,600	25,000	66,600			-
Street Cleaning	3,000		3,000			-
Snow Removal	6,500		6,500			-
Sign Maintenance	4,500		4,500			-
Park Maintenance	21,500	335,300	356,800	11,000	225,000	236,000
Sanitation	9,000	198,500	207,500	190,000		190,000
Village Green Golf Course	27,200	98,100	125,300	12,000	26,400	38,400
Meadows Golf Course	35,800	121,200	157,000	14,250	76,000	90,250
Forestry		136,000	136,000	81,000	30,000	111,000
Pest Control		48,000	48,000	48,000		48,000
	183,100	1,029,300	1,212,400	371,250	415,400	786,650
TOTALS	406,286	2,179,066	2,585,352	562,308	716,165	1,278,473
					· · · · · · · · · · · · · · · · · · ·	

2 - 14



CAPITAL IMPROVEMENT FUNDS

		2005 Bu	idget		
REVENUE					
PSD Transfer	980,000				
Transfer From General Fund	250,000				
Interest	10,000				
<u>-</u>		1,240,000			
PROPOSED PROJECTS					
Industrial Park Land	140,000		Mdws-Greens Cover Replacement	10,000	
Munic Imp Debt Service	176,895		Mdws-Finish Clubhouse Concrete	10,000	
ire Department:		316,895	Mdws-Extend Cart Paths	5,000	
Riding Lawnmower With Snow Blower	17,100		Mdws-Greens Mower Trailer	1,000	
Refrigerator/Furniture - Both Stations	2,500		Pk Mtce-Park Ammenities	100,000	
Commercial Washer/Dryer - Both Stations	7,500		Pk Mtce-Centennial Football Field Irrigat	35,000	
Turn-Out Gear (30 @ \$1,600)	48,000		Pk Mtce-Paint Municipal Pool	26,000	
SCBA (30 @ \$3,500) -10% Grant Match	8,600		Pk Mtce-Reroof Gooseberry Large Shelt	16,000	
Class "A" Uniforms (30 @ \$300)	9,000		Pk Mtce-Pickup/Trailer for Mowing Crew	16,000	
Police Department:		92,700	Pk Mtce-Reshingle NRC's (\$5,000 Each	15,000	
Exhaust Fan-Women's Locker Room	800		Pk Mtce-Median Cutouts For Mowers	12,000	
Cooling System For Sergeant's Office	2,000		Pk Mtce-Paint VG Wading Pool	2,500	
Replace Door At Rear Entrance	2,000		Pk Mtce-Paint Ridgewood Wading Pool	2,500	
Replace Carpet In Records, Center Lts. Of	7.000		Pave Yard Area Around Salt Sand Buildi	8,000	
Paint Records, Copy Room, Center Lts. O	7,000		City Entrance Marker Signs-3	50,000	
Replace Tiles At Back Entrance	700		Christmas Lights	15,000	
2 Office Chairs - Investgative Division	600		Small Us Flags For Light Poles (100)	5,000	
5 - 5 Drawer Letter Size Filing Cabinets	1,865		More Banners To Saturate Areas	10,000	
Dictaphone Upgrade & Digital Voice Recor	15,000		Community Services Department:		415,40
Cards & Locks For Front & Back Door (\$2	20,000		Replace 2000 Ford Paratransit Bus	12,400	
Joint Negotiation Van - RRV Swat Team	5,000		Mdws-Patio Furniture	6,000	
Automatic Vehicle Locator (AVL)	25,000		Mdws-Windshields On Golf Carts	2,000	
Citation Programmable Receiver (Digital Re			Mdws-Jr. Golf Equipment	2,000	
64 Mega Byte Transcorder (Surveillance B			VG-Dumpster Enclosure	2,000	
Video Enhancement Equipment	12,500		VG-Roll Up Gate For Food Beverage	2,000	
Digital Photo Equipment			HHIC-8 Foot Table Replacement	4,000	
New Scanner For Laser Fiche			HHIC-Additional Audio Visual Needs	5,000	
ngineering & Wastewater:		92,465	HHIC-Dumpster Enclosure	2,000	
GPS Equipment For Survey Crew	16,000		HHIC-Replace Outside Light Bollards	5,000	
2005 Digital Imagary Arial Photos & Updat	32,000		HHIC-Front Entrance Signage	3,000	
perations Department:		48,000	Recr-Registration Software Update	5,000	
VG-Asphalt Between Shops - City Staff	10,000	,	Recr-Pop Up Tents (3)	1,500	
VG-Greens Cover Replacement	10,000		Addns-Floating Platform 1st Ave Bridge	2,000	
VG-Plastic Fence For Pro Shop Area	3,500		Portage Around North Dam	5,000	
VG-Generator	1,700		Airport-Tug Door To Access Main Hanga	1,700	
VG-3" Water Pump	1,200		Airport-Ceiling Fans Main Hangar	3,000	
Mdws-Replace VFD For Irrigation Pumps	17,000		Airport-Replace Carpet Arrival/Departure	4,000	
Mdws-Fix Bridge On #7	17,000			,	67,60
Mdws-Utility Vehicle	16,000		Total Proposed Projects	-	1,033,06
	. 0,000		Remaining Unallocated Budget	_	206,94

A blueprint for Moorhead ...





PERMANENT IMPROVEMENT FUNDS

PERMANENT IMPROVEMENT FUND 2005 Budget				
Revenue: Local Govt. Aid	200,000			
Proposed Projects	_			
Remaining Unallocated Budget	200,000			

DEBT SERVICE

2005 BOND PAYMENT SCHEDULE

Fund	Fund Description	Principal	Interest	Total
				
301	Municipal Improvement	\$ 105,000	\$ 70,395	\$ 175,395
302*	MYHA Ice Arena	40,000	36,607	76,607
303**	Pactiv	-	323,674	323,674
304	Municipal Impr - East Highway 10	60,000	47,660	107,660
305	Debt Service Fund	285,000	105,822	390,822
386	Tax Increment - Urban Renewal	155,000	51,000	206,000
390	Tax Increment - Conference Cntr	780,000	106,255	886,255
392	Tax Increment - Brookdale Mall	100,000	175,000	275,000
395	Tax Increment - Regency/Holiday	155,000	502,064	657,064
	Special Assessments	1,675,000	1,219,252	2,894,252
601	Wastewater Treatment	903,486	832,423	1,735,909
613	Golf Course	145,000	227,958	372,958
615*	Sports Center	40,000	17,782	57,782
701	Vehicle Fund	65,000	3,022	68,022
874	Armory	25,000		25,000
	Total 2005 Bond Payments	\$4,533,486	\$3,718,914	\$8,252,400

^{*} Revenue Bonds funded by MYHA and ISD #152

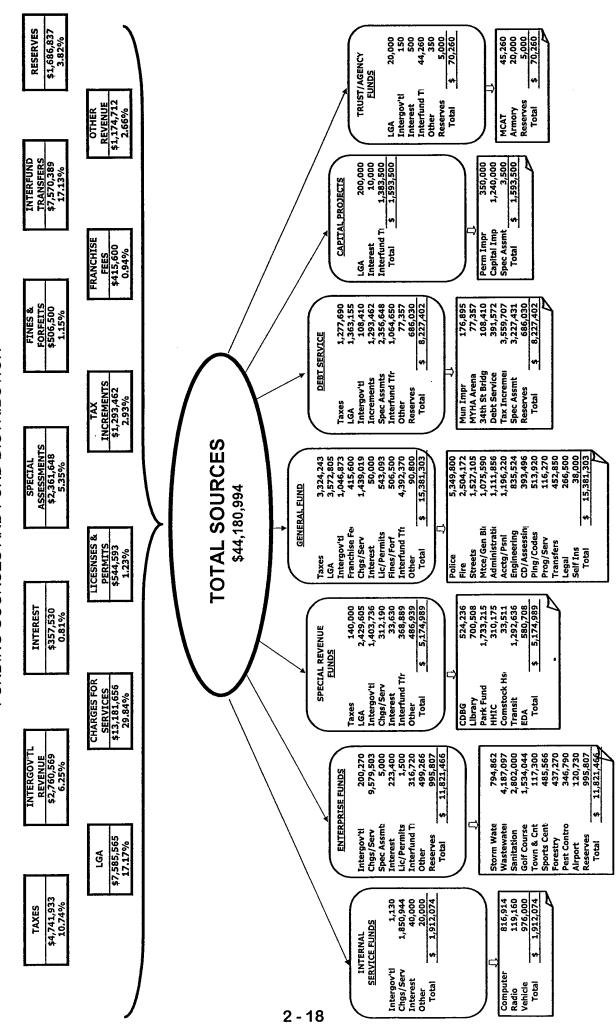
^{**}Debt Service payments will be funded from the prepayment of the Pactiv notes.



CITY OF MOORHEAD 2004 -2005 ADOPTED BUDGET COMPARISON

	2004	2005	INCREASE (DECREASE)
ELECTED OFFICIALS & CITYWIDE ADMINISTRATION	\$ 22,445,540	\$ 20,387,950	\$ (2,057,590)
POLICE DEPARTMENT	5,620,976	5,561,425	(59,551)
FIRE DEPARTMENT	2,373,038	2,596,872	223,834
OPERATIONS DEPARTMENT	8,493,109	9,331,603	838,494
COMMUNITY SERVICES DEPARTMENT	6,541,726	6,303,144	(238,582)
TOTAL	\$ 45,474,389	\$ 44,180,994	\$ (1,293,395)

2005 BUDGETED REVENUE - ALL FUNDS FUNDING SOURCES AND FUND DISTRIBUTION



2005 BUDGETED USES - ALL FUNDS CATEGORY AND FUND DISTRIBUTION

	\$2,074,553 4,70%	TRUST/AGENCY FUNDS 3,000 11les 3,000 25,000 17 45,260 12 17 45,260 12 17 45,260 12 17 17 17 17 17 17 17 17 17 17 17 17 17
	INTERFUND TRANSFERS \$2,614,729 5.92%	TAL PROJECTS 1,266,605 1,66,805 1,569,500 \$ 1,593,500 To 200,000 The 1,240,000 The 1,240,000 The 1,593,500 To Armic To Armic To
NO.	OTHER \$11,543,351 26.13%	EBT SERVICE 57,268 6,047,644 1,005,365 5,047,644 1,005,365 5,047,644 1,005,365 Tranh Rese
CATEGORY AND FUND DISTRIBUTION	CAPITAL OUTLAY \$3,216,019 7.28%	L USES 80,994 80,994 1,296,657 4,078,997 1,296,657 4,078,997 1,800 4,22,850 45,111,856 1,111,856 1,111,856 1,111,856 1,111,856 1,111,856 1,111,856 1,111,856 1,111,856 1,116,270 813,200 186,200 813,200 186,200 813,200 116,270 82,2850 266,500 81,005 18,000 81,005 18,000 18,000 18,000 18,000 18,000 18,000
CATEGORY AND	DEBT SERVICE \$8,316,706 18.82%	CIAL REVENUE FUNDS 1,464,643 2,736,333 2,7136,333 2,7136,033 171,000 257,599 222,750 \$ 5,174,989 1,733,215 290,175 3,511 1,733,215 3,511 1,733,215 37,938 37
	\$2,396,953 5.43%	PRISE FUNDS 3,225,016 3,225,016 718,263 4,372,768 2,171,274 601,725 721,620 5,11,821,466 4,742,424 4,742,424 4,742,424 1,534,044 1,534,0
	WAGES & BENEFITS \$14,018,683 31,73%	TOTALERIAL SUPPLIES LINTERNAL SUPPLIES Wages SERVICE FUNDS Wages Supplies 42,700 Other 22,360 Other 22,360 Other 22,360 Other 22,360 Other 24,700 Other Capital Total Storm Wate Ages Total Storm Wate Ages Total Storm Wate Total Storm Wate Sanitation Gomputer Radio 119,160 Vehicle 943,122 Reserves Total Storm Wate Total Storm Wate Ages Total Ages Total

Account Number and Description	2004 BUDGET	2005 BUDGET
100 - GENERAL FUND	14,704,401.00	15,343,303.00
202 - COMMUNITY DEV BLOCK GRANT FUND	525,000.00	524,236.00
211 - LIBRARY FUND	679,200.00	700,508.00
225 - PARK FUND	1,496,508.00	1,733,215.00
226 - HERITAGE HJEMKOMST CENTER FUND	288,300.00	310,175.00
227 - COMSTOCK HOUSE	0.00	33,511.00
230 - MASS TRANSIT FUND	1,365,733.00	1,292,636.00
231 - ECONOMIC DEVELOPMENT FUND	434,293.00	440,708.00
236 - 1995 3-2-1 HOUSING PROGRAM FUN	22,350.00	0.00
237 - 1996 3-2-1 HOUSING PROGRAM FUN	24,620.00	0.00
238 - 1997 3-2-1 HOUSING PROGRAM FUN	0.00	0.00
239 - E D A TAX LEVY FUND	138,000.00	140,000.00
240 - COMMUNITY MARKETING FUND	0.00	0.00
250 - ECHO-GREATER MN HOUSING FUND	0.00	0.00
251 - ECHO - 3-2-1 FUND	0.00	0.00
252 - MHFA CRV PROGRAM FUND	0.00	0.00
301 - MUNICIPAL IMPROVEMENT FUND	174,145.00	176,895.00
302 - MYHA ICE ARENA FUND	74,038.00	77,357.00
303 - PACTIV FUND	326,373.00	326,374.00
304 - 34TH STREET BRIDGE FUND	106,227.00	108,410.00
305 - G.O. DEBT SERVICE FUND	394,676.00	391,572.00
377 - TAX INCREMENT-EVENTIDE	0.00	0.00
383 - TAX INCREMENT-PARK SCHOOL	12,060.00	0.00
384 - TAX INCREMENT-BLOCK 17	13,096.00	9,433.00
385 - TAX INCREMENT-OLD ARMORY SITE	32,477.00	32,815.00
386 - TAX INCREMENT-URBAN RENEWAL	1,460,316.00	1,301,452.00
390 - TIF URBAN RENEW-CONFERENCE CTR	869,911.00	887,755.00
392 - TAX INCREMENT-BROOKDALE MALL	271,220.00	275,000.00
394 - TAX INCREMENT-AFFORDABLE TOWNH	25,344.00	32,000.00
395 - TAX INCREMENT-REGENCY/HOLIDAY	728,845.00	1,005,417.00
397 - TAX INCREMENT-MAPLE CT TOWNHOM	0.00	15,835.00
400 - JOINT PUBLIC WORKS FACILITY	0.00	0.00
401 - PERMANENT IMPROVEMENT FUND	200,000.00	350,000.00
415 - CAPITAL IMPROVEMENT FUND	1,205,000.00	1,240,000.00
501 - SPECIAL ASSESSMENT DEBT SERVIC	8,000.00	3,500.00
502 - PERMANENT IMPROVEMENT REVOLVIN	3,699,617.00	0.00
517 - SPEC ASSM'T BOND 1977C	0.00	0.00
518 - SPEC ASSM'T BOND 1979A	0.00	0.00
519 - SPEC ASSM'T BOND 1979B	5,800.00	0.00
520 - SPEC ASSM'T BOND 1980A	14,500.00	0.00
522 - SPEC ASSM'T BOND 1983D	33,617.00	33,617.00

Account Number and Description	2004 BUDGET	2005 BUDGET
523 - SPEC ASSM'T BOND 1983E	83,993.00	83,993.00
524 - SPEC ASSM'T BOND 1985A	0.00	0.00
525 - SPEC ASSM'T - PUBLIC SERVICE	0.00	0.00
529 - SPEC ASSM'T BOND 1991D	124,410.00	0.00
530 - SPEC ASSMT BOND 1993A	225,340.00	161,212.00
531 - SPEC ASSM'T BOND 1994B	85,220.00	81,334.00
532 - SPEC ASSM'T BOND 1995A	188,926.00	181,966.00
533 - SPEC ASSM'T BOND 1996C	29,625.00	28,624.00
534 - SPEC ASSM'T BOND 1997B	232,710.00	225,430.00
535 - SPEC ASSM'T BOND 1998C	153,912.00	149,037.00
536 - SPEC ASSM'T BOND 1999A	225,665.00	214,027.00
537 - SPEC ASSM'T BOND 2000A	168,605.00	163,977.00
538 - SPEC ASSM'T BOND 2001E	416,975.00	278,750.00
539 - SPEC ASSM'T BOND 2002B	432,045.00	505,754.00
540 - SPEC ASSM'T BOND 2003B	412,625.00	820,466.00
541 - SPEC ASSM'T BOND 2003C	0.00	258,900.00
542 - SPEC ASSM'T BOND 2004A	0.00	400,000.00
550 - MCCARA FUND	0.00	0.00
600 - STORM WATER FUND	793,231.00	885,387.00
601 - WASTEWATER TREATMENT FUND	4,529,404.00	4,742,424.00
603 - SANITATION FUND	2,644,824.00	2,977,800.00
612 - MUNICIPAL AIRPORT FUND	139,160.00	120,730.00
613 - GOLF COURSE FUND	1,584,244.00	1,534,044.00
614 - TOWN & COUNTRY GOLF COURSE	0.00	117,300.00
615 - SPORT CENTER FUND	873,496.00	485,566.00
651 - FORESTRY FUND	423,270.00	563,425.00
652 - MOSQUITO & WEED CONTROL FUND	331,563.00	394,790.00
701 - VEHICLES & EQUIPMENT FUND	916,984.00	976,000.00
703 - RADIO & COMMUNICATIONS FUND	118,780.00	119,160.00
705 - INFORMATION TECHNOLOGY FUND	834,320.00	816,914.00
710 - SELF INSURANCE FUND	38,000.00	38,000.00
874 - ARMORY FUND	25,000.00	25,000.00
875 - COMMUNITY ACCESS TELEVISION	108,395.00	45,260.00
Total Revenue	45,474,389.00	44,180,994.00
100 - GENERAL FUND	14,704,401.00	15,343,303.00
202 - COMMUNITY DEV BLOCK GRANT FUND	525,000.00	524,236.00
211 - LIBRARY FUND	679,200.00	700,508.00
225 - PARK FUND	1,496,508.00	1,733,215.00
226 - HERITAGE HJEMKOMST CENTER FUND	288,300.00	310,175.00
227 - COMSTOCK HOUSE	0.00	33,511.00
230 - MASS TRANSIT FUND	1,365,733.00	1,292,636.00

Account Number and Description	*2004 BUDGET.	· 2005 BUDGET
231 - ECONOMIC DEVELOPMENT FUND	434,293.00	440,708.00
236 - 1995 3-2-1 HOUSING PROGRAM FUN	22,350.00	0.00
237 - 1996 3-2-1 HOUSING PROGRAM FUN	24,620.00	0.00
239 - E D A TAX LEVY FUND	138,000.00	140,000.00
240 - COMMUNITY MARKETING FUND	0.00	0.00
250 - ECHO-GREATER MN HOUSING FUND	0.00	0.00
251 - ECHO - 3-2-1 FUND	0.00	0.00
301 - MUNICIPAL IMPROVEMENT FUND	174,145.00	176,895.00
302 - MYHA ICE ARENA FUND	74,038.00	77,357.00
303 - PACTIV FUND	326,373.00	326,374.00
304 - 34TH STREET BRIDGE FUND	106,227.00	108,410.00
305 - G.O. DEBT SERVICE FUND	394,676.00	391,572.00
377 - TAX INCREMENT-EVENTIDE	0.00	0.00
383 - TAX INCREMENT-PARK SCHOOL	12,060.00	0.00
384 - TAX INCREMENT-BLOCK 17	13,096.00	9,433.00
385 - TAX INCREMENT-OLD ARMORY SITE	32,477.00	32,815.00
386 - TAX INCREMENT-URBAN RENEWAL	1,460,316.00	1,301,452.00
390 - TIF URBAN RENEW-CONFERENCE CTR	869,911.00	887,755.00
392 - TAX INCREMENT-BROOKDALE MALL	271,220.00	275,000.00
394 - TAX INCREMENT-AFFORDABLE TOWNH	25,344.00	32,000.00
395 - TAX INCREMENT-REGENCY/HOLIDAY	728,845.00	1,005,417.00
397 - TAX INCREMENT-MAPLE CT TOWNHOM	0.00	15,835.00
400 - JOINT PUBLIC WORKS FACILITY	0.00	0.00
401 - PERMANENT IMPROVEMENT FUND	200,000.00	350,000.00
415 - CAPITAL IMPROVEMENT FUND	1,205,000.00	1,240,000.00
501 - SPECIAL ASSESSMENT DEBT SERVIC	8,000.00	3,500.00
502 - PERMANENT IMPROVEMENT REVOLVIN	3,699,617.00	0.00
517 - SPEC ASSM'T BOND 1977C	. 0.00	0.00
518 - SPEC ASSM'T BOND 1979A	0.00	0.00
519 - SPEC ASSM'T BOND 1979B	5,800.00	0.00
520 - SPEC ASSM'T BOND 1980A	14,500.00	0.00
522 - SPEC ASSM'T BOND 1983D	33,617.00	33,617.00
523 - SPEC ASSM'T BOND 1983E	83,993.00	83,993.00
529 - SPEC ASSM'T BOND 1991D	124,410.00	0.00
530 - SPEC ASSM'T BOND 1993A	225,340.00	161,212.00
531 - SPEC ASSM'T BOND 1994B	85,220.00	81,334.00
532 - SPEC ASSM'T BOND 1995A	188,926.00	181,966.00
533 - SPEC ASSM'T BOND 1996C	29,625.00	28,624.00
534 - SPEC ASSM'T BOND 1997B	232,710.00	225,430.00
535 - SPEC ASSM'T BOND 1998C	153,912.00	149,037.00
536 - SPEC ASSM'T BOND 1999A	225,665.00	214,027.00

Account Number and Description (2012)	2004 BUDGET	2005 BUDGET
537 - SPEC ASSM'T BOND 2000A	168,605.00	163,977.00
538 - SPEC ASSM'T BOND 2001E	416,975.00	278,750.00
539 - SPEC ASSM'T BOND 2002B	432,045.00	505,754.00
540 - SPEC ASSM'T BOND 2003B	412,625.00	820,466.00
541 - SPEC ASSM'T BOND 2003C	0.00	258,900.00
542 - SPEC ASSM'T BOND 2004A	0.00	400,000.00
550 - MCCARA FUND	0.00	0.00
600 - STORM WATER FUND	793,231.00	885,387.00
601 - WASTEWATER TREATMENT FUND	4,529,404.00	4,742,424.00
603 - SANITATION FUND	2,644,824.00	2,977,800.00
612 - MUNICIPAL AIRPORT FUND	139,160.00	120,730.00
613 - GOLF COURSE FUND	1,584,244.00	1,534,044.00
614 - TOWN & COUNTRY GOLF COURSE	0.00	117,300.00
615 - SPORT CENTER FUND	873,496.00	485,566.00
651 - FORESTRY FUND	423,270.00	563,425.00
652 - MOSQUITO & WEED CONTROL FUND	331,563.00	394,790.00
701 - VEHICLES & EQUIPMENT FUND	916,984.00	976,000.00
703 - RADIO & COMMUNICATIONS FUND	118,780.00	119,160.00
705 - INFORMATION TECHNOLOGY FUND	834,320.00	816,914.00
710 - SELF INSURANCE FUND	38,000.00	38,000.00
874 - ARMORY FUND	25,000.00	25,000.00
875 - COMMUNITY ACCESS TELEVISION	108,395.00	45,260.00
Total Expenditure	45,474,389.00	44,180,994.00
Grand Total Revenues	45,474,389.00	44,180,994.00
Grand Total Expenditures	45,474,389.00	44,180,994.00
Grand Excess Revenue over (under)	0.00	00.022

CITY OF MOORHEAD 2005 BUDGET

EXECUTIVE SUMMARY CONSOLIDATED TOTALS

REVEN	<u>iues</u>	2004 BUDGET	2005 BUDGET	INCREASE (DECREASE)	PERCENT OF CHG
AD VA	LOREM TAXES				
100	GENERAL FUND	 2,712,560	3,324,243	611,683	22.6%
236	1995 3-2-1 HOUSING PROGRAM FUND	22,350		(22,350)	-100.0%
237	1996 3-2-1 HOUSING PROGRAM FUND	24,620	-	(24,620)	-100.0%
239	E D A TAX LEVY FUND	138,000	140,000	2,000	1.4%
305	G.O. DEBT SERVICE FUND	394,676	-	(394,676)	-100.0%
386	TAX INCREMENT-URBAN RENEWAL	32,800	_	(32,800)	-100.0%
530	SPEC ASSM'T BOND 1993A	28,224	-	(28,224)	- 100.0%
874	ARMORY FUND	20,000	-	(20,000)	-100.0%
		3,373,230	3,464,243	91,013	2.7%
DISPA	RITY CREDIT	_			
384	TAX INCREMENT-BLOCK 17	-	6,790	6,790	100.0%
386	TAX INCREMENT-URBAN RENEWAL	-	344,358	344,358	100.0%
392	TAX INCREMENT-BROOKDALE MALL	-	138,976	138,976	100.0%
395	TAX INCREMENT-REGENCY/HOLIDAY	-	404,200	404,200	100.0%
	0.01		894,324	894,324	100.0%
TIF - 3a	TAX INCREMENT-PARK SCHOOL	- 0.270		(9.270)	-100.0%
		8,270 6,166	2 200	(8,270) (3,778)	-61.3%
384 385	TAX INCREMENT-BLOCK 17 TAX INCREMENT-OLD ARMORY SITE	12,179	2,388 15,723	3,544	29.1%
386	TAX INCREMENT-OLD ARMORT SITE TAX INCREMENT-URBAN RENEWAL	754,716	578,652	(176,064)	-23.3%
392	TAX INCREMENT-ORBAN RENEWAL TAX INCREMENT-BROOKDALE MALL	121,848	118,110	(3,738)	-23.3%
395	TAX INCREMENT-BROOKDALE MALE TAX INCREMENT-REGENCY/HOLIDAY	394,941	562,817	167,876	42.5%
383	TAX INCREMENT-REGENCI/HOLIDAT	1,298,120	1,277,690	(20,430)	-1.6%
TAX IN	CREMENTS	1,290,120	1,277,000	(20,400)	-1.070
383	TAX INCREMENT-PARK SCHOOL	- 3,790	_	(3,790)	-100.0%
384	TAX INCREMENT-BLOCK 17	6,930	255	(6,675)	-96.3%
385	TAX INCREMENT-OLD ARMORY SITE	20,298	17,092	(3,206)	-15.8%
386	TAX INCREMENT-URBAN RENEWAL	604,800	277,642	(327,158)	-54.1%
392	TAX INCREMENT-BROOKDALE MALL	149,372	17,914	(131,458)	-88.0%
394	TAX INCREMENT-AFFORDABLE TOWNH	25,344	32,000	6,656	26.3%
395	TAX INCREMENT-REGENCY/HOLIDAY	333,904	38,400	(295,504)	-88.5%
397	TAX INCREMENT-MAPLE CT TOWNHOM	-	15,835	15,835	100.0%
		1,144,438	399,138	(745,300)	-65.1%
FRANC	CHISE FEES				
100	GENERAL FUND	415,605	415,600	(5)	0.0%
		415,605	415,600	(5)	0.0%
	SES & PERMITS		E40.000	E7 04E	44.00/
	GENERAL FUND	485,178	543,093	57,915	11.9%
652	MOSQUITO & WEED CONTROL FUND	1,500	1,500	57,915	0.0%
INTED	GOVERNMENTAL REVENUE	486,678	544,593	57,915	11.9%
	GENERAL FUND	_ 1,085,402	1,046,873	(38,529)	-3.5%
202		351,000	339,000	(12,000)	-3.4%
225		3,160	3,160	(12,000)	0.0%
227		-	17,344	17,344	100.0%
230	MASS TRANSIT FUND	967,936	1,043,492	75,556	7.8%
231	ECONOMIC DEVELOPMENT FUND	740	740	-	0.0%
304	34TH STREET BRIDGE FUND	106,227	108,410	2,183	2.1%
	PERMANENT IMPROVEMENT REVOLVING	1,703,617	-	(1,703,617)	-100.0%
	STORM WATER FUND	35,000	35,000	-	0.0%
601		3,870	3,870	-	0.0%
001	TO CLETT THE THE THE TOTAL	3,010	0,070		0.070

REVEN	<u>IUES</u>	2004 BUDGET	2005 BUDGET	INCREASE (DECREASE)	PERCENT OF CHG
603	SANITATION FUND	133,506	133,500	(6)	0.0%
612	MUNICIPAL AIRPORT FUND	50,200	25,000	(25,200)	-50.2%
613	GOLF COURSE FUND	1,420	1,420	-	0.0%
615	SPORT CENTER FUND	520	520	-	0.0%
651	FORESTRY FUND	270	270	-	0.0%
652	MOSQUITO & WEED CONTROL FUND	690	690	-	0.0%
705	INFORMATION TECHNOLOGY FUND	1,130	1,130	_	0.0%
875	COMMUNITY ACCESS TELEVISION	150	, 150	-	0.0%
		4,444,838	2,760,569	(1,684,269)	-37.9%
	GOVERNMENT AID	0.750.047	0.570.005	(405.040)	4.00/
100	GENERAL FUND	3,758,617	3,572,805	(185,812)	-4.9% 3.0%
211	LIBRARY FUND	679,200	699,508	20,308	3.0% 19.5%
225	PARK FUND	1,264,827	1,511,265	246,438	23.6%
230	MASS TRANSIT FUND	35,281	43,614 175,218	8,333 6,915	23.0% 4.1%
231	ECONOMIC DEVELOPMENT FUND	168,303	391,572	391,572	100.0%
305	G.O. DEBT SERVICE FUND TAX INCREMENT-URBAN RENEWAL	-	32,800	32,800	100.0%
		200,000	200,000	32,000	0.0%
401	PERMANENT IMPROVEMENT FUND SPEC ASSM'T BOND 1993A	200,000 151,776	117,212	(34,564)	-22.8%
530 531	SPEC ASSMIT BOND 1993A SPEC ASSMIT BOND 1994B	54,000	53,334	(54,504)	-1.2%
532	SPEC ASSM'T BOND 1994B SPEC ASSM'T BOND 1995A	53,000	49,966	(3,034)	-5.7%
534	SPEC ASSM'T BOND 1993A SPEC ASSM'T BOND 1997B	39,700	25,430	(14,270)	-35.9%
535	SPEC ASSM'T BOND 1998C	96,040	69,037	(27,003)	-28.1%
536	SPEC ASSM'T BOND 1999A	12,700	-	(12,700)	-100.0%
537	SPEC ASSM'T BOND 2000A	13,300	_	(13,300)	-100.0%
538	SPEC ASSM'T BOND 2001E	27,600	20,750	(6,850)	-24.8%
539	SPEC ASSM'T BOND 2002B	35,700	105,754	70,054	196.2%
540	SPEC ASSM'T BOND 2003B	-	97,300	97,300	100.0%
542	SPEC ASSMT BOND 2004A	_	400,000	400,000	100.0%
613		179,300	-	(179,300)	-100.0%
615	SPORT CENTER FUND	370,700	-	(370,700)	- 100.0%
	ARMORY FUND	-	20,000	20,000	100.0%
		7,140,044	7,585,565	445,521	6.2%
OTHER	The state of the s				
100	GENERAL FUND	1,350,209	1,369,279	19,070	1.4%
202	COMMUNITY DEV BLOCK GRANT FUND	19,266	12,000	(7,266)	-37.7%
DD001	DAM FFFE	1,369,475	1,381,279	11,804	0.9%
	PARK FUND	— 113,771	111,210	(2,561)	-2.3%
227	COMSTOCK HOUSE	-	1,500	1,500	100.0%
230	MASS TRANSIT FUND	161,100	149,300	(11,800)	-7.3%
613		6,000	6,000	-	0.0%
	TOWN & COUNTRY GOLF COURSE	•	2,500	2,500	100.0%
	SPORT CENTER FUND	62,100	63,100	1,000	1.6%
0.0		342,971	333,610	(9,361)	-2.7%
	& FORFEITS	_			
100	GENERAL FUND	485,000	506,500	21,500	4.4%
OTHER	R REVENUE	485,000	506,500	21,500	4.4%
100		— 102,240	100,740	(1,500)	-1.5%
225		44,750	50,250	5,500	12.3%
226		24,750	13,000	(11,750)	-47.5%
227			14,667	14,667	100.0%
230		14,000	22,600	8,600	61.4%
601	WASTEWATER TREATMENT FUND	9,370	,555	(9,370)	-100.0%
603		84,000	46,500	(37,500)	- 44.6%
613		46,100	78,500	32,400	70.3%
010	332, 333,021,0115	10,100	. 0,000	02,100	. 5.5 / 0

REVEN	<u>IUES</u>	2004 BUDGET	2005 BUDGET	INCREASE (DECREASE)	PERCENT OF CHG
614	TOWN & COUNTRY GOLF COURSE	-	4,200	4,200	100.0%
615	SPORT CENTER FUND	22,600	23,350	750	3.3%
701	VEHICLES & EQUIPMENT FUND	20,000	20,000	-	0.0%
710	SELF INSURANCE FUND	38,000	38,000	-	0.0%
	COMMUNITY ACCESS TELEVISION	350	350	-	0.0%
		406,160	412,157	5,997	1.5%
SPECIA	AL ASSESSMENT COLLECTIONS				
386	TAX INCREMENT-URBAN RENEWAL	68,000	68,000	-	0.0%
501	SPECIAL ASSESSMENT DEBT SERVICE	4,500	-	(4,500)	-100.0%
519	SPEC ASSM'T BOND 1979B	5,800	-	(5,800)	-100.0%
520	SPEC ASSM'T BOND 1980A	14,500	-	(14,500)	-100.0%
	SPEC ASSM'T BOND 1983D	7,600	6,700	(900)	-11.8%
523	SPEC ASSM'T BOND 1983E	10,000	4,000	(6,000)	-60.0%
529	SPEC ASSM'T BOND 1991D	42,500	-	(42,500)	-100.0%
530	SPEC ASSM'T BOND 1993A	45,340	44,000	(1,340)	-3.0%
531	SPEC ASSM'T BOND 1994B	31,220	28,000	(3,220)	-10.3%
532	SPEC ASSM'T BOND 1995A	135,926	132,000	(3,926)	-2.9%
533	SPEC ASSM'T BOND 1996C	29,625	28,624	(1,001)	-3.4%
534	SPEC ASSM'T BOND 1997B	193,010	200,000	6,990	3.6%
535	SPEC ASSM'T BOND 1998C	57,872	80,000	22,128	38.2%
536	SPEC ASSM'T BOND 1999A	212,965	214,027	1,062	0.5%
537	SPEC ASSM'T BOND 2000A	155,305	163,977	8,672	5.6%
538	SPEC ASSM'T BOND 2001E	267,000	258,000	(9,000)	-3.4%
539	SPEC ASSM'T BOND 2002B	396,345	400,000	3,655	0.9%
540	SPEC ASSM'T BOND 2003B	-	470,420	470,420	100.0%
541	SPEC ASSM'T BOND 2003C	-	258,900	258,900	100.0%
652		2,500	5,000	2,500	100.0%
		1,680,008	2,361,648	681,640	40.6%
INTER	EST EARNINGS				
100	GENERAL FUND	130,000	50,000	(80,000)	-61.5%
202	COMMUNITY DEV BLOCK GRANT FUND	-	130	130	100.0%
211	LIBRARY FUND	-	1,000	1,000	100.0%
225	PARK FUND	23,000	20,000	(3,000)	-13.0%
226	HERITAGE HJEMKOMST CENTER FUND	3,070	500	(2,570)	-83.7%
230	MASS TRANSIT FUND	8,000	-	(8,000)	-100.0%
231	ECONOMIC DEVELOPMENT FUND	20,000	12,000	(8,000)	-40.0%
303	PACTIV FUND	100,000	-	(100,000)	-100.0%
415	CAPITAL IMPROVEMENT FUND	20,000	10,000	(10,000)	-50.0%
600	STORM WATER FUND	25,000	10,000	(15,000)	-60.0%
601	WASTEWATER TREATMENT FUND	100,000	100,000	-	0.0%
603	SANITATION FUND	63,260	25,000	(38,260)	-60.5%
613	GOLF COURSE FUND	80,000	80,000	-	0.0%
615	SPORT CENTER FUND	15,000	5,000	(10,000)	-66.7%
651	FORESTRY FUND	5,000	3,000	(2,000)	-40.0%
652	MOSQUITO & WEED CONTROL FUND	1,200	400	(800)	-66.7%
701	VEHICLES & EQUIPMENT FUND	50,000	25,000	(25,000)	-50.0%
703	RADIO & COMMUNICATIONS FUND	5,000	-	(5,000)	-100.0%
705	INFORMATION TECHNOLOGY FUND	15,000	15,000	-	0.0%
875		500	500	-	0.0%
		664,030	357,530	(306,500)	-46.2%
	AL INCOME				6 = 6.
	GENERAL FUND	22,350	21,800	(550)	-2.5%
	PARK FUND	41,800	32,800	(9,000)	-21.5%
	HERITAGE HJEMKOMST CENTER FUND	122,686	130,186	7,500	6.1%
231		55,250	62,750	7,500	13.6%
	SANITATION FUND	10,000	11,000	1,000	10.0%
612	MUNICIPAL AIRPORT FUND	43,310	41,380	(1,930)	-4.5%

REVEN	<u>IUES</u>	2004 BUDGET	2005 BUDGET	INCREASE (DECREASE)	PERCENT OF CHG
613	GOLF COURSE FUND	500	500	-	0.0%
614	TOWN & COUNTRY GOLF COURSE	-	10,800	10,800	100.0%
615	SPORT CENTER FUND	295,827	301,086	5,259	1.8%
		591,723	612,302	20,579	3.5%
	REPAYMENTS COMMUNITY DEV BLOCK GRANT FUND	 154,734	173,106	18,372	11.9%
225	PARK FUND	5,200	4,530	(670)	-12.9%
302		74,038	77,357	3,319	4.5%
002	WHITE COLORES	233,972	254,993	21,021	9.0%
	GES FOR SERVICES				40 -04
230	MASS TRANSIT FUND	19,216	21,230	2,014	10.5%
600	STORM WATER FUND	721,231	749,862	28,631	4.0%
601	WASTEWATER TREATMENT FUND	3,896,702	4,083,227	186,525	4.8%
603 612	SANITATION FUND MUNICIPAL AIRPORT FUND	2,354,058	2,586,000	231,942	9.9%
613	GOLF COURSE FUND	12,000 1,083,214	5,000 1,191,764	(7,000) 108,550	-58.3% 10.0%
	TOWN & COUNTRY GOLF COURSE	1,003,214	99,800	99,800	10.0%
615	SPORT CENTER FUND	1,000	1,000	99,000	0.0%
651	FORESTRY FUND	418,000	434,000	16,000	3.8%
652	MOSQUITO & WEED CONTROL FUND	325,673	339,200	13,527	4.2%
701	VEHICLES & EQUIPMENT FUND	846,984	931,000	84,016	9.9%
703	RADIO & COMMUNICATIONS FUND	113,780	119,160	5,380	4.7%
705	INFORMATION TECHNOLOGY FUND	818,190	800,784	(17,406)	-2.1%
		10,610,048	11,362,027	751,979	7.1%
	FUND TRANSFERS			/	
100	GENERAL FUND	4,157,240	4,392,370	235,130	5.7%
226	HERITAGE HJEMKOMST CENTER FUND	137,794	166,489	28,695	20.8%
230	MASS TRANSIT FUND	160,200	12,400	(147,800)	-92.3%
231 301	ECONOMIC DEVELOPMENT FUND MUNICIPAL IMPROVEMENT FUND	190,000	190,000	2,750	0.0% 1.6%
390	TIF URBAN RENEW-CONFERENCE CTR	174,145 869,911	176,895 887,755	2,730 17,844	2.1%
	PERMANENT IMPROVEMENT FUND	-	150,000	150,000	100.0%
415	CAPITAL IMPROVEMENT FUND	1,185,000	1,230,000	45,000	3.8%
501	SPECIAL ASSESSMENT DEBT SERVICE	3,500	3,500	-	0.0%
600	STORM WATER FUND	12,000	-	(12,000)	-100.0%
612	MUNICIPAL AIRPORT FUND	33,650	49,350	15,700	46.7%
613	GOLF COURSE FUND	187,710	175,860	(11,850)	-6.3%
615	SPORT CENTER FUND	105,749	91,510	(14,239)	-13.5%
875	COMMUNITY ACCESS TELEVISION	107,395	44,260	(63,135)	-58.8%
		7,324,294	7,570,389	246,095	3.4%
	RESERVES PACTIV FUND	 226,373	326,374	100,001	44.2%
	PERMANENT IMPROVEMENT REVOLVING	1,996,000	320,374	(1,996,000)	-100.0%
	SPEC ASSM'T BOND 1983D	26,017	- 26,917	(1,990,000)	3.5%
	SPEC ASSM'T BOND 1983E	73,993	79,993	6,000	8.1%
	SPEC ASSM'T BOND 1991D	81,910	-	(81,910)	-100.0%
538	SPEC ASSM'T BOND 2001E	122,375	_	(122,375)	-100.0%
540	SPEC ASSM'T BOND 2003B	412,625	252,746	(159,879)	-38.7%
600	STORM WATER FUND	-	90,525	90,525	100.0%
601	WASTEWATER TREATMENT FUND	519,462	555,327	35,865	6.9%
603	SANITATION FUND		175,800	175,800	100.0%
651	FORESTRY FUND	-	126,155	126,155	100.0%
652	MOSQUITO & WEED CONTROL FUND	-	48,000	48,000	100.0%
	ARMORY FUND	5,000	5,000	-	0.0%
		3,463,755	1,686,837	(1,776,918)	-51.3%
	TOTAL REVENUE	45,474,389	44,180,994	(1,293,395)	-2.8%

CITY OF MOORHEAD 2005 BUDGET EXECUTIVE SUMMARY CONSOLIDATED TOTALS

EXPEN	<u>IDITURES</u>	2004 BUDGET	2005 BUDGET	INCREASE (DECREASE)	PERCENT OF CHG
FULL-1	TIME EMPLOYEES-REGULAR				
100	GENERAL FUND	— 6,861,673	6,852,320	(9,353)	-0.1%
202	COMMUNITY DEV BLOCK GRANT FUND	156,162	138,814	(17,348)	-11.1%
211	LIBRARY FUND	28,974	29,078	104	0.4%
225	PARK FUND	426,430	445,226	18,796	4.4%
226	HERITAGE HJEMKOMST CENTER FUND	75,720	75,229	(491)	-0.6%
230	MASS TRANSIT FUND	85,470	94,860	9,390	11.0%
231	ECONOMIC DEVELOPMENT FUND	134,885	130,400	(4,485)	-3.3%
600	STORM WATER FUND	125,444	122,746	(2,698)	-2.2%
601	WASTEWATER TREATMENT FUND	619,744	640,713	20,969	3.4%
603	SANITATION FUND	717,419	711,930	(5,489)	-0.8%
613	GOLF COURSE FUND	275,754	278,082	2,328	0.8%
615	SPORT CENTER FUND	110,610	103,856	(6,754)	-6.1%
651	FORESTRY FUND	148,864	136,758	(12,106)	-8.1%
	MOSQUITO & WEED CONTROL FUND	56,300	56,061	(239)	-0.4%
705	INFORMATION TECHNOLOGY FUND	219,400	236,068	16,668	7.6%
		10,042,849	10,052,141	9,292	0.1%
FULL-1	TIME EMPLOYEES-OVERTIME				
100	GENERAL FUND	314,487	298,788	(15,699)	-5.0%
211	LIBRARY FUND	250	250	-	0.0%
225	PARK FUND	4,000	4,000	-	0.0%
226	HERITAGE HJEMKOMST CENTER FUND	2,500	2,000	(500)	-20.0%
231	ECONOMIC DEVELOPMENT FUND	500	600	100	20.0%
600	STORM WATER FUND	5,000	5,000	-	0.0%
601	WASTEWATER TREATMENT FUND	26,400	20,000	(6,400)	-24.2%
603	SANITATION FUND	45,000	50,795	5,795	12.9%
613	GOLF COURSE FUND	9,600	9,600	-	0.0%
651	FORESTRY FUND	4,000	4,000	-	0.0%
652	MOSQUITO & WEED CONTROL FUND	4,800	4,800	-	0.0%
705	INFORMATION TECHNOLOGY FUND	10,000	10,000	-	0.0%
		426,537	409,833	(16,704)	-3.9%
	TIME EMPLOYEES-REGULAR			(700)	0.50/
	GENERAL FUND	29,453	28,725	(728)	-2.5%
225	PARK FUND	3,000	3,090	90	3.0%
TEMP	DARY FURLOYED RECULAR	32,453	31,815	(638)	-2.0%
	GENERAL FUND	 102,695	100,585	(2,110)	-2.1%
	COMMUNITY DEV BLOCK GRANT FUND	11,000	10,000	(1,000)	-9.1%
	PARK FUND	253,156	258,990	5,834	2.3%
225	HERITAGE HJEMKOMST CENTER FUND	16,000	16,500	500	3.1%
	COMSTOCK HOUSE	10,000	6,000	6,000	100.0%
600	STORM WATER FUND	8,600	18,000	9,400	109.3%
	WASTEWATER TREATMENT FUND	27,500	18,000	(9,500)	-34.5%
601 603	SANITATION FUND	43,000	32,800	(10,200)	-23.7%
		163,500	173,500	10,000	6.1%
613 614	GOLF COURSE FUND TOWN & COUNTRY GOLF COURSE	100,000	60,000	60,000	100.0%
615	SPORT CENTER FUND	51,500	46,000	(5,500)	-10.7%
651	FORESTRY FUND	50,000	50,000	(0,000)	0.0%
652	MOSQUITO & WEED CONTROL FUND	49,000	45,000	(4,000)	-8.2%
705	INFORMATION TECHNOLOGY FUND	12,000	20,000	8,000	66.7%
700	IN ONWATION LEGINOLOGI LOND	787,951	855,375	67,424	8.6%
		101,001	000,010		0.070

EXPEN	NDITURES NDITURES	2004 BUDGET	2005 BUDGET	INCREASE (DECREASE)	PERCENT OF CHG
LONG	EVITY AND EDUCATIONAL				
100	GENERAL FUND	 31,990	31,215	(775)	-2.4%
601	WASTEWATER TREATMENT FUND	3,560	-	(3,560)	-100.0%
603	SANITATION FUND	6,440	6,600	160	2.5%
		41,990	37,815	(4,175)	-9.9%
	GENERAL FUND	 8,800	8,800	_	0.0%
100	GENERAL FOND	8,800	8,800		0.09
PERA	CONTRIBUTIONS				
100	GENERAL FUND	552,858	536,747	(16,111)	-2.9%
202	COMMUNITY DEV BLOCK GRANT FUND	7,800	7,676	(124)	-1.6%
211	LIBRARY FUND	1,602	1,608	6	0.4%
225	PARK FUND	23,796	24,206	410	1.7%
226		4,185	4,160	(25)	-0.69
230	MASS TRANSIT FUND	4,726	5,250	524	11.19
231	ECONOMIC DEVELOPMENT FUND	7,487	7,303	(184)	- 2.5%
600	STORM WATER FUND	7,216	6,786	(430)	-6.0%
601	WASTEWATER TREATMENT FUND	36,386	35,424	(962)	-2.69
603	SANITATION FUND	42,148	42,760	612	1.5%
613	GOLF COURSE FUND	16,125	15,899	(226)	-1.49
614	TOWN & COUNTRY GOLF COURSE	-	3,318	3,318	100.09
615	SPORT CENTER FUND	5,894	5,741	(153)	-2.69
651	FORESTRY FUND	8,449	7,785	(664)	-7.99
652	MOSQUITO & WEED CONTROL FUND	3,382	3,364	(18)	-0.59
705	INFORMATION TECHNOLOGY FUND	12,130	12,223	93	0.89
		734,184	720,250	(13,934)	-1.99
	CONTRIBUTIONS	_			
	GENERAL FUND	292,370	281,746	(10,624)	-3.6%
	COMMUNITY DEV BLOCK GRANT FUND	11,639	10,616	(1,023)	-8.89
	LIBRARY FUND	2,216	2,223	7	0.39
	PARK FUND	53,705	52,667	(1,038)	-1.99
	HERITAGE HJEMKOMST CENTER FUND	7,010	5,753	(1,257)	-17.99
	COMSTOCK HOUSE	-	459	459	100.09
	MASS TRANSIT FUND	6,535	7,263	728	11.19
	ECONOMIC DEVELOPMENT FUND	10,355	10,102	(253)	-2.4%
	STORM WATER FUND	10,634	9,387	(1,247)	-11.79
	WASTEWATER TREATMENT FUND	52,434	49,002	(3,432)	-6.5%
	SANITATION FUND	61,655	60,836	(819)	-1.39
	GOLF COURSE FUND	34,815	29,661	(5,154)	-14.89
	TOWN & COUNTRY GOLF COURSE	-	4,590	4,590	100.09
	SPORT CENTER FUND	12,093	8,742	(3,351)	-27.79
651	FORESTRY FUND	15,524	14,607	(917)	- 5.9%
652	MOSQUITO & WEED CONTROL FUND	8,665	8,187	(478)	- 5.5%
705	INFORMATION TECHNOLOGY FUND	16,779	16,907	128	0.89
ΗΕΔΙΤ	TH INSURANCE	596,429_	572,748	(23,681)	-4.09
	GENERAL FUND	 565,348	650,201	84,853	15.09
	COMMUNITY DEV BLOCK GRANT FUND	11,833	13,098	1,265	10.79
	LIBRARY FUND	4,320	4,932	612	14.29
	PARK FUND	35,670	42,795	7,125	20.09
	HERITAGE HJEMKOMST CENTER FUND	7,695	8,397	702	9.19
	MASS TRANSIT FUND	6,714	8,704	1,990	29.69
	ECONOMIC DEVELOPMENT FUND	10,191	11,230	1,039	10.29
	STORM WATER FUND	12,360	13,752	1,392	11.39
	WASTEWATER TREATMENT FUND	51,300	57,846	6,546	12.89
	SANITATION FUND	51,300 79,290	57,646 89,214	9,924	12.67
					15.79
013	GOLF COURSE FUND	31,223	36,139	4,916	15.7

EXPEN	<u>IDITURES</u>	2004 BUDGET	2005 BUDGET	INCREASE (DECREASE)	PERCENT OF CHG
615	SPORT CENTER FUND	9,277	9,797	520	5.6%
651	FORESTRY FUND	13,941	13,966	25	0.2%
	MOSQUITO & WEED CONTROL FUND	4,878	5,344	466	9.6%
	INFORMATION TECHNOLOGY FUND	23,400	21,216	(2,184)	-9.3%
		867,440	986,631	119,191	13.7%
	ISURANCE			(4.48)	0.40/
	GENERAL FUND	5,359	5,249	(110)	-2.1%
	COMMUNITY DEV BLOCK GRANT FUND	151	150	(1)	-0.7%
211	LIBRARY FUND	12 375	12 390	- 15	0.0% 4.0%
225 226	PARK FUND HERITAGE HJEMKOMST CENTER FUND	66	590 66	-	0.0%
230	MASS TRANSIT FUND	93	118	- 25	26.9%
231	ECONOMIC DEVELOPMENT FUND	159	152	(7)	-4.4%
600	STORM WATER FUND	120	120	- (1)	0.0%
601	WASTEWATER TREATMENT FUND	552	564	12	2.2%
603	SANITATION FUND	531	533	2	0.4%
	GOLF COURSE FUND	175	177	2	1.1%
	SPORT CENTER FUND	65	63	(2)	-3.1%
	FORESTRY FUND	119	118	(1)	-0.8%
	MOSQUITO & WEED CONTROL FUND	47	52	5	10.6%
705	INFORMATION TECHNOLOGY FUND	216	216	-	0.0%
		8,040	7,980	(60)	-0.7%
	PLOYMENT COMPENSATION				- -0/
	GENERAL FUND	650	700	50	7.7%
603	SANITATION FUND	1,100	5,200	4,100	372.7%
613	GOLF COURSE FUND	1,750	3,050 8,950	3,050 7,200	<u>100.0%</u> 411.4%
WORK	ER'S COMPENSATION			1,200	
100	GENERAL FUND	 188,199	215,923	27,724	14.7%
202	COMMUNITY DEV BLOCK GRANT FUND	1,398	908	(490)	-35.1%
211	LIBRARY FUND	321	1,192	871	271.3%
	PARK FUND	15,370	14,906	(464)	-3.0%
226	HERITAGE HJEMKOMST CENTER FUND	1,019	1,583	564	55.3%
230	MASS TRANSIT FUND	396	546	150	37.9%
231	ECONOMIC DEVELOPMENT FUND	1,329	1,141	(188)	-14.1%
	STORM WATER FUND	4,113	2,854	(1,259)	-30.6%
	WASTEWATER TREATMENT FUND	16,791	17,486	695	4.1%
603	SANITATION FUND	41,527	45,768	4,241	10.2%
	GOLF COURSE FUND	12,564	10,764	(1,800)	-14.3%
	TOWN & COUNTRY GOLF COURSE	- 0.005	1,644	1,644	100.0%
	SPORT CENTER FUND	2,985	2,835	(150)	-5.0% 5.0%
651	FORESTRY FUND	4,912	4,666	(246) 576	-5.0% 26.7%
	MOSQUITO & WEED CONTROL FUND	2,158 941	2,734	454	48.2%
705	INFORMATION TECHNOLOGY FUND	294,023	1,395 326,345	32,322	11.0%
DUPLI	CATING & COPYING	204,020	020,010	02,022	
	GENERAL FUND		14,300	1,388	10.7%
202	COMMUNITY DEV BLOCK GRANT FUND	750	50	(700)	-93.3%
225	PARK FUND	200	200	-	0.0%
226	HERITAGE HJEMKOMST CENTER FUND	300	300	-	0.0%
230	MASS TRANSIT FUND	725	660	(65)	-9.0%
231	ECONOMIC DEVELOPMENT FUND	1,600	1,600	-	0.0%
	WASTEWATER TREATMENT FUND	100	100	-	0.0%
	INFORMATION TECHNOLOGY FUND	100	100	-	0.0%
875	COMMUNITY ACCESS TELEVISION	325	325	•	0.0%
		17,012	17,635	623	3.7%

EXPEN	<u>IDITURES</u>	2004 BUDGET	2005 BUDGET	INCREASE (DECREASE)	PERCENT OF CHG
OFFIC	E SUPPLIES				
100	GENERAL FUND	 56,044	63,942	7,898	14.1%
202	COMMUNITY DEV BLOCK GRANT FUND	300	50	(250)	-83.3%
225	PARK FUND	3,500	3,400	(100)	-2.9%
226	HERITAGE HJEMKOMST CENTER FUND	400	400	-	0.0%
230	MASS TRANSIT FUND	850	850	-	0.0%
231	ECONOMIC DEVELOPMENT FUND	900	900	-	0.0%
600	STORM WATER FUND	750	750	-	0.0%
601	WASTEWATER TREATMENT FUND	3,500	3,662	162	4.6%
603	SANITATION FUND	750	750	-	0.0%
613	GOLF COURSE FUND	700	800	100	14.3%
614	TOWN & COUNTRY GOLF COURSE	•	100	100	100.0%
615	SPORT CENTER FUND	300	400	100	33.3%
651	FORESTRY FUND	400	500	100	25.0%
652	MOSQUITO & WEED CONTROL FUND	300	300	-	0.0%
705	INFORMATION TECHNOLOGY FUND	2,200	2,200	-	0.0%
875	COMMUNITY ACCESS TELEVISION	325	325		0.0%
	D FUEL O	71,219	79,329	8,110	11.4%
	R FUELS GENERAL FUND		112,450	9,815	9.6%
	LIBRARY FUND	50	50	-	0.0%
	PARK FUND	14,700	17,634	2,934	20.0%
		75	75	-	0.0%
230		67,100	82,000	14,900	22.2%
600	STORM WATER FUND	2,500	2,000	(500)	-20.0%
601	WASTEWATER TREATMENT FUND	13,500	16,000	2,500	18.5%
603	SANITATION FUND	51,000	71,869	20,869	40.9%
612	MUNICIPAL AIRPORT FUND	1,000	1,000		0.0%
613	GOLF COURSE FUND	15,500	17,250	1,750	11.3%
	TOWN & COUNTRY GOLF COURSE	-	1,000	1,000	100.0%
615		3,800	3,800	-	0.0%
651		8,000	8,000	-	0.0%
	MOSQUITO & WEED CONTROL FUND	2,800	4,888	2,088	74.6%
	INFORMATION TECHNOLOGY FUND	200	200	-	0.0%
		282,860	338,216	55,356	19.6%
	ICALS & CHEMICAL PRODUCTS		0.4.700		0.00/
	PARK FUND	31,500	31,500	(F. 000)	0.0%
	WASTEWATER TREATMENT FUND	30,000	25,000	(5,000)	-16.7%
	GOLF COURSE FUND	20,750	21,500	750	3.6%
	TOWN & COUNTRY GOLF COURSE	-	2,500	2,500	100.0%
615		300	400	100	33.3%
652	MOSQUITO & WEED CONTROL FUND	54,798 137,348	55,000 135,900	(1,448)	-1.1%
CLOTH	HING		100,000		
100	GENERAL FUND	33,966	44,654	10,688	31.5%
230	MASS TRANSIT FUND	2,100	2,400	300	14.3%
601	WASTEWATER TREATMENT FUND	200	200	-	0.0%
603	SANITATION FUND	10,560	9,800	(760)	-7.2%
		46,826	57,054	10,228	21.8%
	ATING SUPPLIES		0.45 = 1.0	(40.000)	0 701
	GENERAL FUND	359,111	345,719	(13,392)	-3.7%
	COMMUNITY DEV BLOCK GRANT FUND	600	100	(500)	-83.3%
	LIBRARY FUND	3,500	4,500	1,000	28.6%
	PARK FUND	66,761	70,314	3,553	5.3%
	HERITAGE HJEMKOMST CENTER FUND	20,345	19,900	(445)	-2.2%
	COMSTOCK HOUSE	-	3,000	3,000	100.0%
230	MASS TRANSIT FUND	3,650	2,700	(950)	-26.0%

EXPEN	<u>IDITURES</u>	2004 BUDGET	2005 BUDGET	INCREASE (DECREASE)	PERCENT OF CHG
231	ECONOMIC DEVELOPMENT FUND	1,815	2,500	685	37.7%
415	CAPITAL IMPROVEMENT FUND	32,000	50,965	18,965	59.3%
600	STORM WATER FUND	9,250	8,250	(1,000)	-10.8%
601	WASTEWATER TREATMENT FUND	69,300	67,300	(2,000)	-2.9%
603	SANITATION FUND	15,700	17,700	2,000	12.7%
612	MUNICIPAL AIRPORT FUND	500	500	-	0.0%
613	GOLF COURSE FUND	86,898	94,726	7,828	9.0%
614	TOWN & COUNTRY GOLF COURSE	-	19,598	19,598	100.0%
615	SPORT CENTER FUND	17,500	17,400	(100)	-0.6%
651	FORESTRY FUND	47,350	49,120	1,770	3.7%
652	MOSQUITO & WEED CONTROL FUND	2,250	2,250	-	0.0%
701	VEHICLES & EQUIPMENT FUND	3,700	3,700	-	0.0%
703	RADIO & COMMUNICATIONS FUND	4,000	4,000	-	0.0%
	INFORMATION TECHNOLOGY FUND	26,000	18,000	(8,000)	-30.8%
875	COMMUNITY ACCESS TELEVISION	1,350	1,350	-	0.0%
DEDAI	R & MTCE SUPPLIES	771,580	803,592	32,012	4.1%
	PARK FUND	— 5,500	5,500	_	0.0%
230	MASS TRANSIT FUND	110,000	84,550	(25,450)	-23.1%
600	STORM WATER FUND	500	500	-	0.0%
601	WASTEWATER TREATMENT FUND	3,000	3,000	-	0.0%
603	SANITATION FUND	15,000	15,000	-	0.0%
613	GOLF COURSE FUND	2,425	3,650	1,225	50.5%
615	SPORT CENTER FUND	7,500	7,700	200	2.7%
		143,925	119,900	(24,025)	-16.7%
	TOOLS & MINOR EQUIPMENT		440 500	70.400	404 50/
100	GENERAL FUND	42,124	118,592	76,468	181.5%
211	LIBRARY FUND	300	300	- (2.000)	0.0% -100.0%
225	PARK FUND	3,000	- 500	(3,000) (1,000)	-100.0%
230 415	MASS TRANSIT FUND CAPITAL IMPROVEMENT FUND	1,500 23,370	124,000	100,630	430.6%
600	STORM WATER FUND	2,000	124,000	(2,000)	-100.0%
601	WASTEWATER TREATMENT FUND	5,000	5,000	(2,000)	0.0%
613	GOLF COURSE FUND	7,000	7,000	_	0.0%
703	RADIO & COMMUNICATIONS FUND	4,000	4,000	_	0.0%
705	INFORMATION TECHNOLOGY FUND	10,500	10,500	_	0.0%
875	COMMUNITY ACCESS TELEVISION	1,000	1,000	_	0.0%
070	CONNINCTALLY NOCES TELEVISION	99,794	270,892	171,098	171.5%
RETAIL	L MERCHANDISE				
100	GENERAL FUND	580,000	597,000	17,000	2.9%
	HERITAGE HJEMKOMST CENTER FUND	7,700	600	(7,100)	-92.2%
615	SPORT CENTER FUND	19,000	19,000	-	0.0%
MEDIC	AL AND DENTAL FEES	606,700	616,600	9,900	1.6%
	GENERAL FUND	 15,500	14,600	(900)	-5.8%
	STORM WATER FUND	200	200	-	0.0%
601	WASTEWATER TREATMENT FUND	700	700	_	0.0%
705	INFORMATION TECHNOLOGY FUND	300	300	-	0.0%
		16,700	15,800	(900)	-5.4%
PAYME	ENTS TO COUNTY TREASURER	_			
100	GENERAL FUND	 1,125	1,125	-	0.0%
211	LIBRARY FUND	133	133	-	0.0%
225	PARK FUND	2,000	2,000	-	0.0%
226	HERITAGE HJEMKOMST CENTER FUND	280	280	-	0.0%
231	ECONOMIC DEVELOPMENT FUND	12,000	3,000	(9,000)	-75.0%
600	STORM WATER FUND	155,000	182,000	27,000	17.4%
601	WASTEWATER TREATMENT FUND	150	135	(15)	-10.0%

EXPEN	<u>IDITURES</u>	2004 BUDGET	2005 BUDGET	INCREASE (DECREASE)	PERCENT OF CHG
603	SANITATION FUND	500	500	_	0.0%
	GOLF COURSE FUND	275	275	-	0.0%
		171,463	189,448	17,985	10.5%
	RONIC DATA PROCESSING				
	GENERAL FUND	665,520	609,030	(56,490)	-8.5%
	COMMUNITY DEV BLOCK GRANT FUND	2,030	2,030	-	0.0%
225	PARK FUND	34,757	45,278	10,521	30.3%
226	HERITAGE HJEMKOMST CENTER FUND	8,010	8,010	-	0.0%
230	MASS TRANSIT FUND	1,540	1,725	185	12.0%
231	ECONOMIC DEVELOPMENT FUND	5,520	5,520		0.0%
601	WASTEWATER TREATMENT FUND	86,260	91,656	5,396	6.3%
603	SANITATION FUND	710	710	- 10	0.0%
613	GOLF COURSE FUND	7,480	7,490	10	0.1%
651	FORESTRY FUND	2,930	2,930	-	0.0%
652	MOSQUITO & WEED CONTROL FUND	2,470	2,470	(40.270)	-4.9%
PROFE	ESSIONAL SERVICES	817,227	776,849	(40,378)	-4.9%
	GENERAL FUND	—- 884,473	917,247	32,774	3.7%
202	COMMUNITY DEV BLOCK GRANT FUND	3,330	2,830	(500)	-15.0%
211	LIBRARY FUND	600	600	-	0.0%
225	PARK FUND	51,963	52,860	897	1.7%
226	HERITAGE HJEMKOMST CENTER FUND	4,000	4,000	-	0.0%
227	COMSTOCK HOUSE	-	13,477	13,477	100.0%
230	MASS TRANSIT FUND	780	780	-	0.0%
231	ECONOMIC DEVELOPMENT FUND	10,050	11,500	1,450	14.4%
415	CAPITAL IMPROVEMENT FUND	-	32,000	32,000	100.0%
600	STORM WATER FUND	15,000	10,000	(5,000)	-33.3%
601	WASTEWATER TREATMENT FUND	47,000	111,000	64,000	136.2%
603	SANITATION FUND	3,240	6,000	2,760	85.2%
612	MUNICIPAL AIRPORT FUND	40,000	46,500	6,500	16.3%
613	GOLF COURSE FUND	20,050	54,150	34,100	170.1%
614	TOWN & COUNTRY GOLF COURSE	-	1,000	1,000	100.0%
615	SPORT CENTER FUND	3,500	3,500	-	0.0%
651	FORESTRY FUND	800	800	-	0.0%
652	MOSQUITO & WEED CONTROL FUND	47,000	47,000	-	0.0%
703	RADIO & COMMUNICATIONS FUND	10,000	10,000	-	0.0%
705	INFORMATION TECHNOLOGY FUND	12,080	12,080	-	0.0%
710	SELF INSURANCE FUND	18,000	18,000	-	0.0%
875	COMMUNITY ACCESS TELEVISION	35,975_	36,855	880	2.4%
		1,207,841	1,392,179	184,338_	15.3%
	PHONE SERVICES		05 640	(4.075)	-1.2%
	GENERAL FUND	86,685	85,610	(1,075)	-100.0%
	COMMUNITY DEV BLOCK GRANT FUND	1,100	10.600	(1,100) 400	3.9%
	PARK FUND	10,200	10,600	400	0.0%
	HERITAGE HJEMKOMST CENTER FUND	2,400	2,400	- 450	100.0%
	COMSTOCK HOUSE	350	450 425	450 75	21.4%
	MASS TRANSIT FUND	2,297	2,000	(297)	-12.9%
231		2,100	2,000	(291)	0.0%
	STORM WATER FUND	10,100	9,100	(1,000)	-9.9%
	WASTEWATER TREATMENT FUND	2,550	9,100 2,550	(1,000)	0.0%
	SANITATION FUND	2,350 650	2,550 650	-	0.0%
	MUNICIPAL AIRPORT FUND			300	5.8%
	GOLF COURSE FUND	5,200	5,500 750	750	100.0%
	TOWN & COUNTRY GOLF COURSE	- 1.000	750 1,000	750	0.0%
	SPORT CENTER FUND	1,000	1,000		-60.0%
	FORESTRY FUND	1,500	600 500	(900)	
652	MOSQUITO & WEED CONTROL FUND	600	500	(100)	-16.7%

EXPEN	<u>IDITURES</u>	2004 BUDGET	2005 BUDGET	INCREASE (DECREASE)	PERCENT OF CHG
703	RADIO & COMMUNICATIONS FUND	500	500	_	0.0%
705	INFORMATION TECHNOLOGY FUND	37,100	37,100	-	0.0%
875	COMMUNITY ACCESS TELEVISION	475	475		0.0%
DOST/	ACE.	164,807	162,310	(2,497)	-1.5%
POSTA 100		 21,580	25,100	3,520	16.3%
202	COMMUNITY DEV BLOCK GRANT FUND	500	1,050	550	110.0%
225	PARK FUND	6,600	7,000	400	6.1%
226	HERITAGE HJEMKOMST CENTER FUND	150	150	-	0.0%
230	MASS TRANSIT FUND	1,300	2,550	1,250	96.2%
231	ECONOMIC DEVELOPMENT FUND	-	1,000	1,000	100.0%
601	WASTEWATER TREATMENT FUND	-	300	300	100.0%
603	SANITATION FUND	-	1,000	1,000	100.0%
612	MUNICIPAL AIRPORT FUND	500	500	-	0.0%
613	GOLF COURSE FUND	300	300	-	0.0%
614	TOWN & COUNTRY GOLF COURSE	-	150	150	100.0%
651	FORESTRY FUND	300	400	100	33.3%
652	MOSQUITO & WEED CONTROL FUND	150	150	-	0.0%
705	INFORMATION TECHNOLOGY FUND	200_	200		0.0%
		31,580	39,850	8,270	26.2%
	MOBILE ALLOWANCE		7.000		0.00/
100	GENERAL FUND	7,200	7,200	-	0.0%
601	WASTEWATER TREATMENT FUND	3,600	3,600		0.0%
MILEA	GE	10,800	10,800		0.0%
100	GENERAL FUND		2,090	(10)	-0.5%
230	MASS TRANSIT FUND	-	50	50	100.0%
231	ECONOMIC DEVELOPMENT FUND	200	200	-	0.0%
705	INFORMATION TECHNOLOGY FUND	250	250		0.0%
		2,550	2,590	40	1.6%
	RTISING / MARKETING				
225	PARK FUND	5,900	9,000	3,100	52.5%
226	HERITAGE HJEMKOMST CENTER FUND	1,000	1,000	-	0.0%
	COMSTOCK HOUSE	-	1,000	1,000	100.0%
230	MASS TRANSIT FUND	12,300	22,300	10,000	81.3%
231	ECONOMIC DEVELOPMENT FUND	30,300	36,170	5,870	19.4%
239	E D A TAX LEVY FUND	26,360	31,000	4,640	17.6%
603		3,500	4,500	1,000	28.6%
	MUNICIPAL AIRPORT FUND	1,000	1,000	-	0.0% 0.0%
		7,000	7,000	- 750	100.0%
	TOWN & COUNTRY GOLF COURSE	1,000	750 1,000	750	0.0%
	SPORT CENTER FUND		1,000 350	-	0.0%
6/5	COMMUNITY ACCESS TELEVISION	350 88,710	115,070	26,360	29.7%
PRINT	ING				
100	GENERAL FUND	60,440	60,700	260	0.4%
202	COMMUNITY DEV BLOCK GRANT FUND	1,800	1,000	(800)	-44.4%
225	PARK FUND	21,800	22,350	550	2.5%
230	MASS TRANSIT FUND	125	225	100	80.0%
231	ECONOMIC DEVELOPMENT FUND	3,000	3,000	-	0.0%
601	WASTEWATER TREATMENT FUND	450	450	-	0.0%
603	SANITATION FUND	2,150	2,200	50	2.3%
	MUNICIPAL AIRPORT FUND	500	500	-	0.0%
	GOLF COURSE FUND	3,600	3,600	-	0.0%
	TOWN & COUNTRY GOLF COURSE	-	500	500	100.0%
	SPORT CENTER FUND	1,200	2,300	1,100	91.7%
651	FORESTRY FUND	1,000	1,000	-	0.0%

EXPEN	<u>IDITURES</u>	2004 BUDGET	2005 BUDGET	INCREASE (DECREASE)	PERCENT OF CHG
652	MOSQUITO & WEED CONTROL FUND	500	500	_	0.0%
875	COMMUNITY ACCESS TELEVISION	350	350	-	0.0%
OFNE	DAL LIADULTY	96,915	98,675	1,760	1.8%
100	GENERAL FUND	 159,950	97.080	(62,870)	-39.3%
211	LIBRARY FUND	4,060	97,080 4,390	(62,670)	-39.3% 8.1%
225		56,970	4,390 75,320	18,350	32.2%
226	HERITAGE HJEMKOMST CENTER FUND	6,450	9,061	2,611	40.5%
230	MASS TRANSIT FUND	6,100	3,500	(2,600)	-42.6%
230		2,040	1,920	(2,000)	-42.0% -5.9%
600	STORM WATER FUND	5,230	5,460	230	4.4%
601	WASTEWATER TREATMENT FUND	107,060	107,060	230	0.0%
603	SANITATION FUND	20,860	14,570	(6,290)	-30.2%
612	MUNICIPAL AIRPORT FUND	2,450	3,110	660	26.9%
613	GOLF COURSE FUND	41,090	39,880	(1,210)	-2.9%
614	TOWN & COUNTRY GOLF COURSE	41,000	2,500	2,500	100.0%
615	SPORT CENTER FUND	14,840	11,540	(3,300)	-22.2%
651		3,010	2,170	(840)	-27.9%
652	MOSQUITO & WEED CONTROL FUND	1,560	1,610	(040 <i>)</i> 50	3.2%
703	RADIO & COMMUNICATIONS FUND	80	460	380	475.0%
703	INFORMATION TECHNOLOGY FUND	4,470	2,740	(1,730)	-38.7%
705		20,000	20,000	(1,730)	0.0%
		20,000 2,250	20,000	(1 620)	-72.0%
875	COMMUNITY ACCESS TELEVISION		403,001	(1,620)	-12.1%
AUTO	MOBILE INSURANCE	458,470	403,001	(55,469)	-12.170
100	GENERAL FUND	 33,170	32,440	(730)	-2.2%
225	PARK FUND	4,780	4,350	(430)	-9.0%
230	MASS TRANSIT FUND	71,500	71,500	-	0.0%
600	STORM WATER FUND	450	410	(40)	-8.9%
601	WASTEWATER TREATMENT FUND	4,290	4,210	(80)	-1.9%
603	SANITATION FUND	13,900	12,980	(920)	-6.6%
612	MUNICIPAL AIRPORT FUND	640	380	(260)	-40.6%
613	GOLF COURSE FUND	840	1,110	270	32.1%
615	SPORT CENTER FUND	210	190	(20)	-9.5%
651	FORESTRY FUND	2,910	2,960	50	1.7%
652	MOSQUITO & WEED CONTROL FUND	660	620	(40)	-6.1%
	IF.	133,350	131,150	(2,200)	-1.6%
UTILIT	GENERAL FUND		463,106	11,106	2.5%
	LIBRARY FUND	40,000	46,000	6,000	15.0%
		103,000	40,000 110,000	7,000	6.8%
	PARK FUND HERITAGE HJEMKOMST CENTER FUND	80,000	83,000	3,000	3.8%
		00,000		7,225	
	COMSTOCK HOUSE	400	7,225 400	1,225	100.0% 0.0%
230	MASS TRANSIT FUND ECONOMIC DEVELOPMENT FUND	500	500	-	0.0%
231 600	STORM WATER FUND		48,695	- 1,418	3.0%
		47,277 467,320	490,740	23,420	5.0%
601	WASTEWATER TREATMENT FUND	•			
	SANITATION FUND	22,300	26,800	4,500	20.2% 0.0%
	MUNICIPAL AIRPORT FUND	8,000 53,400	8,000	- 2.000	
	GOLF COURSE FUND	52,100	54,100	2,000	3.8%
	TOWN & COUNTRY GOLF COURSE	-	1,300	1,300	100.0%
615	SPORT CENTER FUND	140,000 1,412,897	142,000 1,481,866	2,000 68,969	4.9%
BUILD	NG-REPAIR & MAINTENANCE	1,712,001	1,701,000		-7.0 /0
	GENERAL FUND	 65,300	81,091	15,791	24.2%
	LIBRARY FUND	20,923	28,300	7,377	35.3%
	PARK FUND	4,100	7,400	3,300	80.5%

EXPEN	<u>IDITURES</u>	2004 BUDGET	2005 BUDGET	INCREASE (DECREASE)	PERCENT OF CHG
226	HERITAGE HJEMKOMST CENTER FUND	35,000	35,000	-	0.0%
	COMSTOCK HOUSE	-	1,000	1,000	100.0%
	MASS TRANSIT FUND	7,700	8,800	1,100	14.3%
415	CAPITAL IMPROVEMENT FUND	45,500	61,200	15,700	34.5%
600	STORM WATER FUND	40,000	40,000	-	0.0%
601	WASTEWATER TREATMENT FUND	286,000	284,000	(2,000)	-0.7%
603	SANITATION FUND	5,000	5,000	-	0.0%
612	MUNICIPAL AIRPORT FUND	2,000	2,000	-	0.0%
613	GOLF COURSE FUND	11,050	13,550	2,500	22.6%
614	TOWN & COUNTRY GOLF COURSE	-	500	500	100.0%
615	SPORT CENTER FUND	14,500	14,500		0.0%
071155	NADDOVEMENTO DEDAID 9 MTCF	537,073	582,341	45,268	8.4%
	R IMPROVEMENTS-REPAIR & MTCE		20.250	2,450	6.8%
	GENERAL FUND	35,800	38,250 5,000	2,430 2,500	100.0%
211	LIBRARY FUND	2,500 5,800	5,800	2,500	0.0%
	PARK FUND HERITAGE HJEMKOMST CENTER FUND	4,200	4,200	-	0.0%
	COMSTOCK HOUSE	4,200	4,200 500	500	100.0%
	MASS TRANSIT FUND	- 1,500	1,500	-	0.0%
	CAPITAL IMPROVEMENT FUND	32,500	33,000	500	1.5%
	SPECIAL ASSESSMENT DEBT SERVICE	32,300	3,500	3,500	100.0%
	STORM WATER FUND	192,500	168,079	(24,421)	-12.7%
	WASTEWATER FUND WASTEWATER TREATMENT FUND	302,300	275,450	(26,850)	-8.9%
	SANITATION FUND	-	2,000	2,000	100.0%
	MUNICIPAL AIRPORT FUND	9,000	16,000	7,000	77.8%
	GOLF COURSE FUND	1,250	1,250	-	0.0%
	SPORT CENTER FUND	1,000	1,000	-	0.0%
651	FORESTRY FUND	17,700	17,700	-	0.0%
	MOSQUITO & WEED CONTROL FUND	1,790	1,790	-	0.0%
002	MOOQOTTO & WEED CONTINUE FORD	607,840	575,019	(32,821)	-5.4%
MACH	& EQUIP-REPAIR & MTCE				
100	GENERAL FUND	190,969	193,112	2,143	1.1%
211	LIBRARY FUND	400	400	-	0.0%
225	PARK FUND	37,698	47,520	9,822	26.1%
	HERITAGE HJEMKOMST CENTER FUND	1,000	5,000	4,000	400.0%
227	COMSTOCK HOUSE	-	250	250	100.0%
230	MASS TRANSIT FUND	3,000	7,450	4,450	148.3%
		6,500	6,500	-	0.0%
	WASTEWATER TREATMENT FUND	185,000	185,000	-	0.0%
	SANITATION FUND	80,000	85,320	5,320	6.7%
	MUNICIPAL AIRPORT FUND	4,000	790	(3,210)	-80.3%
613		16,000	19,678	3,678	23.0%
	TOWN & COUNTRY GOLF COURSE	-	1,500	1,500	100.0%
615	SPORT CENTER FUND	10,500	10,500	-	0.0%
651	FORESTRY FUND	15,000	20,000	5,000	33.3%
	MOSQUITO & WEED CONTROL FUND	17,300	18,375	1,075	6.2%
	VEHICLES & EQUIPMENT FUND	6,500	6,500	-	0.0%
	RADIO & COMMUNICATIONS FUND	50,000	50,000	(40,000)	0.0%
705	INFORMATION TECHNOLOGY FUND	95,000	85,000	(10,000)	-10.5%
8/5	COMMUNITY ACCESS TELEVISION	1,500 720,367	1,500 744,395	24,028	3.3%
RENTA	ALS	120,301		27,020	<u> </u>
	GENERAL FUND	 66,350	67,252	902	1.4%
	PARK FUND	5,100	5,350	250	4.9%
230	MASS TRANSIT FUND	3,600	-	(3,600)	-100.0%
231	ECONOMIC DEVELOPMENT FUND	-	120	120	100.0%
	STORM WATER FUND	200	200	-	0.0%

EXPEN	<u>IDITURES</u>	2004 BUDGET	2005 BUDGET	INCREASE (DECREASE)	PERCENT OF CHG
601	WASTEWATER TREATMENT FUND	2,500	2,500	-	0.0%
603	SANITATION FUND	550	550	-	0.0%
613	GOLF COURSE FUND	4,300	4,800	500	11.6%
614	TOWN & COUNTRY GOLF COURSE	-	1,300	1,300	100.0%
615	SPORT CENTER FUND	1,800	1,800	-	0.0%
651	FORESTRY FUND	3,500	3,500	-	0.0%
703	RADIO & COMMUNICATIONS FUND	1,000	1,000	(500)	0.0%
CITY E	QUIPMENT RENTAL	88,900	88,372	(528)	-0.6%
100	GENERAL FUND	_ _ 371,784	386,300	14,516	3.9%
225	PARK FUND	67,608	77,100	9,492	14.0%
226	HERITAGE HJEMKOMST CENTER FUND	290	300	10	3.4%
600	STORM WATER FUND	6,790	7,900	1,110	16.3%
601	WASTEWATER TREATMENT FUND	79,365	78,800	(565)	-0.7%
603	SANITATION FUND	167,609	194,600	26,991	16.1%
612	MUNICIPAL AIRPORT FUND	4,970	4,050	(920)	-18.5%
613		98,650	118,800	20,150	20.4%
	TOWN & COUNTRY GOLF COURSE	-	3,000	3,000	100.0%
	SPORT CENTER FUND	3,430	3,450	20	0.6%
651	FORESTRY FUND	24,510	25,900	1,390	5.7%
652	MOSQUITO & WEED CONTROL FUND	12,960	19,400	6,440	49.7%
CITY R	ADIO SYSTEM RENTAL	837,966	919,600	81,634	9.7%
100	GENERAL FUND	— 87,850	87,850	-	0.0%
	PARK FUND	6,350	6,350	-	0.0%
226	HERITAGE HJEMKOMST CENTER FUND	130	130	-	0.0%
600	STORM WATER FUND	1,110	1,110	-	0.0%
601	WASTEWATER TREATMENT FUND	6,665	6,665	-	0.0%
603	SANITATION FUND	5,735	5,735	-	0.0%
612	MUNICIPAL AIRPORT FUND	450	450	-	0.0%
613	GOLF COURSE FUND	1,830	1,830	-	0.0%
615	SPORT CENTER FUND	270	270	-	0.0%
	FORESTRY FUND	2,150	2,150	-	0.0%
	MOSQUITO & WEED CONTROL FUND	1,055	1,055	-	0.0%
705	INFORMATION TECHNOLOGY FUND	180	180	-	0.0%
DUES	AND SUBSCRIPTIONS	113,775	113,775		0.0%
100		— 100,888	104,807	3,919	3.9%
	COMMUNITY DEV BLOCK GRANT FUND	700	700	-	0.0%
	PARK FUND	1,790	1,800	10	0.6%
230	MASS TRANSIT FUND	650	700	50	7.7%
231	ECONOMIC DEVELOPMENT FUND	1,915	2,700	785	41.0%
600	STORM WATER FUND	120	720	600	500.0%
601	WASTEWATER TREATMENT FUND	26,340	28,020	1,680	6.4%
603	SANITATION FUND	200	200	-	0.0%
612	MUNICIPAL AIRPORT FUND	50	100	50	100.0%
613	GOLF COURSE FUND	2,200	2,200	-	0.0%
615	SPORT CENTER FUND	250	250	-	0.0%
651	FORESTRY FUND	150	150	-	0.0%
703	RADIO & COMMUNICATIONS FUND	200	200	-	0.0%
705	INFORMATION TECHNOLOGY FUND	350	350	-	0.0%
875	COMMUNITY ACCESS TELEVISION	650_	650		0.0%
TD 41/	TRAINING CONFEDENCES	136,453	143,547	7,094	5.2%
	EL, TRAINING, CONFERENCES GENERAL FUND	<u> </u>	171,606	12,628	7.9%
	COMMUNITY DEV BLOCK GRANT FUND	3,000	2,200	(800)	-26.7%
	PARK FUND	7,930	6,420	(1,510)	-20.7 % -19.0%
220	I CHAIL OND	7,300	0,720	(1,010)	10.070

EXPEN	<u>IDITURES</u>	2004 BUDGET	2005 BUDGET	INCREASE (DECREASE)	PERCENT OF CHG
226	HERITAGE HJEMKOMST CENTER FUND	600	600	-	0.0%
230	MASS TRANSIT FUND	1,120	1,900	780	69.6%
231	ECONOMIC DEVELOPMENT FUND	2,000	4,400	2,400	120.0%
600	STORM WATER FUND	4,500	3,000	(1,500)	-33.3%
601	WASTEWATER TREATMENT FUND	15,150	12,150	(3,000)	-19.8%
	SANITATION FUND	500	500	-	0.0%
	MUNICIPAL AIRPORT FUND	250	_	(250)	-100.0%
	GOLF COURSE FUND	2,000	4,000	2,000	100.0%
	TOWN & COUNTRY GOLF COURSE	_,555	500	500	100.0%
615	SPORT CENTER FUND	1,000	1,000	-	0.0%
651	FORESTRY FUND	2,000	945	(1,055)	-52.8%
652	MOSQUITO & WEED CONTROL FUND	1,000	1,000	(1,555)	0.0%
	VEHICLES & EQUIPMENT FUND	500	500	_	0.0%
	RADIO & COMMUNICATIONS FUND	5,000	5,000	_	0.0%
	INFORMATION TECHNOLOGY FUND	20,000	30,000	10,000	50.0%
		•	· ·	10,000	0.0%
8/5	COMMUNITY ACCESS TELEVISION	1,450	1,450	20.402	8.9%
CONT	RACTED PROGRAMS	226,978	247,171	20,193	0.9%
	GENERAL FUND	35,000	68,000	33,000	94.3%
202	COMMUNITY DEV BLOCK GRANT FUND	310,907	308,000	(2,907)	-0.9%
211	LIBRARY FUND	567,354	570,000	2,646	0.5%
225	PARK FUND	1,000	1,000	-	0.0%
230	MASS TRANSIT FUND	738,894	766,275	27,381	3.7%
384	TAX INCREMENT-BLOCK 17	- -	9,433	9,433	100.0%
	TAX INCREMENT-AFFORDABLE TOWNH	25,344	32,000	6,656	26.3%
	TAX INCREMENT-MAPLE CT TOWNHOM	· -	15,835	15,835	100.0%
600		11,517	12,093	576	5.0%
601	WASTEWATER TREATMENT FUND	97,142	101,832	4,690	4.8%
603		805,000	875,000	70,000	8.7%
613		10,900	10,900	-	0.0%
651	FORESTRY FUND	8,100	14,000	5,900	72.8%
	MOSQUITO & WEED CONTROL FUND	8,000	8,000	-	0.0%
	VEHICLES & EQUIPMENT FUND	5,000	5,000	_	0.0%
701	VEHICLES & EQUIPMENT FOND	2,624,158	2,797,368	173,210	6.6%
SALES	STAX	<u> </u>	· · ·		-
225	PARK FUND	2,900	2,900	-	0.0%
226	HERITAGE HJEMKOMST CENTER FUND	650	1,055	405	62.3%
613	GOLF COURSE FUND	61,500	61,500	-	0.0%
615	SPORT CENTER FUND	7,000	7,000		0.0%
		72,050	72,455	405	0.6%
MISCE 100	GENERAL FUND	 581,821	527,401	(54,420)	-9.4%
		301,021	24,964	24,964	100.0%
202		-	·	150	100.0%
227	COMSTOCK HOUSE	-	150		
230	MASS TRANSIT FUND	52,815	50,155	(2,660)	-5.0%
601	WASTEWATER TREATMENT FUND	34,950	34,350	(600)	-1.7%
613	GOLF COURSE FUND	5,000	5,000	-	0.0%
705	INFORMATION TECHNOLOGY FUND	25,000	25,000	(20 500)	0.0%
INFRA	STRUCTURE CONSTRUCTION	699,586	667,020	(32,566)	-4.7%
	PERMANENT IMPROVEMENT FUND		200,000	-	0.0%
415		236,085	199,440	(36,645)	-15.5%
	PERMANENT IMPROVEMENT REVOLVING	3,699,617	-	(3,699,617)	-100.0%
		4,135,702	399,440	(3,736,262)	-90.3%
		1,100,102		(0,1.00,202)	

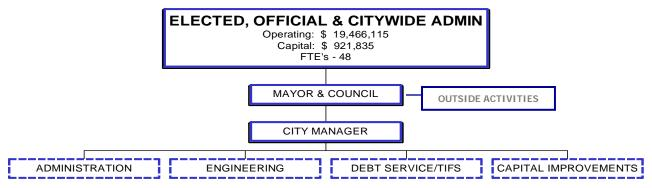
EXPEN	<u>IDITURES</u>	2004 BUDGET	2005 BUDGET	INCREASE (DECREASE)	PERCENT OF CHG
LAND					
239	E D A TAX LEVY FUND	 111,640	109,000	(2,640)	-2.4%
415	CAPITAL IMPROVEMENT FUND	140,000	140,000	-	0.0%
		251,640	249,000	(2,640)	-1.0%
BUILD		<u> </u>			
415		108,000	16,000	(92,000)	-85.2%
603	SANITATION FUND	-	20,000	20,000	100.0%
		108,000	36,000	(72,000)	-66.7%
	OVEMENTS OTHER THAN BLDGS		450.000	(20, 200)	20.49/
415	CAPITAL IMPROVEMENT FUND	<u>190,200</u> 190,200	152,000 152,000	(38,200)	-20.1% -20.1%
MACH	INERY AND EQUIPMENT	190,200	152,000	(30,200)	-20.176
230	MASS TRANSIT FUND	12,000	62,000	50,000	416.7%
415	CAPITAL IMPROVEMENT FUND	63,000	254,500	191,500	304.0%
600		20,000	110,525	90,525	452.6%
601	WASTEWATER TREATMENT FUND	40,000	25,000	(15,000)	-37.5%
603	SANITATION FUND	20,000	190,000	170,000	850.0%
612		28,000	· -	(28,000)	-100.0%
613		· -	42,000	42,000	100.0%
651	FORESTRY FUND	-	157,000	157,000	100.0%
652	MOSQUITO & WEED CONTROL FUND	-	57,200	57,200	100.0%
701	VEHICLES & EQUIPMENT FUND	835,102	858,000	22,898	2.7%
703	RADIO & COMMUNICATIONS FUND	44,000	44,000	-	0.0%
705	INFORMATION TECHNOLOGY FUND	305,524	274,689	(30,835)	-10.1%
875	COMMUNITY ACCESS TELEVISION	62,395		(62,395)	100.0%
		1,430,021	2,074,914	644,893	45.1%
BOND	PRINCIPAL				
301	MUNICIPAL IMPROVEMENT FUND	100,000	105,000	5,000	5.0%
302	MYHA ICE ARENA FUND	35,000	40,000	5,000	14.3%
304		55,000	60,000	5,000	9.1%
305		275,000	285,000	10,000	3.6%
	TAX INCREMENT-URBAN RENEWAL	160,000	155,000	(5,000)	-3.1%
	TIF URBAN RENEW-CONFERENCE CTR	745,000	780,000	35,000	4.7%
	TAX INCREMENT-BROOKDALE MALL	=======================================	100,000	100,000	100.0%
395		75,000	155,000	80,000	106.7%
529		120,000	450,000	(120,000)	-100.0%
530		205,000	150,000	(55,000)	-26.8%
531	SPEC ASSM'T BOND 1994B	70,000	70,000	-	0.0%
	SPEC ASSM'T BOND 1995A	145,000	145,000	-	0.0% 0.0%
533	SPEC ASSM'T BOND 1996C	20,000	20,000	-	0.0%
		160,000	160,000	-	0.0%
	SPEC ASSM'T BOND 1998C SPEC ASSM'T BOND 1999A	125,000 150,000	125,000 145,000	(5,000)	-3.3%
	SPEC ASSMIT BOND 1999A SPEC ASSMIT BOND 2000A	100,000	100,000	(3,000)	0.0%
538		300,000	170,000	(130,000)	-43.3%
539		235,000	315,000	80,000	34.0%
		200,000	175,000	175,000	100.0%
540 541	SPEC ASSMIT BOND 2003B	- -	100,000	100,000	100.0%
601	WASTEWATER TREATMENT FUND	551,244	903,486	352,242	63.9%
	GOLF COURSE FUND	140,000	145,000	5,000	3.6%
		40,000	40,000	-	0.0%
	VEHICLES & EQUIPMENT FUND	60,000	65,000	5,000	8.3%
, , ,		3,866,244	4,508,486	642,242	16.6%

EXPEN	<u>IDITURES</u>	2004 BUDGET	2005 BUDGET	INCREASE (DECREASE)	PERCENT OF CHG
OTHER	R LONG TERM OBLIGATIONS				
	GENERAL FUND	 1,800	1,800	-	0.0%
211	LIBRARY FUND	1,685	1,540	(145)	-8.6%
226	HERITAGE HJEMKOMST CENTER FUND	1,125	1,026	`(99)	-8.8%
385	TAX INCREMENT-OLD ARMORY SITE	32,477	32,815	338	1.0%
612	MUNICIPAL AIRPORT FUND	35,200	35,200	-	0.0%
874	ARMORY FUND	25,000	25,000	-	0.0%
		97,287	97,381	94	0.1%
	INTEREST			(0.770)	=
301	MUNICIPAL IMPROVEMENT FUND	74,145	70,395	(3,750)	-5.1%
	MYHA ICE ARENA FUND	38,288	36,607	(1,681)	-4.4%
	PACTIV FUND	323,673	323,674	1 (2.2.47)	0.0%
	34TH STREET BRIDGE FUND	50,477	47,660	(2,817)	-5.6%
	G.O. DEBT SERVICE FUND	118,926	105,822	(13,104)	-11.0%
386	TAX INCREMENT-URBAN RENEWAL	58,212	51,000	(7,212)	-12.4%
390	TIF URBAN RENEW-CONFERENCE CTR	123,411	106,255	(17,156)	-13.9%
	TAX INCREMENT-BROOKDALE MALL	175,000	175,000	-	0.0%
	TAX INCREMENT-REGENCY/HOLIDAY	506,468	502,064	(4,404)	-0.9%
529	SPEC ASSM'T BOND 1991D	3,660	-	(3,660)	-100.0%
	SPEC ASSM'T BOND 1993A	19,590	10,462	(9,128)	-46.6%
	SPEC ASSM'T BOND 1994B	14,470	10,584	(3,886)	-26.9%
	SPEC ASSM'T BOND 1995A	43,176	36,216	(6,960)	-16.1%
	SPEC ASSM'T BOND 1996C	8,875	7,874	(1,001)	-11.3%
	SPEC ASSM'T BOND 1997B	72,110	64,830	(7,280)	-10.1%
	SPEC ASSM'T BOND 1998C	27,787	22,912	(4,875)	-17.5%
	SPEC ASSM'T BOND 1999A	74,540	67,902	(6,638)	-8.9%
	SPEC ASSM'T BOND 2000A	67,480	62,852	(4,628)	-6.9%
	SPEC ASSM'T BOND 2001E	115,850	107,625	(8,225)	-7.1%
	SPEC ASSM'T BOND 2002B	195,920	189,629	(6,291)	-3.2%
	SPEC ASSM'T BOND 2003B	411,875	547,416	135,541	32.9%
541	SPEC ASSM'T BOND 2003C	=	90,950	90,950	100.0%
601	WASTEWATER TREATMENT FUND	757,673	832,423	74,750	9.9%
613	GOLF COURSE FUND	235,100	227,958	(7,142)	-3.0%
615	SPORT CENTER FUND	19,722	17,782	(1,940)	-9.8%
701	VEHICLES & EQUIPMENT FUND	5,782	3,022	(2,760)	-47.7%
EISCAI	L AGENTS' FEES	3,542,210	3,718,914	176,704	5.0%
301	MUNICIPAL IMPROVEMENT FUND	_	1,500	1,500	100.0%
302	MYHA ICE ARENA FUND	750	750	-	0.0%
303	PACTIV FUND	2,700	2,700	_	0.0%
304	34TH STREET BRIDGE FUND	750	750	_	0.0%
	G.O. DEBT SERVICE FUND	750	750 750	_	0.0%
386	TAX INCREMENT-URBAN RENEWAL	-	1,500	1,500	100.0%
390	TIF URBAN RENEW-CONFERENCE CTR	1,500	1,500	-	0.0%
	TAX INCREMENT-REGENCY/HOLIDAY	1,550	1,550	_	0.0%
	SPEC ASSM'T BOND 1991D	750	-	(750)	-100.0%
	SPEC ASSM'T BOND 1993A	750	750	(700)	0.0%
531	SPEC ASSM'T BOND 1994B	750	750	_	0.0%
	SPEC ASSM'T BOND 1995A	750 750	750 750	_	0.0%
533	SPEC ASSM'T BOND 1995A SPEC ASSM'T BOND 1996C	750 750	750 750	-	0.0%
534	SPEC ASSM'T BOND 1990C SPEC ASSM'T BOND 1997B	600	600	- -	0.0%
535	SPEC ASSMIT BOND 19976 SPEC ASSMIT BOND 1998C	1,125	1,125	-	0.0%
536	SPEC ASSMIT BOND 1999A	1,125 1,125	1,125 1,125	-	0.0%
537		1,125 1,125	1,125 1,125	-	0.0%
538	SPEC ASSMIT BOND 2000A SPEC ASSMIT BOND 2001E	1,125 1,125		-	0.0%
	SPEC ASSMIT BOND 2001E SPEC ASSMIT BOND 2002B		1,125 1,125	-	
539 540	SPEC ASSMIT BOND 2002B SPEC ASSMIT BOND 2003B	1,125 750	1,125 750	-	0.0% 0.0%
540	OI LO AGGINI I BOND 2003B	750	750	-	0.076

EXPEN	<u>IDITURES</u>	2004 BUDGET	2005 BUDGET	INCREASE (DECREASE)	PERCENT OF CHG
541	SPEC ASSM'T BOND 2003C	-	1,125	1,125	100.0%
601	WASTEWATER TREATMENT FUND	3,500	3,500	-	0.0%
613	GOLF COURSE FUND	200	375	175	87.5%
	SPORT CENTER FUND	750	750		0.0%
	VEHICLES & EQUIPMENT FUND	400	400	_	0.0%
701	VEHICLES & EQUITIMENT FOND	23,575	27,125	3,550	15.1%
INTER	FUND TRANSFERS	20,010	27,120	3,330	10.170
100		 437,444	452,850	15,406	3.5%
225	PARK FUND	117,599	257,999	140,400	119.4%
386	TAX INCREMENT-URBAN RENEWAL	869,911	887,755	17,844	2.1%
415	CAPITAL IMPROVEMENT FUND	334,345	176,895	(157,450)	-47.1%
	SPEC ASSM'T BOND 1983D	33,617	33,617	-	0.0%
523	SPEC ASSM'T BOND 1983E	83,993	83,993	-	0.0%
600	STORM WATER FUND	96,250	96,250	-	0.0%
601	WASTEWATER TREATMENT FUND	203,000	191,000	(12,000)	-5.9%
603	SANITATION FUND	359,400	365,530	6,130	1.7%
651	FORESTRY FUND	20,700	21,700	1,000	4.8%
	MOSQUITO & WEED CONTROL FUND	47,140	47,140	-	0.0%
002	mosqsii o a mees oom moe mone	2,603,399	2,614,729	11,330	0.4%
TO RE	SERVES				
100	GENERAL FUND	40,000	540,000	500,000	1250.0%
226	HERITAGE HJEMKOMST CENTER FUND	-	20,000	20,000	100.0%
230	MASS TRANSIT FUND	160,200	-	(160,200)	-100.0%
231	ECONOMIC DEVELOPMENT FUND	195,250	202,750	7,500	3.8%
236	1995 3-2-1 HOUSING PROGRAM FUND	22,350	-	(22,350)	-100.0%
237	1996 3-2-1 HOUSING PROGRAM FUND	24,620	-	(24,620)	-100.0%
383	TAX INCREMENT-PARK SCHOOL	12,060	-	(12,060)	-100.0%
384	TAX INCREMENT-BLOCK 17	13,096	-	(13,096)	-100.0%
386	TAX INCREMENT-URBAN RENEWAL	372,193	206,197	(165,996)	-44.6%
392	TAX INCREMENT-BROOKDALE MALL	96,220	-	(96,220)	-100.0%
395	TAX INCREMENT-REGENCY/HOLIDAY	145,827	346,803	200,976	137.8%
401	PERMANENT IMPROVEMENT FUND	-	150,000	150,000	100.0%
501	SPECIAL ASSESSMENT DEBT SERVICE	8,000	-	(8,000)	-100.0%
519	SPEC ASSM'T BOND 1979B	5,800	-	(5,800)	-100.0%
520	SPEC ASSM'T BOND 1980A	14,500	-	(14,500)	-100.0%
540	SPEC ASSM'T BOND 2003B		97,300	97,300	100.0%
541	SPEC ASSM'T BOND 2003C	-	66,825	66,825	100.0%
542	SPEC ASSMT BOND 2004A	-	400,000	400,000	100.0%
601	WASTEWATER TREATMENT FUND	252,378	-	(252,378)	-100.0%
613	GOLF COURSE FUND	179,300	_	(179,300)	-100.0%
614	TOWN & COUNTRY GOLF COURSE	, -	10,800	10,800	100.0%
615	SPORT CENTER FUND	370,700	, <u> </u>	(370,700)	-100.0%
651	FORESTRY FUND	15,451	_	(15,451)	-100.0%
701	VEHICLES & EQUIPMENT FUND	-,	33,878	33,878	100.0%
		1,927,945	2,074,553	146,608	7.6%
	TOTAL EXPENDITURES	45,474,389	44,180,994	(1,293,395)	-2.8%

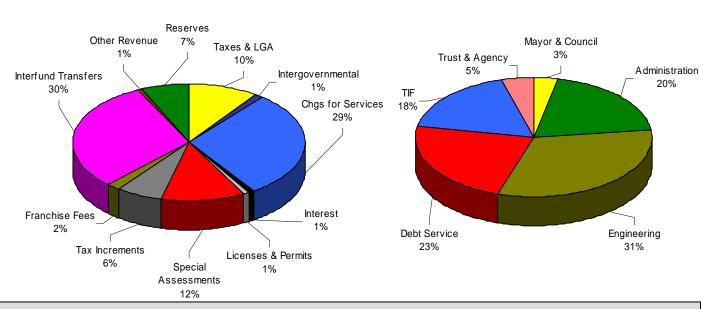


ELECTED, OFFICIAL & CITYWIDE ADMINISTRATION



FINANCING PLAN

PROGRAM ALLOCATION



MISSION STATEMENT – It is the mission of the Elected, Official and Citywide Administration to assist the Mayor & Council in formulation of good public policy, to recommend cost effective alternatives, to implement adopted policies, and to exercise general management, financial accountability and short- and long- range planning, design and construction for the provision of quality municipal services to the citizens, residents and businesses of Moorhead.

A blueprint for Moorhead ...





ELECTED, OFFICIAL & CITYWIDE ADMINISTRATION (continued)

HIGHLIGHTS: 2004 has seen a continuation of strong local economic growth and community development, highlighted by a banner year in new housing starts and the first businesses locating in Moorhead's newly-designated JOBZ/business park. These successes have come despite austere fiscal times locally, a state legislative impasse, and an increasingly onerous regulatory environment being imposed on municipal services.



The Elected, Official and Citywide Administrative efforts of the City of Moorhead remain focused on the provision of efficient, quality municipal services to a growing and diversifying community.

Highlights of the *Proposed* 2005 Budget include:

- Pursuing federal funding for key transportation and transit projects, as well as federal approval for the City's Comprehensive Railroad Safety Project;
- Advancing state legislative efforts for bonding and economic development legislation and for avoiding further cuts to Local Government Aid;
- Completing major infrastructure improvements and redevelopment projects necessary for continued economic expansion and revitalization of Moorhead's neighborhoods, downtown, and business centers;
- Implementing the City's updated Comprehensive Plan and related ordinances;
- · Continuing financial support to valued community agencies and activities; and
- Providing quality health care and compensation for City employees, based upon existing contracts and the soon-completed Classification/Compensation study.



A blueprint for Moorhead ...





ELECTED, OFFICIAL & CITYWIDE ADMINISTRATION (continued)

MAJOR CHALLENGES: The overall *Proposed* 2005 Budget represents a significantly different challenge than that of the previous two years: No looming personnel or budgetary reductions; no major increases in taxes or fees, no required retrenchment of quality municipal services. Rather, the *Proposed* 2005 Budget includes modest increases in resources available to fund City services for a growing community.

However, areas of concern exist where available and budgeted resources may be proving only partially adequate in fully addressing some of the most vexing community issues. Among these are the following:

Major Infrastructure Projects – Projects underway include; completion of Sanitation/Sewer Interceptor and storm water improvement projects, new plat approvals and master planning for new development and permits, and construction of Railroad Safety improvements. Projects underway but lacking full funding include; the 20th/21st Street underpass and the 34th St. & I-94 interchanges. Looming issues include; implementation of new assessment policies and addressing needed funding for street/roadway maintenance, likely changes in environmental regulations for storm water and waste water treatment, and pending changes in the Army Corps of Engineer's Flood Plain planning.



 Economic Development – Moorhead's most powerful new tool, the JOBZ program, it already almost one year old, meaning only 11-years of benefits remain for participating businesses. A strong marketing campaign seems warranted if the City is to take full advantage of this opportunity to develop primary sector employment and business.





ELECTED, OFFICIAL & CITYWIDE ADMINISTRATION (continued)

- Neighborhood Revitalization Needed area park improvements are budgeted and underway, including new equipment and facility repairs. However, major capital improvements for existing facilities and fit-ups for new and underutilized parks are largely unfunded at this time.
- Similarly, a new property maintenance code and improved enforcement scheme is currently planned. However, reductions





in federal (CDBG) and state (MHFA) funding continue to severely limit resources available for revitalization and housing assistance efforts.

 Resources available for commercial revitalization remains similarly limited, particularly with respect to new code updates and environmental clean-up.

Although not specifically included in the *Proposed* 2005 Budget, suggested additional budgetary and organizational steps on these three issues are being formulated for Mayor & Council consideration, perhaps even prior to final action on the 2005 Budget.

FUTURE ISSUES: With both immediate and long-term opportunities and challenges facing the community, the Elected, Official and Citywide Administrative functions of the City of Moorhead continue to develop long-term strategies to address operational, capital and programmatic objectives. A few such long-range challenges, highlighted on the following page are: Sustainable Development, Revenue Diversification, and Downtown and Corridor Redevelopment.

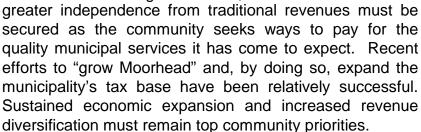


ELECTED, OFFICIAL & CITYWIDE ADMINISTRATION (continued)

Sustainable Development - What lies beyond the housing boom of today in terms of sustainable and substantive development? Economic diversification and quality job creation will remain at the forefront of community discourse, with issues of quality of life, environmental stewardship and natural resource management — including water supply — playing increasingly important parts in this discussion.



Revenue Diversification – With drastic and permanent reductions in State aid to local governments,



Downtown and Corridor Redevelopment - Downtown Moorhead redevelopment is well underway and remains integral to the City's overall revitalization efforts. State (DEED and MPCA) and federal (EPA Brownfields) funding has helped bridge the gap formed between existing blighted and contaminated areas and viable private-sector redevelopment. Efforts to form viable Central City, EasTen, and 7th Ave/8th St corridor visions continue following adoption of the updated Comprehensive Plan.







CITY OF MOORHEAD 2005 BUDGET SUPPLEMENTAL BUDGET REQUESTS

08/18/04 3:09 PM

PREPARED BY HANSON / SOPP

ACCOUNT	DESCRIPTION	FUNDING SOURCE	AMOUNT REQUESTED	MANAGER PROPOSAL
14411114	ENGINEERING	areas.		
A100-430-00-43100	Traffic Studies for sign & signal requests	Gen Operating	10,000	10,000
A100-430-00-45400	GPS Equipment for Survey Crew	CI	16,000	16,000
A100-430-00-41040	Temporary Employees Regular	Gen Operating	7,500	7,500
A100-430-00-41050	Temporary Employees Overtime	Gen Operating	5,000	5,000
A100-430-00-43100	2005 Digital Imagary Arial Photos & Update Building Footprint Digitizing	CI	32,000	32,000
ger er Karat		10 (10 (10 (10 (10 (10 (10 (10 (10 (10 (
A600-494-00-45400	Machinery & Equipment: AEBI Terratrac TT75 Tractor with 74" flail mower, Zaugg 80" snowblower	Storm Water Reserves	90,525	90,525

CITY OF MOORHEAD 2004 - 2005 ADOPTED BUDGET COMPARISON ELECTED, OFFICIALS & CITYWIDE ADMINISTRATION

		2004	2005	INCREASE
Acct#	·	BUDGET	BUDGET	(DECREASE)
	Mayor & Council Division:			
A100-411-10	Mayor & Council	386,472	348,350	(38,122)
A100-411-15	Programs, Services, Actv.	297,624	165,620	(132,004)
A100-411-10	Unallocated/Council Discretionary	219,106	185,096	(34,010)
		903,202	699,066	(204,136)
	Administrative Division:			
A100-413 - 20	City Manager	354,752	462,190	107,438
A100-414-00	City Clerk	138,729	96,500	(42,229)
A100-414-10	Elections & Voters	28,825	19,720	(9,105)
A100-415-30	Finance	702,978	1,323,138	620,160
A100-416-10	Legal	266,500	266,500	-
A100-418-10	Human Resources	239,326	251,392	12,066
A100-418-15	Labor Relations	21,690	21,690	-
A100-419-40	General Government	6,000	6,000	-
A211 Fund	Library	679,200	700,508	21,308
A705 Fund	Information Technology	834,320	816,914	(17,406)
A710 Fund	Self Insurance	38,000	38,000	
		3,310,320	4,002,552	692,232
	Engineering Division:			
A100-431-00	Engineering	824,245	835,524	11,279
A600 Fund	Storm Water	793,231	885,387	92,156
A601 Fund	Wastewater Treatment	4,529,404	4,742,424	213,020
		6,146,880	6,463,335	316,455
	Debt Service:			
	Debt Service	3,917,427	4,671,195	753,768
	7 1 1 1 1 1 1 1 1 1 1 1 1 1 1 1 1 1 1 1			
	Tax Increment Districts:	2 412 260	3,559,707	146,438
	Tax Increment Districts	3,413,269	3,559,707	140,430
	Trust & Agency:			
874 Fund	Armory	25,000	25,000	-
A875 Fund	MCAT	108,395	45,260	(63,135)
		133,395	70,260	(63,135)
	Capital: *			
A401 Fund	Permanent Improvement	200,000	350,000	150,000
A415-400-00	CI - Administration	710,430	523,835	(186,595)
A415-430-00	CI - Engineering	11,000	48,000	37,000
A551 Fund	McCara Ind Park Expansion	3,699,617	-	(3,699,617)
·	, a an arrange and an a rrange and a	4,621,047	921,835	(3,699,212)
	Total Administration Department	22,445,540	20,387,950	(2,057,590)

CITY OF MOORHEAD FINAL 2005 BUDGET ADMINISTRATION DEPARTMENT

Account	Description	2004 BUDGET	2005 BUDGET	INCREASE (DECREASE)	% CHG
A100-411-10-36302	INTERGOVERNMENTL RETREAT REGIS	1,500	1,500	-	_
A100-414-00-32110	LIQUOR LICENSE	111,550	126,450	14,900	13.4%
A100-414-00-32170	ESTABLISHMENT COIN OPERATED LI	600	500	(100)	-16.7%
A100-414-00-32171	VENDOR COIN OPERATED LICENSE	100	100	-	-
A100-414-00-32180	TAXI CAB LICENSE	50	100	50	100.0%
A100-414-00-32181	USED CAR LICENSE	980	1,080	100	10.2%
A100-414-00-32183	CIGARETTE LICENSE	5,000	4,900	(100)	-2.0%
A100-414-00-32185	OTHER LICENSE	1,900	2,000	100	5.3%
A100-414-00-32260	SPECIAL EVENT PERMIT	420	300	(120)	-28.6%
A100-414-10-33630	ISD #152 - ELECTION REIMB	-	6,000	6,000	-
A100-415-30-31010	AD VALOREM TAXES	2,712,560	3,324,243	611,683	22.6%
A100-415-30-31810	CABLE ONE FRANCHISE FEES	65,605	65,600	(5)	0.0%
A100-415-30-31815	N S P FRANCHISE FEES	350,000	350,000	-	•
A100-415-30-33401	LOCAL GOVERNMENT AID	3,758,617	3,572,805	(185,812)	- 4.9%
A100-415-30-33404	STATE - PERA AID	15,060	15,060	-	-
A100-415-30-33406	NEW CONSTR LOW INCOME HSG AID	6,592	6,592	-	-
A100-415-30-34105	SALE OF MAPS AND PUBLICATIONS	750	750	-	-
A100-415-30-34110	COMMISSION ON TELEPHONE	200	200	-	-
A100-415-30-36210	INTEREST EARNINGS	130,000	50,000	(80,000)	-61.5%
A100-415-30-36220	RENTAL OF CITY PROPERTY	3,800	3,800	-	-
A100-415-30-36221	RENTAL - LARL	18,000	18,000	-	-
A100-415-30-36291	SALE OF EQUIPMENT	1,000	1,000	-	-
A100-415-30-39202	TRANSFER-ELECTRIC	3,272,000	3,484,000	212,000	6.5%
A100-415-30-39203	TRANSFER-WATER	229,000	245,000	16,000	7.0%
A100-415-30-39204	TRANSFER-WWT	191,000	191,000	-	-
A100-415-30-39205	TRANSFER-STORM WATER UTILITY	38,000	38,000	•	-
A100-415-30-39206	TRANSFER-SANITATION	359,400	365,530	6,130	1.7%
A100-415-30-39207	TRANSFER-PEST CONTROL	47,140	47,140	-	-
A100-415-30-39208	TRANSFER-FORESTRY	20,700	21,700	1,000	4.8%
A100-416-10-34131	LEGAL SERVICES-BARNESVL/DILWOR	35,000	35,000	-	-
A100-430-00-32263	SIDEWALK & DRIVEWAY PERMITS	1,000	1,000	-	-
A100-430-00-32264	STREET CUTTING PERMITS	35,000	35,000	-	-
A100-430-00-33160	FEDERAL - MCCARA EXPANSION	21,383	-	(21,383)	-100.0%
A100-430-00-34120	PLANS & SPECS	5,000	5,000	-	-
A100-430-00-34305	ENGINEERING SERVICES-PI FUND	15,000	15,000	-	-
A100-430-00-34306	ENGINEERING SERVICES-PIR FUND	400,000	400,000	-	-
	GENERAL FUND REVENUES	11,853,907	12,434,350	580,443	4.9%
A100-411-10-41010	FULL-TIME EMPLOYEES-REGULAR	93,501	95,352	1,851	2.0%
A100-411-10-41210	PERA CONTRIBUTIONS	3,304	3,400	96	2.9%
A100-411-10-41220	FICA CONTRIBUTIONS	7,145	7,300	155	2.2%
A100-411-10-41330	LIFE INSURANCE	192	192	-	-
A100-411-10-41510	WORKER'S COMPENSATION	378	400	22	5.8%

Account	Description	2004 BUDGET	2005 BUDGET	INCREASE (DECREASE)	_% CHG_
A100-411-10-42080	OFFICE SUPPLIES	1,500	2,000	500	33.3%
A100-411-10-42190	OPERATING SUPPLIES	250	426	176	70.4%
A100-411-10-43090	ELECTRONIC DATA PROCESSING	2,430	2,430	-	-
A100-411-10-43210	TELEPHONE SERVICES	1,000	1,500	500	50.0%
A100-411-10-43540	PRINTING	30,000	32,000	2,000	6.7%
A100-411-10-43610	GENERAL LIABILITY	1,660	2,180	520	31.3%
A100-411-10-44040	MACH & EQUIP-REPAIR & MTCE	50	50	-	-
A100-411-10-44330	DUES AND SUBSCRIPTIONS	77,912	78,000	88	0.1%
A100-411-10-44341	STRATEGIC PLANNING	7,500	7,500	-	-
A100-411-10-44370	TRAVEL, TRAINING, CONFERENCES	19,250	20,000	750	3.9%
A100-411-10-44380	LOBBYING	136,500	136,500	-	-
A100-411-10-44381	UNALLOCATED/DISCRETIONARY	219,106	140,316	(78,790)	-36.0%
A100-411-10-44385	VOUCHERED COUNCIL EXPENSE	2,700	2,700	-	-
A100-411-10-44390	MAYORS CONTINGENT	1,200	1,200	-	-
	MAYOR AND COUNCIL EXPENDITURES	605,578	533,446	(72,132)	-11.9%
A100-411-15-44305	HUMANE SOCIETY	1,200	1,240	40	3.3%
A100-411-15-44306	MOORHEAD HEALTHY COMMUNITY INI	25,000	25,750	750	3.0%
A100-411-15-44308	WEST CENTRAL INITIATIVE	15,000	15,000	-	-
A100-411-15-44309	INTERGOVERNMENTAL RETREAT	950	950	-	-
A100-411-15-44310	LAKE AGASSIZ ARTS COUNCIL	22,000	22,660	660	3.0%
A100-411-15-44315	RIVER KEEPERS	900	930	30	3.3%
A100-411-15-44317	BEAUTIFICATION PROGRAM	1,500	1,550	50	3.3%
A100-411-15-44318	COMMERCE YOUTH LEADERSHIP	450	460	10	2.2%
A100-411-15-44320	SCANDINAVIAN FEST MAYOR RECEPT	1,700	1,750	50	2.9%
A100-411-15-44325	SCANDINAVIAN HJEMKOMST FESTIVA	3,000	3,090	90	3.0%
A100-411-15-44330	VOLUNTEER RECOGNITION PROGRAM	2,500	2,500	-	-
A100-411-15-44335	CITY AWARDS RECOGNITION	3,500	3,500	-	-
A100-411-15-44340	EMPLOYEE RECOGNITION PROGRAM	1,000	1,000	-	-
A100-411-15-44350	FM WATER TASK FORCE	1,500	1,550	50	3.3%
A100-411-15-44355	CULTURAL DIVERSITY	13,000	13,390	390	3.0%
A100-411-15-44360	MSU JULY 4TH CELEBRATION	7,500	7,730	230	3.1%
A100-411-15-44380	CITY MARKETING	5,000	5,000	-	-
A100-411-15-44393	VALLEY WATER RESCUE	7,980	8,220	240	3.0%
A100-411-15-47202	TRANSFER - AIRPORT FUND	33,650	49,350	15,700	46.7%
A100-411-15-47206	TRANSFER - H H I C	150,294	•	(150,294)	-100.0%
。1967年,1967年,1967年,1967年,1967年,1967年,1967年,1967年,1967年,1967年,1967年,1967年,1967年,1967年,1967年,1967年,1967年,1967年,1	PROGS, SERVICES & ACTIVITIES EXPEN	DITURES 297,624	165,620	(132,004)	-44,4%
A100-413-20-41010	FULL-TIME EMPLOYEES-REGULAR	198,570	257,325	58,755	29.6%
A100-413-20-41040	TEMPORARY EMPLOYEES-REGULAR	33,800	33,800	-	-
A100-413-20-41210	PERA CONTRIBUTIONS	10,980	17,009	6,029	54.9%
A100-413-20-41220	FICA CONTRIBUTIONS	18,027	23,669	5,642	31.3%
A100-413-20-41310	HEALTH INSURANCE	14,460	28,894	14,434	99.8%
A100-413-20-41330	LIFE INSURANCE	216	264	48	22.2%
A100-413-20-41510	WORKER'S COMPENSATION	2,068	2,256	188	9.1%
A100-413-20-42020	DUPLICATING & COPYING	2,500	2,500	-	-
A100-413-20-42080	OFFICE SUPPLIES	1,500	1,500	-	-

Account	Description	2004 BUDGET	2005 BUDGET	INCREASE (DECREASE)	% CHG
A100-413-20-42190	OPERATING SUPPLIES	1,500	1,500	-	-
A100-413-20-43090	ELECTRONIC DATA PROCESSING	13,610	36,162	22,552	165.7%
A100-413-20-43100	PROFESSIONAL SERVICES	100	100	-	-
A100-413-20-43210	TELEPHONE SERVICES	2,000	2,000	-	-
A100-413-20-43220	POSTAGE	1,600	1,600	-	-
A100-413-20-43344	AUTOMOBILE ALLOWANCE	7,200	7,200	-	-
A100-413-20-43345	MILEAGE	20	20	-	-
A100-413-20-43540	PRINTING	12,000	12,000	-	-
A100-413-20-43610	GENERAL LIABILITY	2,080	1,870	(210)	-10.1%
A100-413-20-44040	MACH & EQUIP-REPAIR & MTCE	100	100	-	-
A100-413-20-44330	DUES AND SUBSCRIPTIONS	5,991	5,991	•	-
A100-413-20-44340	ECONOMIES, EFFICIENCIES & INOV	7,500	7,500	-	-
A100-413-20-44342	STRATEGIC ECONOMIC DEVELOPMENT	2,000	3,000	1,000	50.0%
A100-413-20-44343	CITYWIDE RECOGNITION & AWARDS	2,500	2,500	-	-
A100-413-20-44370	TRAVEL, TRAINING, CONFERENCES	9,430	9,430	-	-
A100-413-20-44380	CITY MANAGER CONTINGENT	2,000	3,000	1,000	50.0%
A100-413-20-44385	CHARTER COMMISSION	3,000	1,000	(2,000)	-66.7%
	CITY MANAGER EXPENDITURES	354,752	462,190	107,438	30.3%
A100-414-00-41010	FULL-TIME EMPLOYEES-REGULAR	85,880	48,238	(37,642)	-43.8%
A100-414-00-41020	FULL-TIME EMPLOYEES-OVERTIME	-	300	300	-
A100-414-00-41210	PERA CONTRIBUTIONS	4,748	2,784	(1,964)	-41.4%
A100-414-00-41220	FICA CONTRIBUTIONS	6,567	3,852	(2,715)	-41.3%
A100-414-00-41310	HEALTH INSURANCE	6,840	3,732	(3,108)	-45.4%
A100-414-00-41330	LIFE INSURANCE	96	72	(24)	-25.0%
A100-414-00-41510	WORKER'S COMPENSATION	368	256	(112)	-30.4%
A100-414-00-42020	DUPLICATING & COPYING	4,000	4,000	-	-
A100-414-00-42080	OFFICE SUPPLIES	800	800	-	-
A100-414-00-42190	OPERATING SUPPLIES	400	400	-	-
A100-414-00-42400	SMALL TOOLS & MINOR EQUIPMENT	100	100	-	-
A100-414-00-43090	ELECTRONIC DATA PROCESSING	16,080	19,296	3,216	20.0%
A100-414-00-43100	PROFESSIONAL SERVICES	5,000	4,500	(500)	-10.0%
A100-414-00-43210	TELEPHONE SERVICES	1,000	1,000	-	•
A100-414-00-43220	POSTAGE	1,000	1,000	-	-
A100-414-00-43540	PRINTING	1,000	1,000	-	-
A100-414-00-43610	GENERAL LIABILITY	1,230	870	(360)	-29.3%
A100-414-00-44040	MACH & EQUIP-REPAIR & MTCE	550	700	150	27.3%
A100-414-00-44180	RENTALS	1,500	1,500	-	-
A100-414-00-44330	DUES AND SUBSCRIPTIONS	400	500	100	25.0%
A100-414-00-44370	TRAVEL, TRAINING, CONFERENCES	1,170	1,600	430	36.8%
	CITY CLERK EXPENDITURES	138,729	96,500	(42,229)	-30.4%
	OFFICE SUPPLIES	300 24,026	5,400 9,500	5,100 (14,526)	1700.0% -60.5%
	PROFESSIONAL SERVICES	790	9,500	(14,526)	1.3%
	PRECINCTS SITES	30	20	(10)	-33.3%
A100-414-10-43345				• •	-33.3 <i>%</i> 8.7%
A100-414-10-44040	MACH & EQUIP-REPAIR & MTCE	3,679	4,000	321	0.7%

Account	Description	2004 BUDGET	2005 BUDGET	INCREASE (DECREASE)	% CHG
The Transfer of the State of th	ELECTIONS EXPENDITURES	28,825	19,720	(9,105)	-31.6%
A100-415-30-4101	0 FULL-TIME EMPLOYEES-REGULAR	259,341	254,738	(4,603)	-1.8%
A100-415-30-4121	0 PERA CONTRIBUTIONS	14,338	14,084	(254)	-1.8%
A100-415-30-4122	0 FICA CONTRIBUTIONS	19,833	19,482	(351)	-1 .8%
A100-415-30-4131	0 HEALTH INSURANCE	18,000	19,860	1,860	10.3%
A100-415-30-4133	0 LIFE INSURANCE	264	264	-	-
A100-415-30-4151	0 WORKER'S COMPENSATION	1,112	1,296	184	16.5%
A100-415-30-4202	0 DUPLICATING & COPYING	1,100	1,200	100	9.1%
A100-415-30-4208	0 OFFICE SUPPLIES	3,870	4,000	130	3.4%
A100-415-30-4219	0 OPERATING SUPPLIES	650	700	50	7.7%
A100-415-30-4301	0 AUDITING AND ACCOUNTING FEES	24,415	21,000	(3,415)	-14.0%
A100-415-30-4309	0 ELECTRONIC DATA PROCESSING	19,100	28,944	9,844	51.5%
A100-415-30-4321	0 TELEPHONE SERVICES	2,500	3,000	500	20.0%
A100-415-30-4322	0 POSTAGE	5,000	5,500	500	10.0%
A100-415-30-4354	0 PRINTING	1,490	1,500	10	0.7%
A100-415-30-4361	0 GENERAL LIABILITY	3,990	1,870	(2,120)	-53.1%
A100-415-30-4433	0 DUES AND SUBSCRIPTIONS	645	700	55	8.5%
A100-415-30-4437	0 TRAVEL, TRAINING, CONFERENCES	4,530	5,000	470	10.4%
A100-415-30-4720	1 TRANSFER TO CI	250,000	250,000	-	-
A100-415-30-4720	2 TRANSFER TO PI - ADV FOR 4TH S	-	150,000	150,000	-
A100-415-30-4999	9 TO RESERVES	40,000	540,000	500,000	1250.0%
	FINANCE EXPENDITURES	670,178	1,323,138	652,960	97.4%
A100-416-10-4310	0 PROFESSIONAL SERVICES	266,500	266,500	- 	- 745 (388) 456
	LEGAL EXPENDITURES	266,500	266,500	(0.004)	4.00
	0 FULL-TIME EMPLOYEES-REGULAR	146,888	144,287	(2,601)	-1.8%
	0 PERA CONTRIBUTIONS	8,122	7,977	(145)	-1.8%
	0 FICA CONTRIBUTIONS	11,235	11,035	(200)	-1.8%
	0 HEALTH INSURANCE	10,260	11,196	936	9.1%
	0 LIFE INSURANCE	120	120	-	- 40/
	0 WORKER'S COMPENSATION	631	1,042	411	65.1%
	0 DUPLICATING & COPYING	1,000	1,000	-	-
	0 OFFICE SUPPLIES	4,300	4,300	-	-
	0 OPERATING SUPPLIES	150	150	40.206	476 40/
	0 ELECTRONIC DATA PROCESSING	6,990	19,296	12,306	176.1%
	0 PROFESSIONAL SERVICES	12,860	14,000	1,140	8.9%
	5 EMPLOYEE ASSISTANCE	14,850	14,250	(600)	-4.0%
	0 TELEPHONE SERVICES	900	900	-	-
A100-418-10-4322		3,000	3,000	-	-
A100-418-10-4354		5,000	5,000	(220)	_1/ 00/
	0 GENERAL LIABILITY	1,490	1,270	(220)	- 14.8%
	0 MACH & EQUIP-REPAIR & MTCE	100	100	-	-
A100-418-10-4418		200	200	1 020	45.3%
	0 DUES AND SUBSCRIPTIONS	2,295	3,334	1,039	40.5%
	0 TRAVEL, TRAINING, CONFERENCES	7,120	7,120	-	•
A100-418-10-4438	0 WELLNESS PROGRAMS	1,815	1,815	-	-

Account	Description	2004 BUDGET	2005 BUDGET	INCREASE (DECREASE)	% CHG
	HUMAN RESOURCES EXPENDITURES	239,326	251,392	12,066	5.0%
A100-418-15-431	00 PROFESSIONAL SERVICES	18,100	18,100	-	
A100-418-15-443	30 DUES AND SUBSCRIPTIONS	690	690	-	-
A100-418-15-443	70 TRAVEL, TRAINING, CONFERENCES	2,900	2,900		-
	LABOR RELATIONS EXPENDITURES	21,690	21,690	1 1 1 1 1 1 1 1 1 1 1 1 1 1 1 1 1 1 1	•
A100-419-40-420	31 OFFICE SUPPLIES - SUPPLY ROOM	6,000	6,000	-	-
	GENERAL GOVERNMENT BUILDING EXPENDITURES	6,000	6,000		
A100-430-00-410	10 FULL-TIME EMPLOYEES-REGULAR	526,444	492,409	(34,035)	-6.5%
A100-430-00-410	20 FULL-TIME EMPLOYEES-OVERTIME	10,500	16,977	6,477	61.7%
A100-430-00-410	10 TEMPORARY EMPLOYEES-REGULAR	16,065	23,565	7,500	46.7%
A100-430-00-410	50 TEMPORARY EMPLOYEES-OVERTIME	-	5,000	5,000	-
A100-430-00-412	10 PERA CONTRIBUTIONS	29,686	27,225	(2,461)	-8.3%
A100-430-00-412	20 FICA CONTRIBUTIONS	42,292	37,657	(4,635)	-11.0%
A100-430-00-413	10 HEALTH INSURANCE	41,820	44,298	2,478	5.9%
A100-430-00-413	30 LIFE INSURANCE	504	396	(108)	-21.4%
A100-430-00-415	10 WORKER'S COMPENSATION	5,667	4,374	(1,293)	-22.8%
A100-430-00-420	20 DUPLICATING & COPYING	2,000	3,000	1,000	50.0%
A100-430-00-420	30 OFFICE SUPPLIES	2,000	2,500	500	25.0%
A100-430-00-421	20 MOTOR FUELS	1,700	2,500	800	47.1%
A100-430-00-421	90 OPERATING SUPPLIES	8,390	8,390	-	-
A100-430-00-424	00 SMALL TOOLS & MINOR EQUIPMENT	12,192	12,192	-	-
A100-430-00-430	30 ENGINEERING FEES	2,500	2,500	-	-
A100-430-00-430	90 ELECTRONIC DATA PROCESSING	47,170	62,712	15,542	32.9%
A100-430-00-431	00 PROFESSIONAL SERVICES	47,000	60,449	13,449	28.6%
A100-430-00-432	10 TELEPHONE SERVICES	5,000	5,000	-	-
A100-430-00-432	20 POSTAGE	-	1,000	1,000	-
A100-430-00-433	45 MILEAGE	1,700	1,700	-	-
A100-430-00-435	40 PRINTING	500	500	•	-
A100-430-00-436	10 GENERAL LIABILITY	5,070	4,370	(700)	-13.8%
A100-430-00-436	30 AUTOMOBILE INSURANCE	810	1,100	290	35.8%
A100-430-00-440	40 MACH & EQUIP-REPAIR & MTCE	2,100	2,100	-	-
A100-430-00-441	90 CITY EQUIPMENT RENTAL	3,480	3,480	-	•
A100-430-00-441	95 CITY RADIO SYSTEM RENTAL	1,650	1,650	-	-
A100-430-00-443	30 DUES AND SUBSCRIPTIONS	1,405	1,880	475	33.8%
A100-430-00-443	70 TRAVEL, TRAINING, CONFERENCES	6,600	6,600	-	-
	ENGINEERING EXPENDITURES	824,245	835,524	11,279	1.4%
A100-492-00-436	10 GENERAL LIABILITY	32,800	-	(32,800)	-100.0%
	UNALLOCATED EXPENDITURES	32,800		(32,800)	-100.0%
A211-455-09-334	01 LOCAL GOVERNMENT AID	679,200	699,508	20,308	3.0%
A211-455-09-362	10 INTEREST EARNINGS	-	1,000	1,000	•
	LIBRARY REVENUES	679,200	700,508	21,308	3.1%
A211-455-09-410	10 FULL-TIME EMPLOYEES-REGULAR	28,974	29,078	104	0.4%
A211-455-09-410	20 FULL-TIME EMPLOYEES-OVERTIME	250	250	-	-
A211-455-09-412	10 PERA CONTRIBUTIONS	1,602	1,608	6	0.4%
A211-455-09-412	20 FICA CONTRIBUTIONS	2,216	2,223	7	0.3%

Account	Description	2004 BUDGET	2005 BUDGET	INCREASE (DECREASE)	% CHG
A211-455-09-41310	HEALTH INSURANCE	4,320	4,932	612	14.2%
A211-455-09-41330	LIFE INSURANCE	12	12	-	-
A211-455-09-41510	WORKER'S COMPENSATION	321	1,192	871	271.3%
A211-455-09-42120	MOTOR FUELS	50	50	-	-
A211-455-09-42190	OPERATING SUPPLIES	3,500	4,500	1,000	28.6%
A211-455-09-42400	SMALL TOOLS & MINOR EQUIPMENT	300	300	-	-
A211-455-09-43076	PAYMENTS TO COUNTY TREASURER	133	133	•	-
A211-455-09-43100	PROFESSIONAL SERVICES	600	600	-	-
A211-455-09-43610	GENERAL LIABILITY	4,060	4,390	330	8.1%
A211-455-09-43860	UTILITIES	40,000	46,000	6,000	15.0%
A211-455-09-44010	BUILDING-REPAIR & MAINTENANCE	20,923	28,300	7,377	35.3%
A211-455-09-44030	IMPROVEMENTS OTHER THAN BLDGS	2,500	5,000	2,500	100.0%
A211-455-09-44040	MACH & EQUIP-REPAIR & MTCE	400	400	-	-
A211-455-09-44385	LARL	567,354	570,000	2,646	0.5%
A211-455-09-46120	LONG TERM OBLIGATION-ENERGY LO	1,685	1,540	(145)	-8.6%
	LIBRARY EXPENDITURES	679,200	700,508	21,308	3:1%
A301-470-00-39203	TRANSFER-CAPITAL IMPROVEMENT	174,145	176,895	2,750	1.6%
	MUNICIPAL IMPROVEMENT REVENUES	174,145	176,895	2,750	1.6%
A301-470-00-46010	BOND PRINCIPAL	100,000	105,000	5,000	5.0%
A301-470-00-46110	BOND INTEREST	74,145	70,395	(3,750)	-5.1%
A301-470-00-46200	FISCAL AGENTS' FEES	-	1,500	1,500	
	MUNICIPAL IMPROVEMENT EXPENDITURES	174,145	176,895	2,750	1.6%
A302-470-00-36285	MYHA - MIGHTY DUCKS ARENA	74,038	77,357	3,319	4.5%
	MYHA ICE ARENA REVENUES	74,038	77,357	-3,319	4.5%
A302-470-00-46010	BOND PRINCIPAL	35,000	40,000	5,000	14.3%
A302-470-00-46110	BOND INTEREST	38,288	36,607	(1,681)	-4.4%
A302-470-00-46200	FISCAL AGENTS' FEES	750	750	-	-
	MYHA ICE ARENA EXPENDITURES	74,038	77,357	3,319	4.5%
A303-470-00-36210	INTEREST EARNINGS	100,000	-	(100,000)	-100.0%
A303-470-00-39999	FROM RESERVES	226,373	326,374	100,001	44.2%
	PACTIV REVENUES	326,373	326,374	Both and American	0.0%
A303-470-00-46110	BOND INTEREST	323,673	323,674	1	0.0%
A303-470-00-46200	FISCAL AGENTS' FEES	2,700	2,700	-	
	PACTIV EXPENDITURES	326,373	326,374	1	0.0%
A304-470-00-33610	COUNTY GRANTS & AIDS	106,227	108,410	2,183	2.1%
	34TH STREET BRIDGE REVENUES	106,227	108,410	2,183	2.1%
A304-470-00-46010	BOND PRINCIPAL	55,000	60,000	5,000	9.1%
A304-470-00-46110	BOND INTEREST	50,477	47,660	(2,817)	-5.6%
A304-470-00-46200	FISCAL AGENTS' FEES	750	750		<u>-</u>
	34TH STREET BRIDGE EXPENDITURES	106,227	108,410	2,183	2.1%
A305-470-00-31010	AD VALOREM TAXES	394,676	-	(394,676)	-100.0%
A305-470-00-33401	LOCAL GOVERNMENT AID	•	391,572	391,572	er eguister und Manne er en en er
	G.O. DEBT SERVICE REVENUES	394,676	391,572	(3,104)	-0.8%
A305-470-00-46010	BOND PRINCIPAL	275,000	285,000	10,000	3.6%
A305-470-00-46110	BOND INTEREST	118,926	105,822	(13,104)	-11.0%

Account	Description	2004 BUDGET	2005 BUDGET	INCREASE (DECREASE)	% CHG
A305-470-00-46200	FISCAL AGENTS' FEES	750	750	-	-
	G.O. DEBT SERVICE EXPENDITURES	394,676	391,572	(3,104)	-0.8%
A383-470-00-31045	DISPARITY CREDIT - 3A & 3B	8,270	-	(8,270)	-100.0%
A383-470-00-31050	TAX INCREMENTS	3,790	-	(3,790)	-100.0%
153E 1,25ac	TAX INCREMENT-PARK SCHOOL REVENUES	12,060	r sulface	(12,060)	-100.0%
A383-470-00-49999	TO RESERVES	12,060	•	(12,060)	-100.0%
	TAX INCREMENT-PARK SCHOOL EXPENDITURES	12,060		(12,060)	-100.0%
A384-470-00-31040	DISPARITY CREDIT	-	6,790	6,790	-
A384-470-00-31045	DISPARITY CREDIT - 3A & 3B	6,166	2,388	(3,778)	-61.3%
A384-470-00-31050	TAX INCREMENTS	6,930	255	(6,675)	-96.3%
	TAX INCREMENT-BLOCK:17 REVENUES	13,096	9,433	(3,663)	-28.0%
A384-470-00-44380	BLOCK 17	-	9,433	9,433	
A384-470-00-49999	TO RESERVES	13,096	-	(13,096)	-100.0%
	TAX INCREMENT-BLOCK 17 EXPENDITURES	13,096	9,433	(3,663)	-28.0%
A385-470-00-31045	DISPARITY CREDIT - 3A & 3B	12,179	15,723	3,544	29.1%
A385-470-00-31050	TAX INCREMENTS	20,298	17,092	(3,206)	-15.8%
A CONTROL OF THE STATE OF THE S	TAX INCREMENT-OLD ARMORY SITE REVENUES	32,477	32,815	338	1.0%
A385-470-00-46020	OTHER LONG-TERM OBLIGATIONS	32,477	32,815	338	1.0%
	TAX INCREMENT-OLD ARMORY SITE EXPENDITURES	32,477	32,815	338 Julian 1988	1.0%
A386-470-00-31011	TAXES-PARKING RAMP 1999B BOND	32,800	-	(32,800)	-100.0%
A386-470-00-31040	DISPARITY CREDIT	-	344,358	344,358	-
A386-470-00-31045	DISPARITY CREDIT - 3A & 3B	754,716	578,652	(176,064)	-23.3%
A386-470-00-31050	TAX INCREMENTS	604,800	277,642	(327,158)	-54.1%
A386-470-00-33401	LOCAL GOVERNMENT AID	· -	32,800	32,800	-
A386-470-00-36101	UNCERT S/A, CO PRINC & INTR	68,000	68,000	<u> </u>	-
	TAX INCREMENT-URBAN RENEWAL REVENUES	1,460,316	1,301,452	(158,864)	-10.9%
A386-470-00-46010	BOND PRINCIPAL	160,000	155,000	(5,000)	-3.1%
A386-470-00-46110	BOND INTEREST	58,212	51,000	(7,212)	-12.4%
A386-470-00-46200	FISCAL AGENTS' FEES	-	1,500	1,500	-
A386-470-00-47202	TRANSFER-CONF CENTER 390 FUND	869,911	887,755	17,844	2.1%
A386-470-00-49999	TO RESERVES	372,193	206,197	(165,996)	-44.6%
	TAX INCREMENT-URBAN RENEWAL EXPENDITURES	1,460,316	1,301,452	(158,864)	-10.9%
A390-470-00-39203	TRANSFER-URBAN RENEWAL-CONF CT	869,911	887,755	17,844	2.1%
	TIF URBAN RENEW-CONFERENCE CTR REVENUES	869,911	887,755	17,844	2.1%
A390-470-00-46010	BOND PRINCIPAL	745,000	780,000	35,000	4.7%
A390-470-00-46110	BOND INTEREST	123,411	106,255	(17,156)	-13.9%
A390-470-00-46200	FISCAL AGENTS' FEES	1,500	1,500	•	-
	TIF URBAN RENEW-CONFERENCE CTR EXPENDITURES	869,911	887,755	17,844	2.1%
A392-470-00-31040	DISPARITY CREDIT	-	138,976	138,976	-
A392-470-00-31045	DISPARITY CREDIT - 3A & 3B	121,848	118,110	(3,738)	- 3.1%
A392-470-00-31050	TAX INCREMENTS	149,372	17,914	(131,458)	-88.0%
	TAX INCREMENT-BROOKDALE MALL REVENUES	271,220	275,000	3,780	1.4%
A392-470-00-46010	BOND PRINCIPAL	-	100,000	100,000	-
A392-470-00-46110	BOND INTEREST	175,000	175,000	-	-
A392-470-00-49999	TO RESERVES	96,220	-	(96,220)	-100.0%

Account	Description	2004 BUDGET	2005 BUDGET	INCREASE (DECREASE)	% CHG
	TAX INCREMENT-BROOKDALE MALL EXPENDITURES	271,220	275,000	3,780	1.4%
A394-470-00-31050	TAX INCREMENTS	25,344	32,000	6,656	26.3%
	TAX INCREMENT-AFFORDABLE TOWNH REVENUES	25,344	32,000	6,656	26.3%
A394-470-00-44380	MOORHEAD TOWNHOMES	25,344	32,000	6,656	26.3%
	TAX INCREMENT-AFFORDABLE TOWNH EXPENDITURES	25,344	32,000	6,656	26.3%
A395-470-00-31040	DISPARITY CREDIT	-	404,200	404,200	-
A395-470-00-31045	DISPARITY CREDIT - 3A & 3B	394,941	562,817	167,876	42.5%
A395-470-00-31050	TAX INCREMENTS	333,904	38,400	(295,504)	-88.5%
	TAX INCREMENT-REGENCY/HOLIDAY REVENUES	728,845	1,005,417	276,572	37.9%
A395-470-00-46010	BOND PRINCIPAL	75,000	155,000	80,000	106.7%
A395-470-00-46110	BOND INTEREST	506,468	502,064	(4,404)	-0.9%
A395-470-00-46200	FISCAL AGENTS' FEES	1,550	1,550	-	-
A395-470-00-49999	TO RESERVES	145,827	346,803	200,976	137.8%
	TAX INCREMENT-REGENCY/HOLIDAY EXPENDITURES	728,845	1,005,417	276,572	37.9%
A397-470-00-31050	TAX INCREMENTS	-	15,835	15,835	-
	TAX INCREMENT-MAPLE CT TOWNHOM REVENUES		15,835	15,835	eg. Vegikijisin e
A397-470-00-44380	MAPLE COURT TOWNHOMES	-	15,835	15,835	<u>-</u>
	TAX INCREMENT-MAPLE CT TOWNHOM EXPENDITURES		15,835	15,835	
A401-400-00-33401	LOCAL GOVERNMENT AID	200,000	200,000	-	-
A401-400-00-39201	TRANSFER - GENERAL FUND	-	150,000	150,000	-
	PERMANENT IMPROVEMENT REVENUES	200,000	350,000	150,000	75,0%
A401-400-00-45000	UNALLOCATED PROJECTS	200,000	200,000	-	-
A401-400-00-49999	TO RESERVES	-	150,000	150,000	= Tiborono na akai
	P1-UNALLOCATED EXPENDITURES	200,000	350,000	150,000	75.0%
A415-400-00-36210	INTEREST EARNINGS	20,000	10,000	(10,000)	-50.0%
A415-400-00-39202	TRANSFER-ELECTRIC	935,000	980,000	45,000	4.8%
A415-400-00-39209	TRANSFER-GENERAL FUND CAPITAL	250,000	250,000		En compressioner social
	CAPITAL IMPROVEMENT REVENUES	1,205,000	1,240,000	35,000	2.9%
A415-400-00-45000	UNALLOCATED	236,085	199,440	(36,645)	-15.5%
A415-400-00-45001	INDUSTRIAL PARK LAND ACQUISITN	140,000	140,000	-	-
A415-400-00-45410	VETERANS' MEMORIAL	-	7,500	7,500	-
A415-400-00-47200	TRANSFER - MASS TRANSIT	160,200	•	(160,200)	-100.0%
A415-400-00-47207	TRANSFER-MUNICIPAL IMPROVEMENT	174,145	176,895	2,750	1.6%
	CITY HALL - ADMINISTRATION EXPENDITURES	710,430	523,835	(186,595)	-26.3%
A415-430-00-43100	PROFESSIONAL SERVICES	•	32,000	32,000	-
A415-430-00-45400	MACHINERY & EQUIPMENT	11,000	16,000	5,000	45.5%
	CI - ENGINEERING EXPENDITURES	11,000	48,000	37,000	336.4%
A501-400-00-36101	UNCERT S/A, CO PRINC & INTR	4,500	•	(4,500)	-100.0%
A501-400-00-39201	TRANSFER - GENERAL	3,500	3,500	-	
	SPECIAL ASSESSMENT DEBT SERVIC REVENUES	8,000	3,500	(4,500)	-56:3%
A501-400-00-49999		8,000		(8,000)	-100.0%
	SPECIAL ASSESSMENT DEBT SERVIC REVENUES	8,000	illisii: 5 Gart	(8,000)	-100.0%
A501-470-00-45202	MCM PARKING LOT MAINTENANCE		3,500	3,500	-
	SPECIAL ASSESSMENT-UNBONDED EXPENDITURES	[Mediae (2012) Jeffy•fy* estimate con u	3,500	3,500	
A502-430-00-33160	FEDERAL GRANT	1,703,617	-	(1,703,617)	- 100.0%

Account	Description	2004 BUDGET	2005 BUDGET	INCREASE (DECREASE)	% CHG
A502-430-00-39999	FROM RESERVES	1,996,000	-	(1,996,000)	-100.0%
4 15 1	PERMANENT IMPROVEMENT REVOLVIN REVENUES	3,699,617		(3,699,617)	-100.0%
A502-430-00-45000	INFRASTRUCTURE CONSTRUCTION	3,699,617	•	(3,699,617)	-100.0%
	PERMANENT IMPROVEMENT REVOLVIN EXPENDITURES	3,699,617		(3,699,617)	-100.0%
A519-470-00-36101	UNCERT S/A, CO PRINC & INTR	5,800	-	(5,800)	-100.0%
	SPEC ASSMT BOND 1979B REVENUES	5,800	o e e e e e e e e e e e e e e e e e e e	(5,800)	-100.0%
A519-470-00-49999	TO RESERVES	5,800		(5,800)	-100.0%
	SPEC ASSM'T BOND 1979B EXPENDITURES	- 5,800	16.2°美型	(5,800)	-100.0%
A520-470-00-36101	UNCERT S/A, CO PRINC & INTR	14,500	-	(14,500)	-100.0%
	SPEC ASSM'T BOND 1980A REVENUES	14,500		(14,500)	-100.0%
A520-470-00-49999	TO RESERVES	14,500	-	(14,500)	-100.0%
	SPEC ASSM'T BOND 1980A EXPENDITURES	14,500		(14,500)	-100.0%
A522-470-00-36101	UNCERT S/A, CO PRINC & INTR	7,600	6,700	(900)	-11.8%
A522-470-00-39999	FROM RESERVES	26,017	26,917	900	3.5%
4.4	SPEC ASSM'T BOND 1983D REVENUES	33,617	33,617		
A522-470-00-47200	TRANSFER - GOLF COURSE	33,617	33,617	-	-
	SPEC ASSM'T BOND 1983D EXPENDITURES	33,617	33,617	Paragraphic Communication of the Communication of t	
A523-470-00-36101	UNCERT S/A, CO PRINC & INTR	10,000	4,000	(6,000)	-60.0%
A523-470-00-39999	FROM RESERVES	73,993	79,993	6,000	8.1%
Committee of the Commit	SPEC ASSM'T BOND 1983E REVENUES	83,993	83,993		
A523-470-00-47200	TRANSFER - GOLF COURSE	83,993	83,993	-	-
	SPEC ASSM'T BOND 1983E EXPENDITURES	83,993	83,993	•	g - j γg be
A529-470-00-36101	UNCERT S/A, CO PRINC & INTR	42,500	-	(42,500)	-100.0%
A529-470-00-39999	FROM RESERVES	81,910	-	(81,910)	-100.0%
	SPEC ASSM'T BOND 1991D REVENUES	124,410		(124,410)	-100.0%
A529-470-00-46010	BOND PRINCIPAL	120,000	-	(120,000)	-100.0%
A529-470-00-46110	BOND INTEREST	3,660	-	(3,660)	-100.0%
A529-470-00-46200	FISCAL AGENTS' FEES	750		(750)	-100.0%
	SPEC ASSMIT BOND 1991D EXPENDITURES	124,410		(124,410)	-100.0%
A530-470-00-31010	AD VALOREM TAXES	28,224	•	(28,224)	- 100.0%
A530-470-00-33401	LOCAL GOVERNMENT AID	151,776	117,212	(34,564)	-22.8%
A530-470-00-36101	UNCERT S/A, CO PRINC & INTR	45,340	44,000	(1,340)	-3.0%
	SPEC ASSM'T BOND 1993A REVENUES	225,340	161,212	(64,128)	-28.5%
A530-470-00-46010	BOND PRINCIPAL	205,000	150,000	(55,000)	- 26.8%
A530-470-00-46110	BOND INTEREST	19,590	10,462	(9,128)	-46.6%
A530-470-00-46200	FISCAL AGENTS' FEES	750	750		- (12,227
	SPEC ASSM'T BOND 1993A EXPENDITURES	225,340	161,212	(64,128)	-28.5%
	LOCAL GOVERNMENT AID	54,000	53,334	(666)	-1.2%
A531-470-00-36101	UNCERT S/A, CO PRINC & INTR	31,220	28,000	(3,220)	-10.3%
	SPEC ASSM'T BOND 1994B REVENUES	85,220	81,334	(3,886)	-4.6%
	BOND PRINCIPAL	70,000	70,000	(0.000)	- 00.004
A531-470-00-46110		14,470	10,584	(3,886)	-26.9%
A531-470-00-46200	FISCAL AGENTS' FEES	750	750	- /0.000	4.607
4500 450 000	SPEC ASSM'T BOND 1994B EXPENDITURES	85,220	81,334	(3,886)	-4.6%
A532-470-00-33401	LOCAL GOVERNMENT AID	53,000	49,966	(3,034)	-5.7%

Account	Description	2004 BUDGET	2005 BUDGET	INCREASE (DECREASE)	% CHG
A532-470-00-36101	UNCERT S/A, CO PRINC & INTR	135,926	132,000	(3,926)	-2.9%
	SPEC ASSMT BOND 1995A REVENUES	188,926	181,966	(6,960)	-3.7%
A532-470-00-46010	BOND PRINCIPAL	145,000	145,000	-	-
A532-470-00-46110	BOND INTEREST	43,176	36,216	(6,960)	- 16.1%
A532-470-00-46200	FISCAL AGENTS' FEES	750	750	-	-
74 (41) (41) (42)	SPEC ASSM'T BOND 1995A EXPENDITURES	188,926	181,966	(6,960)	-3.7%
3.1.7	UNCERT S/A, CO PRINC & INTR	29,625	28,624	(1,001)	-3.4%
	SPEC ASSM'T BOND 1996C REVENUES	29,625	28,624	(1,001)	-3.4%
A533-470-00-46010	BOND PRINCIPAL	20,000	20,000	-	-
A533-470-00-46110	BOND INTEREST	8,875	7,874	(1,001)	-11.3%
A533-470-00-46200	FISCAL AGENTS' FEES	750	750	-	-
	SPEC ASSM'T BOND 1996C EXPENDITURES	29,625	28,624	(1,001)	-3.4%
A534-470-00-33401	LOCAL GOVERNMENT AID	39,700	25,430	(14,270)	-35.9%
A534-470-00-36101	UNCERT S/A, CO PRINC & INTR	193,010	200,000	6,990	3.6%
	SPEC ASSM'T BOND 1997B REVENUES	232,710	225,430	(7,280)	-3.1%
A534-470-00-46010	BOND PRINCIPAL	160,000	160,000	-	-
A534-470-00-46110	BOND INTEREST	72,110	64,830	(7,280)	-10.1%
A534-470-00-46200	FISCAL AGENTS' FEES	600	600	-	-
	SPEC ASSM'T BOND 1997B EXPENDITURES	232,710	225,430	(7,280)	-3.1%
A535-470-00-33401	LOCAL GOVERNMENT AID	96,040	69,037	(27,003)	-28.1%
A535-470-00-36101	UNCERT S/A, CO PRINC & INTR	57,872	80,000	22,128	38.2%
	SPEC ASSM'T BOND 1998C REVENUES	153,912	149,037	(4,875)	-3.2%
A535-470-00-46010	BOND PRINCIPAL	125,000	125,000	- Control of the Control of Contr	<u> </u>
A535-470-00-46110	BOND INTEREST	27,787	22,912	(4,875)	-17.5%
A535-470-00-46200	FISCAL AGENTS' FEES	1,125	1,125	-	-
	SPEC ASSMT BOND 1998C EXPENDITURES	153.912	149,037	(4,875)	-3.2%
A536-470-00-33401	LOCAL GOVERNMENT AID	12,700		(12,700)	-100.0%
	UNCERT S/A, CO PRINC & INTR	212,965	214,027	1,062	0.5%
	SPEC ASSM'T BOND 1999A REVENUES	225,665	214,027	(11,638)	-5.2%
A536-470-00-46010	And the state of t	150,000	145,000	(5,000)	-3.3%
A536-470-00-46110		74,540	67,902	(6,638)	-8.9%
	FISCAL AGENTS' FEES	1,125	1,125	(0,000)	-
7,000 470 00 40200	SPEC ASSM'T BOND 1999A EXPENDITURES	225,665	214,027	(11,638)	-5.2%
A537-470-00-33401	LOCAL GOVERNMENT AID	13,300	-	(13,300)	-100.0%
	UNCERT S/A, CO PRINC & INTR	155,305	163,977	8,672	5.6%
7.00, 470 00 00 101	SPEC ASSMT BOND 2000A REVENUES	168,605	163,977	(4,628)	-2.7%
A537-470-00-46010		100,000	100,000		is det distinction. •
A537-470-00-46110		67,480	62,852	(4,628)	-6.9%
	FISCAL AGENTS' FEES	1,125	1,125	(+,020)	3.070
AUST-410-00-40200	SPEC ASSM'T BOND 2000A EXPENDITURES	168,605	163,977	(4,628)	-2.7%
A538-470-00 33404	LOCAL GOVERNMENT AID	27,600	20,750	(6,850)	-24.8%
		267,000	258,000	(9,000)	-24.6%
	UNCERT S/A, CO PRINC & INTR	122,375	200,000	(9,000)	-100.0%
W30-410-00-38888	FROM RESERVES	61918888655254,4342466	270 750		200 Grade (5.000 G. 1876 G.
A 529 470 00 40040	SPEC ASSMIT BOND 2001E REVENUES	416,975	278,750	(138,225)	-33.1%
A538-470-00-46010	BOND PRINCIPAL	300,000	170,000	(130,000)	-43.3%

Account	Description	2004 BUDGET	2005 BUDGET	INCREASE (DECREASE)	% CHG
A538-470-00-46110	BOND INTEREST	115,850	107,625	(8,225)	-7.1%
A538-470-00-46200	FISCAL AGENTS' FEES	1,125	1,125	-	
en en general de la company	SPEC ASSM'T BOND 2001E EXPENDITURES	416,975	278,750	(138,225)	-33.1%
A539-470-00-33401	LOCAL GOVERNMENT AID	35,700	105,754	70,054	196.2%
A539-470-00-36101	UNCERT S/A, CO PRINC & INTR	396,345	400,000	3,655	0.9%
	SPEC ASSM'T BOND 2002B REVENUES	432,045	505,754	73,709	17.1%
A539-470-00-46010	BOND PRINCIPAL	235,000	315,000	80,000	34.0%
A539-470-00-46110	BOND INTEREST	195,920	189,629	(6,291)	-3.2%
A539-470-00-46200	FISCAL AGENTS' FEES	1,125	1,125		- Declination
	SPEC ASSMT BOND 2002B EXPENDITURES	432,045	505,754	73,709	17.1%
A540-470-00-33401	LOCAL GOVERNMENT AID	•	97,300	97,300	-
	UNCERT S/A, CO PRINC & INTR	-	470,420	470,420	-
A540-470-00-39999	FROM RESERVES	412,625	252,746	(159,879)	-38.7%
	SPEC ASSMT BOND 2003B REVENUES	412,625	820,466	407,841	98.8%
A540-470-00-46010		444.075	175,000	175,000	22.09/
A540-470-00-46110		411,875	547,416	135,541	32.9%
	FISCAL AGENTS' FEES	750	750 97,300	97,300	<u>-</u>
A540-470-00-49999	SPEC ASSM'T BOND 2003B EXPENDITURES	412,625	97,300 820,466	407,841	98.8%
A541-470-00-36101	UNCERT S/A, CO PRINC & INTR	-	258,900	258,900	
7341-470-00-30101	SPEC ASSMT BOND 2003C REVENUES		258,900	258,900	iller se 🏞 💃
A541-470-00-46010	等的主义的主义。 第700章 《大学····································	(1886) (1886) (1986) (1986) (1986) (1986) (1986) (1986) (1986) (1986) (1986) (1986) (1986) (1986) (1986) (1986) 	100,000	100,000	
A541-470-00-46110		-	90,950	90,950	-
	FISCAL AGENTS' FEES	-	1,125	1,125	-
A541-470-00-49999	TO RESERVES	-	66,825	66,825	-
	SPEC ASSM'T BOND 2003C EXPENDITURES	or and the same of the same	258,900	258,900	
A542-470-00-33401	LOCAL GOVERNMENT AID	-	400,000	400,000	
	SPEC ASSM'T BOND 2004A REVENUES	age (age of the control of the cont	400,000	400,000	
A542-470-00-49999	TO RESERVES	-	400,000	400,000	-
	SPEC ASSMIT BOND 2004A EXPENDITURES	Hilliam of the	400,000	400,000	
A600-494-00-33422	BRRVWD DITCH MAINTENANCE	35,000	35,000	-	-
A600-494-00-36210	INTEREST EARNINGS	25,000	10,000	(15,000)	-60.0%
A600-494-00-37010	SERVICE CHARGES-COMM & RESID	720,075	748,706	28,631	4.0%
A600-494-00-37011	SERVICE CHARGES-INDUSTRIAL	1,156	1,156	-	•
A600-494-00-39203	TRANSFER-WASTEWATER TREATMENT	12,000	•	(12,000)	-100.0%
	FROM RESERVES	_ 	90,525	90,525	eri eri eli sessi fiz Necce (65).
	STORM WATER REVENUES	793,231	885,387		11.6%
	FULL-TIME EMPLOYEES-REGULAR	125,444	122,746	(2,698)	-2.2%
	FULL-TIME EMPLOYEES-OVERTIME	5,000	5,000	-	400.00/
	TEMPORARY EMPLOYEES-REGULAR	8,600	18,000	9,400	109.3%
	PERA CONTRIBUTIONS	7,216	6,786	(430)	-6.0%
	FICA CONTRIBUTIONS	10,634	9,387	(1,247)	-11.7% 11.3%
	HEALTH INSURANCE	12,360	13,752 120	1,392	11.3%
A600-494-00-41330		120		(4.350)	-30 69/ -
Abuu-494-00-41510	WORKER'S COMPENSATION	4,113	2,854	(1,259)	-30.6%

Account	Description	2004 BUDGET	2005 BUDGET	INCREASE (DECREASE)	% CHG
A600-494-00-42080	OFFICE SUPPLIES	750	750		-
A600-494-00-42120	MOTOR FUELS	2,500	2,000	(500)	-20.0%
A600-494-00-42130	LUBRICANTS AND ADDITIVES	500	500	-	-
A600-494-00-42190	OPERATING SUPPLIES	7,000	6,000	(1,000)	-1 4.3%
A600-494-00-42195	SAFETY SUPPLIES	2,250	2,250	-	-
A600-494-00-42400	SMALL TOOLS & MINOR EQUIPMENT	2,000	-	(2,000)	-100.0%
A600-494-00-43050	MEDICAL AND DENTAL FEES	200	200	-	-
A600-494-00-43076	PAYMENTS TO COUNTY TREASURER	155,000	182,000	27,000	17.4%
A600-494-00-43100	PROFESSIONAL SERVICES	15,000	10,000	(5,000)	-33.3%
A600-494-00-43210	TELEPHONE SERVICES	2,100	2,100	-	-
A600-494-00-43610	GENERAL LIABILITY	5,230	5,460	230	4.4%
A600-494-00-43630	AUTOMOBILE INSURANCE	450	410	(40)	-8.9%
A600-494-00-43860	UTILITIES	47,277	48,695	1,418	3.0%
A600-494-00-44021	LIFT STATION-REPAIR & MTCE	40,000	40,000	-	•
A600-494-00-44030	IMPROVEMENTS OTHER THAN BLDGS	2,500	2,500	-	-
A600-494-00-44031	GENERAL SEWER-REPAIR & MTCE	190,000	165,579	(24,421)	-12.9%
A600-494-00-44040	MACH & EQUIP-REPAIR & MTCE	6,500	6,500	-	-
A600-494-00-44180	RENTALS	200	200	-	-
A600-494-00-44190	CITY EQUIPMENT RENTAL	6,790	7,900	1,110	16.3%
A600-494-00-44195	CITY RADIO SYSTEM RENTAL	1,110	1,110	-	-
A600-494-00-44330	DUES AND SUBSCRIPTIONS	120	720	600	500.0%
A600-494-00-44370	TRAVEL, TRAINING, CONFERENCES	4,500	3,000	(1,500)	-33.3%
A600-494-00-44395	COLLECTION AND BILLIING	11,517	12,093	576	5.0%
A600-494-00-45400	MACHINERY AND EQUIPMENT	20,000	110,525	90,525	452.6%
A600-494-00-47200	TRANSFER - GENERAL	38,000	38,000	-	-
A600-494-00-47201	TRANSFER - GOLF COURSE	58,250	58,250		
	STORM WATER EXPENDITURES	793,231	885,387	92,156	11.6%
A601-494-50-33404		3,870	3,870	-	-
	INTEREST EARNINGS	100,000	100,000	- (0.070)	400.00/
A601-494-50-36301		9,370	0.400.000	(9,370)	-100.0%
	SERVICE CHARGES-COMM & RESID	2,866,375	3,109,803	243,428	8.5%
	SERVICE CHARGES-INDUSTRIAL	725,098	772,872	47,774	6.6%
	SERVICE CHARGES-DILWORTH SERV CHG-SMP PMP/DRAIN REHAB P	176,229 4,000	159,302	(16,927)	-9.6% -100.0%
	CONNECTION CHARGES	125,000	41,250	(4,000) (83,750)	-67.0%
A601-494-50-39999		519,462	555,327	35,865	6.9%
A001-494-30-39999	WASTEWATER TREATMENT REVENUES	4,529,404	4,742,424	213,020	4.7%
A601-494-50-41010	FULL-TIME EMPLOYEES-REGULAR	619,744	640,713	20,969	3.4%
	FULL-TIME EMPLOYEES-OVERTIME	26,400	20,000	(6,400)	-24.2%
	TEMPORARY EMPLOYEES-REGULAR	27,500	18,000	(9,500)	-34.5%
	LONGEVITY AND EDUCATIONAL	3,560		(3,560)	-100.0%
	PERA CONTRIBUTIONS	36,386	35,424	(962)	-2.6%
	FICA CONTRIBUTIONS	52,434	49,002	(3,432)	-6.5%
	HEALTH INSURANCE	51,300	57,846	6,546	12.8%
A601-494-50-41330		552	564	12	2.2%
		-		•	

Account	Description	2004 BUDGET	2005 BUDGET	INCREASE (DECREASE)	% CHG
A601-494-50-41510	WORKER'S COMPENSATION	16,791	17,486	695	4.1%
A601-494-50-42020	DUPLICATING & COPYING	100	100	-	-
A601-494-50-42080	OFFICE SUPPLIES	3,500	3,662	162	4.6%
A601-494-50-42120	MOTOR FUELS	10,500	13,000	2,500	23.8%
A601-494-50-42130	LUBRICANTS AND ADDITIVES	3,000	3,000	-	-
A601-494-50-42140	DIESEL FUEL-JET MACHINE	3,000	3,000	-	-
A601-494-50-42155	NATURAL GAS - BUILDING	120,000	133,000	13,000	10.8%
A601-494-50-42160	CHEMICALS & CHEMICAL PRODUCTS	30,000	25,000	(5,000)	- 16.7%
A601-494-50-42170	CLOTHING	200	200	-	-
A601-494-50-42175	LABORATORY SUPPLIES	9,500	9,500	•	-
	SLUDGE DISPOSAL-DIESEL FUEL	10,000	10,000	-	-
	OPERATING SUPPLIES	35,800	34,800	(1,000)	-2.8%
	SAFETY SUPPLIES	14,000	13,000	(1,000)	- 7.1%
	SMALL TOOLS & MINOR EQUIPMENT	5,000	5,000	- (4.000)	- 00.00/
	AUDITING AND DENTAL FEES	5,000	4,000	(1,000)	-20.0%
	MEDICAL AND DENTAL FEES	700 150	700 135	(15)	-10.0%
	PAYMENTS TO COUNTY TREASURER ELECTRONIC DATA PROCESSING	86,260	91,656	5,396	6.3%
	PROFESSIONAL SERVICES	42,000	107,000	65,000	154.8%
A601-494-50-43140		17,850	15,500	(2,350)	-13.2%
	LABORATORY TESTING	17,100	18,850	1,750	10.2%
	TELEPHONE SERVICES	10,100	9,100	(1,000)	-9.9%
A601-494-50-43220		-	300	300	-
	AUTOMOBILE ALLOWANCE	3,600	3,600	-	-
A601-494-50-43540		450	450	-	-
A601-494-50-43610	GENERAL LIABILITY	107,060	107,060	-	-
A601-494-50-43630	AUTOMOBILE INSURANCE	4,290	4,210	(80)	-1.9%
A601-494-50-43811	ELECTRIC-SEWAGE PLANT	250,290	257,799	7,509	3.0%
A601-494-50-43820	WATER	12,423	12,796	373	3.0%
A601-494-50-43860	UTILITIES	84,607	87,145	2,538	3.0%
A601-494-50-44010	BUILDING-REPAIR & MAINTENANCE	231,000	166,000	(65,000)	-28.1%
A601-494-50-44021	SAN LIFT STATION-REPAIR & MTCE	55,000	118,000	63,000	114.5%
A601-494-50-44030	IMPROVEMENTS OTHER THAN BLDGS	76,300	66,300	(10,000)	-13.1%
A601-494-50-44031	GENERAL SEWER-REPAIR & MTCE	225,000	208,150	(16,850)	-7.5%
A601-494-50-44040	MACH & EQUIP-REPAIR & MTCE	160,000	160,000	-	-
A601-494-50-44041	TELEVISING SEWER-REPAIR & MTCE	25,000	25,000	-	-
A601-494-50-44065	ROAD REPAIR & MTCE - CITY	1,000	1,000	-	-
A601-494-50-44180	RENTALS	2,500	2,500	-	-
A601-494-50-44190	CITY EQUIPMENT RENTAL	79,365	78,800	(565)	-0.7%
A601-494-50-44195	CITY RADIO SYSTEM RENTAL	6,665	6,665	-	-
A601-494-50-44330	DUES AND SUBSCRIPTIONS	26,340	28,020	1,680	6.4%
	TRAVEL, TRAINING, CONFERENCES	15,150	12,150	(3,000)	-19.8%
	ROAD REPAIR & MTCE - COUNTY	750	750	-	-
	HAZARDOUS MATERIAL DISPOSAL	2,600	2,600	•	
A601-494-50-44395	COLLECTION AND BILLING	93,792	98,482	4,690	5.0%

Account	Description	2004 BUDGET	2005 BUDGET	INCREASE (DECREASE)	% CHG
A601-494-50-45400	MACHINERY AND EQUIPMENT	40,000	25,000	(15,000)	-37.5%
A601-494-50-46010	BOND PRINCIPAL	551,244	903,486	352,242	63.9%
A601-494-50-46110	BOND INTEREST	757,673	832,423	74,750	9.9%
A601-494-50-46200	FISCAL AGENTS' FEES	3,500	3,500	-	-
A601-494-50-47200	TRANSFER - GENERAL	191,000	191,000	-	-
A601-494-50-47201	TRANSFER - STORM WATER	12,000	-	(12,000)	-100.0%
A601-494-50-49999	TO RESERVES	252,378	-	(252,378)	-100.0%
	WASTEWATER TREATMENT EXPENDITURES	4,529,404	4,742,424	213,020	4,7%
A705-499-70-33404	STATE - PERA AID	1,130	1,130	-	-
A705-499-70-36210	INTEREST EARNINGS	15,000	15,000	-	-
A705-499-70-38400	SERVICE CHARGES	818,190	800,784	(17,406)	-2.1%
	INFORMATION TECHNOLOGY REVENUES	834,320	816,914	(17,406)	-2.1%
	FULL-TIME EMPLOYEES-REGULAR	219,400	236,068	16,668	7.6%
	FULL-TIME EMPLOYEES-OVERTIME	10,000	10,000	-	- 00 70/
	TEMPORARY EMPLOYEES-REGULAR	12,000	20,000	8,000	66.7%
	PERA CONTRIBUTIONS	12,130	12,223	93	0.8%
	FICA CONTRIBUTIONS	16,779	16,907	128	0.8% -9.3%
	HEALTH INSURANCE	23,400 216	21,216 216	(2,184)	-9.5%
A705-499-70-41330	WORKER'S COMPENSATION	941	1,395	- 454	48.2%
	DUPLICATING & COPYING	100	1,393	-	40.2 /0
	OFFICE SUPPLIES	2,200	2,200	_	_
A705-499-70-42120		200	200		-
	OPERATING SUPPLIES	26,000	18,000	(8,000)	-30.8%
	SMALL TOOLS & MINOR EQUIPMENT	10,500	10,500	-	-
A705-499-70-43050	MEDICAL AND DENTAL FEES	300	300	-	-
A705-499-70-43105	WEB SITE	12,080	12,080	-	-
A705-499-70-43210	TELEPHONE SERVICES	12,100	12,100	-	-
A705-499-70-43220	POSTAGE	200	200	-	
A705-499-70-43260	DATA CIRCUIT	25,000	25,000	-	-
A705-499-70-43340	SOFTWARE	25,000	25,000	-	-
A705-499-70-43345	MILEAGE	250	250	-	-
A705-499-70-43610	GENERAL LIABILITY	4,470	2,740	(1,730)	-38.7%
A705-499-70-44040	MACH & EQUIP-REPAIR & MTCE	95,000	85,000	(10,000)	-10.5%
A705-499-70-44195	CITY RADIO SYSTEM RENTAL	180	180	-	-
A705-499-70-44330	DUES AND SUBSCRIPTIONS	350	350	-	-
A705-499-70-44370	TRAVEL, TRAINING, CONFERENCES	20,000	30,000	10,000	50.0%
A705-499-70-45400	MACHINERY AND EQUIPMENT	305,524	274,689	(30,835)	-10.1%
The state of the s	INFORMATION TECHNOLOGY EXPENDITURES	834,320	816,914	(17,406)	-2.1%
A710-400-00-36280	INSURANCE PREMIUM SETTLEMENTS	38,000	38,000	-	
Constant	SELF INSURANCE REVENUES	38,000	38,000		
A710-400-00-43609	INSURANCE AGENTS FEE	18,000	18,000	-	• ************************************
A740 400 47 100	SELF INSURANCE REVENUES	18,000	18,000	(00 000)	400.001
A/10-400-17-43610	2004 LIABILITY INSURANCE	20,000	-	(20,000)	-100.0%
and the second of the second o	SELF INSURANCE REVENUES		*	(20,000)	-100.0%

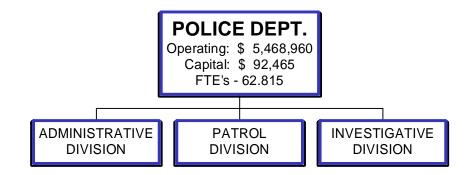
Account	Description	2004 BUDGET	2005 BUDGET	INCREASE (DECREASE)	% CHG
A710-400-18-43610	2005 LIABILITY INSURANCE	-	20,000	20,000	-
g green and management of the	SELF INSURANCE REVENUES		20,000	20,000	
A874-000-00-31010	AD VALOREM TAXES	20,000	•	(20,000)	-100.0%
A874-000-00-33401	LOCAL GOVERNMENT AID	-	20,000	20,000	-
A874-000-00-39999	FROM RESERVES	5,000	5,000	-	-
	ARMORY REVENUES	25,000	25,000		
A874-000-00-46020	OTHER LONG-TERM OBLIGATIONS	25,000	25,000	-	-
	ARMORY EXPENDITURES	25,000	25,000		
A875-000-00-33630	GRANTS	150	150	-	-
A875-000-00-36210	INTEREST EARNINGS	500	500	-	-
A875-000-00-36291	SALE OF EQUIPMENT	100	100	•	-
A875-000-00-36301	MISCELLANEOUS	250	250	-	-
A875-000-00-39201	CITY OF MOORHEAD AID	107,395	44,260	(63,135)	-58.8%
	COMMUNITY ACCESS TELEVISION REVENUES	108,395	45,260	(63,135)	-58.2%
A875-000-00-42020	DUPLICATING & COPYING	325	325	-	-
A875-000-00-42080	OFFICE SUPPLIES	325	325	-	-
A875-000-00-42190	OPERATING SUPPLIES	1,350	1,350	-	-
A875-000-00-42400	SMALL TOOLS & MINOR EQUIPMENT	1,000	1,000	•	-
A875-000-00-43100	PROFESSIONAL SERVICES	35,975	36,855	880	2.4%
A875-000-00-43210	TELEPHONE SERVICES	475	475	-	-
A875-000-00-43430	ADVERTISING	350	350	-	-
A875-000-00-43540	PRINTING	350	350	-	-
A875-000-00-43610	GENERAL LIABILITY	2,250	630	(1,620)	-72.0%
A875-000-00-44040	MACH & EQUIP-REPAIR & MTCE	1,500	1,500	-	-
A875-000-00-44330	DUES AND SUBSCRIPTIONS	650	650	-	-
A875-000-00-44370	TRAVEL, TRAINING, CONFERENCES	1,450	1,450	-	-
A875-000-00-45400	MACHINERY AND EQUIPMENT	62,395	-	(62,395)	-100.0%
	COMMUNITY ACCESS TELEVISION EXPENDITURES	108,395	the 45,260	(63,135)	-58.2%

 TOTAL ADMIN REVENUES
 \$31,296,770
 \$29,508,745

 TOTAL ADMIN EXPENDITURES
 \$22,445,540
 \$20,387,950

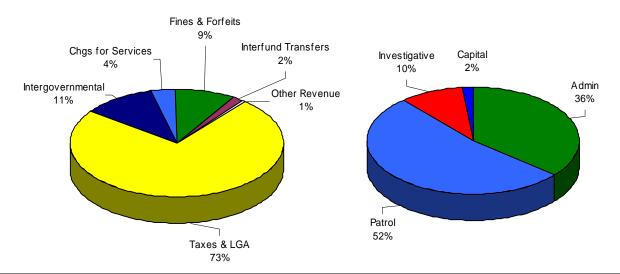


MOORHEAD POLICE DEPARTMENT



FINANCING PLAN

PROGRAM ALLOCATION



MISSION STATEMENT – The mission of the Moorhead Police Department is to maintain peace and order through the provision of police services that are of the highest quality and responsive to the needs of the community. We will contribute to the safety and security of the community by apprehending those who commit criminal acts, by developing partnerships to prevent, reduce or eliminate neighborhood problems, and by providing police services that are fair, unbiased, judicious, and respectful of the dignity of all individuals.

A blueprint for Moorhead ...





MOORHEAD POLICE DEPARTMENT (Continued)

DEPARTMENT HIGHLIGHTS: The Moorhead Police Department continues to improve community oriented policing services within existing personnel limitations and limited budgets. Highlights for FY 2004 include:

- Final transition to regional dispatch
- Completion of traffic stop data collection
- Successful Major Crime Investigation and Prosecution
- New K-9 Team: John Lien and Hickok



FUTURE ISSUES: As the City prepares itself for future opportunities and challenges, the Moorhead Police Department is developing long-term strategies to address the resultant operational and programmatic challenges. Highlighted below are just a few of these challenges:

- •Resources needed to combat increasing methamphetamine and other drug crime
- •Reorganization and Management Transition
- Analysis and Policy Review Concerning Impartial Policing
- Community growth, development and future annexations
- •Internet crimes (identity thefts, luring, harassment, stalking)
- Radio interoperability





MOORHEAD POLICE DEPARTMENT (Continued)

Highlighted Program

Red River Valley SWAT Team







After a few high profile incidents, the department recognized a need for a specialized unit such as SWAT (Special Weapons and Tactics) to overcome increasingly potentially deadly situations for regular police patrol officers. In 1994, a selected group of officers and a sergeant began receiving specialized training in tactics and weapons. This training also included large start-up costs for the necessary equipment. Around the same time, the Fargo Police Department as well as the Clay County Sheriff's Office was also in the early stages of developing and training special SWAT units. In 2000, the Fargo Police Department proposed the idea of a joint Regional Team to provide greater resources to the entire area without over burdening any one of the departments.



MOORHEAD POLICE DEPARTMENT (Continued)

In May 2000, the joint team was formed and now includes officers from the Moorhead, Fargo, and West Fargo Police Departments, as well as the Cass and Clay County Sheriff's Departments. The current team consists of 44 members, which is comprised of 22 entry officers, 6 Paramedics from FM Ambulance and Life Flight, 8 Negotiators, and 8 Bomb techs.

The team operates under an existing Mutual Aid agreement between agencies. governing Board of department administrators from each contributing agency oversees the Unit. Using a MetroCOG formula (Metropolitan Council of Government) that is based on population, Moorhead is responsible for 24% for this The Moorhead Police joint venture. Department also provides six officers and a Sergeant to this unit The nature of the Red River Valley SWAT Team's make-up is one of a kind in the nation. Recently, a national magazine from the National Tactical Officers Association (NTOA) called 'The Tactical Edge' featured the SWAT team.



The team provides its own basic SWAT school for new members and has trained several other area team's members as well as provides tactical training for officers throughout our region. In 2003, the State of North Dakota approved a tactical fund to reimburse overtime charges incurred when a team gets called to assist other agencies.

2005 BUDGET

CITY OF MOORHEAD

SUPPLEMENTAL BUDGET REQUESTS

DEPARTMENT Police

PREPARED BY Wayne Arnold

ACCOUNT	DESCRIPTION	FUNDING SOURCE	AMOUNT REQUESTED	MANAGER PROPOSAL
a de la companya de	POLICE	100	No.	
A415-421-00-44010	Exhaust Fan-Women's bathroom/locker room	CI	800	800
	Cooling System for Sergeant's Office	CI	2,000	2,000
	Replace Door at Rear Entrance	CI	2,000	2,000
	Replace carpet in records, Center Lts. Office, Interview Rooms (2), Greg Anderson's office, Women's locker room, Conference Room. All carpet was installed in 1985, with exception of conference room 1/2 in 2005 & 1/2 in 2006	CI	8,000	7,000
	Paint Records, Copy room, Center Lts. Office, hallways, stairwells, Women's locker room (not done since 1985) - 1/2 in 2005 & 1/2 in 2006	CI	5,500	
	Replace tiles at back entrance (not done since 1985)	CI	700	700
	Conference room table, side table and 4 chairs for Investigative Division - do in 2006	CI	2,243	
	2 office chairs for work area - Investgative	CI	600	600
	Squad Room: 5 - 5 drawer letter size filing cabinets	CI	1,865	1,865
A415-421-00-45400	Dictaphone Upgrade & Digital Voice Recorders	CI	75,000	15,000
	Cards & locks for front & back door (\$2,500 per door and \$10 for each card - 2 for Det Bur, 2 for Evidence, 1 for Equip Rm, 1st front door, 2nd front door, back door)	CI	20,000	20,000
	Digital In-Squad Videos - do in 2006	CI	80,000	
	Automatic Vehicle Locator (AVL)	CI	25,000	25,000
	Joint Negotiation Van for RRV Swat Team	CI	5,000	5,000
A415-421-00-42400	Citation Programmable Receiver (digital recorder to record surveillance conversations from a bug)	CI	3,000	3,000
	64 Mega Byte Transcorder (surveillance bug)	CI	2,800	40 500
	Video Enhancement Equipment	CI	12,500	12,500
	Digital Photo Equipment	CI	3,000	
	New Scanner for Laser Fiche	CI	4,000	
	Alcohol Compliance Checks	Grant	2,280	2,280
G04-1-21-05-421-90- 44380	YIPA Summer Youth Events	Grant	14,000	14,000
	SRO - Mach & Equip - Repair & Mtce	Grant	1,000	1,000
A100-421-28-43100	K-9: Professional Services (Kenneling for dogs)	Gen Operating	6,000	6,000
	FINANCE ADJUSTMENTS	'		-
A100-421-21-41020	FULL-TIME EMPLOYEES-OVERTIME	Gen Operating	22,500	
A100-421-23-41020	FULL-TIME EMPLOYEES-OVERTIME	Gen Operating	15,000	
A100-421-10-43105	DISPATCH SERVICES	Gen Operating	29,242	

CITY OF MOORHEAD 2004 - 2005 ADOPTED BUDGET COMPARISON POLICE DEPARTMENT

Acct #		2004 BUDGET	2005 BUDGET	INCREASE (DECREASE)
<u> </u>	Administrative Division:			(======================================
A100-421-10	Administration	1,562,675	1,426,037	(136,638)
A100-421-15	Community Policing	101,518	100,095	(1,423)
A100-421-25	Youth Services	41,923	58,350	16,427
A100-421-90	Grant Funded Activities	347,842	308,769	(39,073)
A703 Fund	Radio	118,780	119,160	380
		2,172,738	2,012,411	(160,327)
	Patrol Division:			-
A100-421-23	Patrol	2,562,317	2,668,663	106,346
A100-421-24	DARE	67,725	69,390	1,665
A100-421-26	Bike Patrol	3,934	4,050	116
A100-421-27	Tactical	12,500	12,880	380
A100-421-28	K-9	6,130	12,310	6,180
A100-421-30	Community Service	241,237	147,604	(93,633)
		2,893,843	2,914,897	21,054
	Investigative Division:			
A100-421-21	Investigative	538,425	541,652	3,227
	Capital: *			
A415-421-00	Capital Improvements	15,970	92,465	76,495
	Total Police Department	\$ 5,620,976	\$ 5,561,425	\$ (59,551)

CITY OF MOORHEAD FINAL 2005 BUDGET POLICE DEPARTMENT

Account	Description	2004 BUDGET	2005 BUDGET	INCREASE (DECREASE)	% CHG
A100-421-00-3341	6 STATE - POLICE TRAINING REIMB	15,000	15,000	_	-
	1 STATE - POLICE INS PREM TAX	300,000	300,000	-	-
	0 COUNTY AID - 911	32,000	32,000	-	-
A100-421-00-3420	3 ACCIDENT REPORTS	4,000	3,600	(400)	-10.0%
A100-421-00-3421	1 LICENSE INVESTIGATION FEES	2,500	1,500	(1,000)	-40.0%
A100-421-00-3421	2 IMPOUND FEES	28,000	30,000	2,000	7.1%
A100-421-00-3421	3 POLICE OTHER	18,000	14,000	(4,000)	-22.2%
A100-421-00-3421	4 TOWING FEES	25,000	22,000	(3,000)	-12.0%
A100-421-00-3421	5 FORFEITED PROPERTY	20,000	20,000	-	-
A100-421-00-3510	1 COURT FINES	280,000	266,500	(13,500)	-4.8%
A100-421-00-3510	2 PARKING FINES	205,000	240,000	35,000	17.1%
À100-421-00-3629	2 SALE-IMP'D VEHICLES/PROPERTY	30,000	28,000	(2,000)	-6.7%
A100-421-24-3363	0 ISD #152 - D A R E REIMB	33,000	33,000	-	-
A100-421-25-3342	2 STATE - BYRNE GRANT	41,923	-	(41,923)	-100.0%
A100-421-90-3316	0 FEDERAL GRANTS	173,124	121,801	(51,323)	-29.6%
A100-421-90-3342	2 STATE GRANTS	132,120	111,820	(20,300)	-15.4%
A100-421-90-3363	0 OTHER GRANTS	5,800	5,800	-	
	GENERAL FUND REVENUES	1,345,467	1,245,021	(100,446)	-7.5%
A100-421-10-4101	0 FULL-TIME EMPLOYEES-REGULAR	338,509	332,439	(6,070)	-1.8%
A100-421-10-4102	0 FULL-TIME EMPLOYEES-OVERTIME	1,000	1,000	-	-
A100-421-10-4103	0 PART-TIME EMPLOYEES-REGULAR	70,180	60,361	(9,819)	-14.0%
A100-421-10-4112	0 LONGEVITY AND EDUCATIONAL	3,160	3,160	-	-
A100-421-10-4121	0 PERA CONTRIBUTIONS	25,711	24,781	(930)	-3.6%
A100-421-10-4122	0 FICA CONTRIBUTIONS	24,915	23,819	(1,096)	-4.4%
A100-421-10-4131	0 HEALTH INSURANCE	30,360	32,256	1,896	6.2%
A100-421-10-4133	0 LIFE INSURANCE	288	288	-	-
A100-421-10-4151	0 WORKER'S COMPENSATION	3,950	4,396	446	11.3%
A100-421-10-4202	0 DUPLICATING & COPYING	-	200	200	-
A100-421-10-4208	0 OFFICE SUPPLIES	13,000	17,000	4,000	30.8%
A100-421-10-4212	0 MOTOR FUELS	2,000	3,000	1,000	50.0%
A100-421-10-4217	0 CLOTHING	20,200	30,000	9,800	48.5%
A100-421-10-4217	5 SUPPLIES FOR FIREARMS	5,074	6,000	926	18.2%
A100-421-10-4218	0 JANITOR SUPPLIES	3,000	3,200	200	6.7%
A100-421-10-4218	5 PARKING TICKETS	3,000	6,000	3,000	100.0%
A100-421-10-4219	0 OPERATING SUPPLIES	24,875	23,000	(1,875)	-7.5%
A100-421-10-4240	0 SMALL TOOLS & MINOR EQUIPMENT	5,000	9,000	4,000	80.0%
A100-421-10-4305	0 MEDICAL AND DENTAL FEES	2,000	2,000	-	-
A100-421-10-4306	0 PERSONNEL TESTING & RECRUITMEN	4,300	5,000	700	16.3%
A100-421-10-4309	0 ELECTRONIC DATA PROCESSING	433,250	266,564	(166,686)	-38.5%
A100-421-10-4310	0 PROFESSIONAL SERVICES	39,500	39,500	-	-

Account	Description	2004 BUDGET	2005 BUDGET	INCREASE (DECREASE)	% CHG
A100-421-10-43101	MEDICAL CARE - PRISONERS	150	200	50	33.3%
A100-421-10-43105	DISPATCH SERVICES	356,733	356,733	-	-
A100-421-10-43150	LABORATORY-TOXICOLOGIST	250	-	(250)	-100.0%
A100-421-10-43185	CLEANING SERVICE	500	-	(500)	-100.0%
A100-421-10-43210	TELEPHONE SERVICES	27,000	26,000	(1,000)	-3.7%
A100-421-10-43220	POSTAGE	6,000	6,000	-	-
A100-421-10-43540	PRINTING	2,000	2,000	-	-
A100-421-10-43610	GENERAL LIABILITY	13,610	8,910	(4,700)	-34.5%
A100-421-10-43630	AUTOMOBILE INSURANCE	900	760	(140)	-15.6%
A100-421-10-43860	UTILITIES	31,000	31,000	-	-
A100-421-10-44010	BUILDING-REPAIR & MAINTENANCE	3,000	3,000	-	-
A100-421-10-44040	MACH & EQUIP-REPAIR & MTCE	6,000	4,000	(2,000)	-33.3%
A100-421-10-44180	RENTALS	15,150	15,000	(150)	-1.0%
A100-421-10-44190	CITY EQUIPMENT RENTAL	5,100	4,400	(700)	-13.7%
A100-421-10-44195	CITY RADIO SYSTEM RENTAL	870	870	-	-
A100-421-10-44310	CASH SHORT	-	100	100	-
A100-421-10-44330	DUES AND SUBSCRIPTIONS	2,500	2,100	(400)	-16.0%
A100-421-10-44360	TOWING CHARGES	29,000	32,000	3,000	10.3%
A100-421-10-44370	TRAVEL, TRAINING, CONFERENCES	9,640	10,000	360	3.7%
A100-421-10-44387	PARKING TICKET SERVICES	-	30,000	30,000	-
radii da	POLICE - ADMINISTRATION EXPENDITURES	1,562,675	1,426,037	(136,638)	-8.7%
A100-421-15-41010	FULL-TIME EMPLOYEES-REGULAR	65,432	65,628	196	0.3%
A100-421-15-41210	PERA CONTRIBUTIONS	3,617	3,628	11	0.3%
A100-421-15-41220	FICA CONTRIBUTIONS	5,004	5,018	14	0.3%
A100-421-15-41310	HEALTH INSURANCE	5,711	6,232	521	9.1%
A100-421-15-41330	LIFE INSURANCE	40	40	-	-
A100-421-15-41510	WORKER'S COMPENSATION	499	334	(165)	-33.1%
A100-421-15-42080	OFFICE SUPPLIES	780	780	-	-
A100-421-15-42120	MOTOR FUELS	175	-	(175)	-100.0%
A100-421-15-42190	OPERATING SUPPLIES	7,600	7,600	-	-
A100-421-15-42400	SMALL TOOLS & MINOR EQUIPMENT	1,000	1,000	-	-
A100-421-15-43090	ELECTRONIC DATA PROCESSING	3,580	3,580	-	-
A100-421-15-43100	PROFESSIONAL SERVICES	1,000	1,000	-	-
A100-421-15-43210	TELEPHONE SERVICES	180	150	(30)	-16.7%
A100-421-15-43220	POSTAGE	1,000	1,200	200	20.0%
A100-421-15-43345	MILEAGE	250	250	-	-
A100-421-15-43540	PRINTING	750	500	(250)	-33.3%
A100-421-15-43630	AUTOMOBILE INSURANCE	340	200	(140)	-41.2%
A100-421-15-44040	MACH & EQUIP-REPAIR & MTCE	1,750	-	(1,750)	-100.0%
A100-421-15-44180	RENTALS	-	100	100	-
A100-421-15-44190	CITY EQUIPMENT RENTAL	1,040	1,050	10	1.0%
A100-421-15-44195	CITY RADIO SYSTEM RENTAL	130	130	-	-
A100-421-15-44330	DUES AND SUBSCRIPTIONS	50	75	25	50.0%

Account	Description	2004 BUDGET	2005 BUDGET	INCREASE (DECREASE)	% CHG
A100-421-15-44370	TRAVEL, TRAINING, CONFERENCES	1,590	1,600	10	0.6%
a transfer and a photograph	COMMUNITY POLICING EXPENDITURES	ւդ երբ ։ 101,518	100,095	(1,423)	-1.4%
A100-421-21-41010	FULL-TIME EMPLOYEES-REGULAR	365,283	358,787	(6,496)	-1.8%
A100-421-21-41020	FULL-TIME EMPLOYEES-OVERTIME	25,000	25,000	-	-
A100-421-21-41120	LONGEVITY AND EDUCATIONAL	4,745	5,000	255	5.4%
A100-421-21-41210	PERA CONTRIBUTIONS	36,299	34,962	(1,337)	-3.7%
A100-421-21-41220	FICA CONTRIBUTIONS	3,256	3,903	647	19.9%
A100-421-21-41310	HEALTH INSURANCE	24,840	32,436	7,596	30.6%
A100-421-21-41330	LIFE INSURANCE	264	264	-	-
A100-421-21-41510	WORKER'S COMPENSATION	12,051	13,310	1,259	10.4%
A100-421-21-42120	MOTOR FUELS	4,000	4,120	120	3.0%
A100-421-21-42190	OPERATING SUPPLIES	8,000	8,240	240	3.0%
A100-421-21-43100	PROFESSIONAL SERVICES	1,000	3,000	2,000	200.0%
A100-421-21-43210	TELEPHONE SERVICES	4,000	4,170	170	4.3%
A100-421-21-43610	GENERAL LIABILITY	4,160	2,800	(1,360)	-32.7%
A100-421-21-43630	AUTOMOBILE INSURANCE	3,170	1,710	(1,460)	-46.1%
A100-421-21-44040	MACH & EQUIP-REPAIR & MTCE	5,000	5,150	150	3.0%
A100-421-21-44190	CITY EQUIPMENT RENTAL	12,880	12,700	(180)	-1.4%
A100-421-21-44195	CITY RADIO SYSTEM RENTAL	7,400	7,400	-	-
A100-421-21-44330	DUES AND SUBSCRIPTIONS	417	1,550	1,133	271.7%
A100-421-21-44370	TRAVEL, TRAINING, CONFERENCES	10,660	11,000	340	3.2%
A100-421-21-44380	INVESTIGATIVE-TRAVEL	1,000	1,000	-	-
A100-421-21-44385	CONTINGENCIES	5,000	5,150	150	3.0%
	POLICE - INVESTIGATIVE EXPENDITURES	538,425	541,652	3,227	0.6%
A100-421-23-41010	FULL-TIME EMPLOYEES-REGULAR	1,745,772	1,827,086	81,314	4.7%
A100-421-23-41020	FULL-TIME EMPLOYEES-OVERTIME	85,000	85,000	-	-
A100-421-23-41120	LONGEVITY AND EDUCATIONAL	11,835	12,000	165	1.4%
A100-421-23-41210	PERA CONTRIBUTIONS	174,348	171,672	(2,676)	-1.5%
A100-421-23-41220	FICA CONTRIBUTIONS	20,667	20,808	141	0.7%
A100-421-23-41310	HEALTH INSURANCE	142,740	169,956	27,216	19.1%
A100-421-23-41330	LIFE INSURANCE	1,278	1,272	(6)	-0.5%
A100-421-23-41510	WORKER'S COMPENSATION	57,905	65,049	7,144	12.3%
A100-421-23-42070	TRAINING AND INSTRUCTIONAL SUP	1,500	1,000	(500)	-33.3%
A100-421-23-42120	MOTOR FUELS	40,000	40,000	-	-
A100-421-23-42190	OPERATING SUPPLIES	22,900	18,000	(4,900)	-21.4%
A100-421-23-42400	SMALL TOOLS & MINOR EQUIPMENT	2,500	-	(2,500)	-100.0%
A100-421-23-43050	MEDICAL AND DENTAL FEES	-	100	100	-
A100-421-23-43100	PROFESSIONAL SERVICES	3,276	3,000	(276)	-8.4%
A100-421-23-43210	TELEPHONE SERVICES	12,000	12,360	360	3.0%
A100-421-23-43610	GENERAL LIABILITY	20,920	14,180	(6,740)	-32.2%
A100-421-23-43630	AUTOMOBILE INSURANCE	6,830	6,310	(520)	-7.6%
A100-421-23-44040	MACH & EQUIP-REPAIR & MTCE	52,000	44,800	(7,200)	-13.8%
A100-421-23-44190	CITY EQUIPMENT RENTAL	80,040	80,500	460	0.6%

Account	Description	2004 BUDGET	2005 BUDGET	INCREASE (DECREASE)	% CHG
A100-421-23-441	95 CITY RADIO SYSTEM RENTAL	56,700	56,700	-	-
A100-421-23-443	30 DUES AND SUBSCRIPTIONS	336	400	64	19.0%
A100-421-23-443	70 TRAVEL, TRAINING, CONFERENCES	23,770	38,470	14,700	61.8%
	POLICE - PATROL EXPENDITURES	2,562,317	2,668,663	106,346	4.2%
A100-421-24-410	10 FULL-TIME EMPLOYEES- REGULAR	43,882	44,517	635	1.4%
A100-421-24-410	20 FULL-TIME EMPLOYEES-OVERTIME	2,000	4,000	2,000	100.0%
A100-421-24-411	20 LONGEVITY AND EDUCATIONAL	830	900	70	8.4%
A100-421-24-412	10 PERA CONTRIBUTIONS	4,271	4,390	119	2.8%
A100-421-24-412	20 FICA CONTRIBUTIONS	666	645	(21)	-3.2%
A100-421-24-413	10 HEALTH INSURANCE	3,420	3,732	312	9.1%
A100-421-24-413	30 LIFE INSURANCE	24	24	-	-
A100-421-24-415	10 WORKER'S COMPENSATION	1,415	1,690	275	19.4%
A100-421-24-421	20 MOTOR FUELS	720	1,000	280	38.9%
A100-421-24-421	90 OPERATING SUPPLIES	4,447	2,000	(2,447)	-55.0%
A100-421-24-432	10 TELEPHONE SERVICES	360	350	(10)	-2.8%
A100-421-24-436	30 AUTOMOBILE INSURANCE	430	410	(20)	-4.7%
A100-421-24-440	40 MACH & EQUIP-REPAIR & MTCE	500	500	-	-
A100-421-24-441	80 RENTALS	-	452	452	-
A100-421-24-441	90 CITY EQUIPMENT RENTAL	2,370	2,370	-	-
A100-421-24-441	95 CITY RADIO SYSTEM RENTAL	710	710	-	-
A100-421-24-443	30 DUES AND SUBSCRIPTIONS	180	200	20	11.1%
A100-421-24-443	70 TRAVEL, TRAINING, CONFERENCES	1,500	1,500	-	-
	POLICE - D A R E EXPENDITURES	67,725	69,390	1,665	2.5%
A100-421-25-410	10 FULL-TIME EMPLOYEES-REGULAR	26,998	43,232	16,234	60.1%
A100-421-25-412	10 PERA CONTRIBUTIONS	1,492	2,390	898	60.2%
A100-421-25-412	20 FICA CONTRIBUTIONS	2,064	3,306	1,242	60.2%
A100-421-25-413	10 HEALTH INSURANCE	-	6,288	6,288	-
A100-421-25-413	30 LIFE INSURANCE	-	24	24	-
A100-421-25-415	10 WORKER'S COMPENSATION	299	410	111	37.1%
A100-421-25-421	70 CLOTHING	-	500	500	-
A100-421-25-421	90 OPERATING SUPPLIES	11,070	1,000	(10,070)	-91.0%
A100-421-25-432	10 TELEPHONE SERVICES	-	200	200	-
A100-421-25-443	70 TRAVEL, TRAINING, CONFERENCES	-	1,000	1,000	<u>-</u>
	POLICE - YOUTH SERVICES EXPENDITURES	41,923	58,350	16,427	- 39.2%
A100-421-26-421	70 CLOTHING	2,114	2,114	-	-
A100-421-26-421	90 OPERATING SUPPLIES	400	516	116	29.0%
A100-421-26-440	40 MACH & EQUIP-REPAIR & MTCE	300	300	-	-
A100-421-26-443	30 DUES AND SUBSCRIPTIONS	120	120	-	-
A100-421-26-443	70 TRAVEL, TRAINING, CONFERENCES	1,000	1,000	-	-
	POLICE - BIKE PATROL EXPENDITURES	3,934	4,050	116	2.9%
A100-421-27-421	90 OPERATING SUPPLIES	8,035	-	(8,035)	-100.0%
A100-421-27-424	00 SMALL TOOLS & MINOR EQUIPMENT	315	-	(315)	-100.0%
A100-421-27-431	00 PROFESSIONAL SERVICES	-	12,880	12,880	-

A100-421-27-44370 TAVALL TRAINING, COMPRERENCES 3,940 -7	Account	Description	2004 BUDGET	2005 BUDGET	INCREASE (DECREASE)	% CHG
POLICE - TACTICAL TEAM EXPENDITURES 12,800 4,000 1,880 37.0% A10042128-42490 OPERATING SUPPLIES 2,920 4,000 1,880 37.0% A10042128-42490 SMALL TOOLS & MINOR EQUIPMENT 1,160 -	A100-421-27-443	330 DUES AND SUBSCRIPTIONS	210	-	(210)	-100.0%
A100-421-28-42190 OPERATING SUPPLIES 2,920	A100-421-27-443	370 TRAVEL, TRAINING, CONFERENCES	3,940	-	(3,940)	-100.0%
A100-421-28-42100 PROFESSIONAL SERVICES - 6,000 6,000 - 6,000 6,000 - 6,000 6,	al de la grande de la companya de la	POLICE - TACTICAL TEAM EXPENDITURES	12,500.	12,880	380	3.0%
A100-421-28-44370 PROFESSIONAL SERVICES - 8,000 100 100 50.0% A100-421-28-44330 DUES AND SUBSCRIPTIONS 200 100 100 50.0% A100-421-28-44370 TRAVEL, TRAINING, CONFERENCES 1,850 2,210 360 109.5% Foliate 1,850 100.8% 100.8% 100.8% 100.8% 100.421-30-41010 FULL-TIME EMPLOYEES-REQULAR 140,797 63.398 7(73.99) -55.0% A100-421-30-41010 PULL-TIME EMPLOYEES-REQULAR 140,797 63.398 7(73.99) -55.0% A100-421-30-41210 PERA CONTRIBUTIONS 7,865 3,814 (4,251) 54.0% A100-421-30-41210 PERA CONTRIBUTIONS 10,877 4,988 6,879 54.0% A100-421-30-41210 PERA CONTRIBUTIONS 10,877 4,988 6,879 54.0% A100-421-30-41210 PERA CONTRIBUTIONS 10,877 4,988 6,879 54.0% A100-421-30-41210 PERA CONTRIBUTIONS 10,870 4,898 6,879 54.0% A100-421-30-41210 PERA CONTRIBUTIONS 10,870 4,898 6,879 54.0% A100-421-30-41210 WORKER'S COMPENSATION 1,580 6,200 2,800	A100-421-28-421	90 OPERATING SUPPLIES	2,920	4,000	1,080	37.0%
A100-421-28-44370 DUES AND SUBSCRIPTIONS 1,850 2,210 360 19.5% 19.5% 19.00421-28-44370 TRAVEL, TRAINING, CONFERENCES 1,850 2,210 360 19.5% 19.5% 19.00421-304-41010 FULL-TIME EMPLOYEES-REGULAR 140,767 63.386 (77.39) 55.0% A100-421-304-41020 FULL-TIME EMPLOYEES-OVERTIME 2,000 2,000 -0.0 -0.0 -0.00 1.00 1.00 1.00 1.00	A100-421-28-424	100 SMALL TOOLS & MINOR EQUIPMENT	1,160	-	(1,160)	-100.0%
A100-421-28-44370 TRAVEL, TRAINING, CONFERENCES 1,850 1,2310 1,680 10,58% 10,03% 1,004/21-30-41010 FULL-TIME EMPLOYEES-REQULAR 140,737 63,388 77,389) 56,0% 1,004/21-30-41210 PERA COMTRIBUTIONS 7,865 3,614 (4,251 5-4,0% 1,004/21-30-41210 PERA COMTRIBUTIONS 10,377 4,988 (6,879 5-4,0% 1,004/21-30-41210 PERA COMTRIBUTIONS 16,860 8,864 (8,016 4-8,1% 1,004/21-30-41210 PERA COMTRIBUTIONS 1,582 622 (960 6-0,7% 1,004/21-30-41210 WORKERS COMPENSATION 1,582 622 (960 6-0,7% 1,004/21-30-41210 MOTOR FUELS 5,500 5,500 - - -	A100-421-28-431	00 PROFESSIONAL SERVICES	-	6,000	6,000	-
POLICE - K-9 UNIT EXPENDITURES 6,130 12,310 6,180 106.8%	A100-421-28-443	30 DUES AND SUBSCRIPTIONS	200	100	(100)	-50.0%
A100-421-30-41010 FULL-TIME EMPLOYEES-REGULAR 140,797 83,398 (77,399) -55.0% A100-421-30-41020 FULL-TIME EMPLOYEES-OVERTIME 2,000 2,000 A100-421-30-41210 PERA COMTRIBUTIONS 7,865 3,614 (4,251) -54.0% A100-421-30-41210 PICA CONTRIBUTIONS 10,877 4,998 (6,879) -54.0% A100-421-30-41210 PICA CONTRIBUTIONS 10,877 4,998 (6,879) -54.0% A100-421-30-41210 PICA CONTRIBUTIONS 10,877 4,998 (6,879) -54.0% A100-421-30-41310 HEALTH INSURANCE 16,880 8,684 (8,016) -48.1% A100-421-30-41310 UPE INSURANCE 99 48 (48) -50.0% A100-421-30-41510 WORKER'S COMPENSATION 1,582 622 (960) -60.7% A100-421-30-42120 MOTOR FUELS 5,500 5,500	A100-421-28-443	370 TRAVEL, TRAINING, CONFERENCES	1,850	2,210	360	19.5%
A100-421-30-41020 FULL-TIME EMPLOYEES-OVERTIME 2,000 2,000 - - A100-421-30-41210 PERA COMTRIBUTIONS 7,866 3,614 (4,251) -54,0% A100-421-30-41210 PERA COMTRIBUTIONS 10,877 4,998 (5,879) -54,0% A100-421-30-41310 HEALTH INSURANCE 16,860 8,684 (8,016) -84,1% A100-421-30-41310 UFEINSURANCE 96 48 (88) -50,0% A100-421-30-42120 MOTOR FUELS 5,500 5,500 - - A100-421-30-42170 COTHING 2,600 2,600 - - A100-421-30-42100 OPERATING SUPPLIES 1,500 1,200 (400) -55,0% A100-421-30-42101 COLTHING 3,00 1,500 200 -10,00 A100-421-30-4210 OPERATING SUPPLIES 1,300 1,500 200 15,50 A100-421-30-4210 OPERATING SUPPLIES 1,300 1,500 200 10,00% A100-421-30-43210 TELEPHONE SERVICES 1,300 1,500 20 15,4% A100-421-30-43210 OPERATING SUPPLIES 1,300 1,00 <t< td=""><td></td><td>POLICE - K-9 UNIT EXPENDITURES</td><td>6,130</td><td>12,310</td><td>6,180</td><td>100.8%</td></t<>		POLICE - K-9 UNIT EXPENDITURES	6,130	12,310	6,180	100.8%
A100-421-30-41210 PERA COMTRIBUTIONS 7,885 3,614 (4,251) -54.0% A100-421-30-41220 FICA CONTRIBUTIONS 10,877 4,998 (5,879) -54.0% A100-421-30-41330 LIFE INSURANCE 16,680 3,684 (8,016) -48.1% A100-421-30-41330 LIFE INSURANCE 96 48 (48) -50.0% A100-421-30-41330 MOTOR FUELS 5,500 5,500 - - A100-421-30-42120 MOTOR FUELS 5,500 5,500 - - A100-421-30-42170 CLOTHING 2,600 2,500 - - A100-421-30-42100 OPERATING SUPPLIES 1,600 1,200 (400) -25,0% A100-421-30-4210 OPERATING SUPPLIES 1,600 1,200 (400) -25,0% A100-421-30-4210 OPERATING SUPPLIES 1,600 1,200 (400) -25,0% A100-421-30-4210 OPERATING SUPPLIES 1,300 1,200 (400) -25,0% A100-421-30-43010 FERDAL LIABILITY 1,	A100-421-30-410	010 FULL-TIME EMPLOYEES-REGULAR	140,797	63,398	(77,399)	-55.0%
A100-421-30-41220 FICA CONTRIBUTIONS 10,877 4,998 (5,879) -54.0% A100-421-30-41310 HEALTH INSURANCE 16,800 8,864 (8,016) -48.1% A100-421-30-41330 LIFE INSURANCE 96 48 (48) -50.0% A100-421-30-41510 WORKER'S COMPENSATION 1,582 622 (960) -60.7% A100-421-30-42120 MOTOR FUELS 5,500 5,500	A100-421-30-410	20 FULL-TIME EMPLOYEES-OVERTIME	2,000	2,000	-	-
A100-421-30-41310 HEALTH INSURANCE 16,680 8,664 (8.015) -48.1 A100-421-30-41330 LIFE INSURANCE 96 48 (48) -50.0 A100-421-30-41510 WORKER'S COMPENSATION 1,582 622 (960) -60.7 A100-421-30-42120 MOTOR FUELS 5,500 5,500 -	A100-421-30-412	10 PERA COMTRIBUTIONS	7,865	3,614	(4,251)	-54.0%
A100-421-30-41330 LIFE INSURANCE 96 48 (48) -50.0% A100-421-30-41510 WORKER'S COMPENSATION 1,582 622 (960) -60.7% A100-421-30-42120 MOTOR FUELS 5,500 5,500 - - A100-421-30-42170 CLOTHING 2,600 2,600 - - A100-421-30-42190 OPERATING SUPPLIES 1,600 1,200 (400) -25.0% A100-421-30-42190 SMALL TOOLS & MINOR EQUIPMENT 1,000 - (1,000) -100.0% A100-421-30-43210 TELEPHONE SERVICES 1,300 1,270 (410) -24.4% A100-421-30-43340 PRINTING 300 - (300) -100.0% A100-421-30-43510 GENERAL LIABILITY 1,680 1,270 (410) -24.4% A100-421-30-44306 ALTOMOBILE INSURANCE 920 880 (40) -4.3% A100-421-30-443190 CITY EQUIPMENT RENTAL 1,020 1,020 - - A100-421-30-44190 CITY EQUIPMENT RENTAL	A100-421-30-412	20 FICA CONTRIBUTIONS	10,877	4,998	(5,879)	-54.0%
A100-421-30-41510 WORKER'S COMPENSATION 1,582 622 (960) 6-0.7% A100-421-30-42120 MOTOR FUELS 5,500 5,500 - A100-421-30-42120 COTHING 2,600 2,600 - A100-421-30-42190 OPERATING SUPPLIES 1,600 1,200 (400) -25.0% A100-421-30-42190 OPERATING SUPPLIES 1,600 1,200 (400) -25.0% A100-421-30-4210 TELEPHONE SERVICES 1,300 1,500 200 15.4% A100-421-30-43210 TELEPHONE SERVICES 1,300 1,500 200 15.0% A100-421-30-43540 PRINTING 300 - (300) -100.0% A100-421-30-43540 PRINTING 300 - (300) -24.4% A100-421-30-43540 PRINTING 300 - (410) -24.4% A100-421-30-44590 CITY RADIO SYSTEM RENTAL 5,430 6,200 770 14.2% A100-421-30-44190 CITY EQUIPMENT RENTAL 5,430 6,200 770 14.2% A100-421-30-44390 TRAVEL, TRAINING, CONFERENCES 900 900 - (500) -	A100-421-30-413	10 HEALTH INSURANCE	16,680	8,664	(8,016)	-48.1%
A100-421-30-42120 MOTOR FUELS 5.500 5.500 A100-421-30-42170 CLOTHING 2.600 2.600 A100-421-30-42170 CLOTHING 2.600 2.600 A100-421-30-42170 OPERATING SUPPLIES 1.600 1.200 (400) -25.0% A100-421-30-42400 SMALL TOOLS & MINOR EQUIPMENT 1.000 (1,000) -100.0% A100-421-30-43210 TELEPHONE SERVICES 1.300 1.500 200 15.4% A100-421-30-43540 PRINTING 300 - (300) - 100.0% A100-421-30-43540 PRINTING 300 - (300) - 100.0% A100-421-30-43610 GENERAL LIABILITY 1.680 1.270 (410) -24.4% A100-421-30-43630 AUTOMOBILE INSURANCE 920 880 (40)	A100-421-30-413	330 LIFE INSURANCE	96	48	(48)	-50.0%
A100-421-30-42170 CLOTHING 2,600 2,600 - <	A100-421-30-415	10 WORKER'S COMPENSATION	1,582	622	(960)	-60.7%
A100-421-30-42190 OPERATING SUPPLIES 1,600 1,200 (400) -25.0% A100-421-30-42400 SMALL TOOLS & MINOR EQUIPMENT 1,000 - (1,000) -100.0% A100-421-30-43210 TELEPHONE SERVICES 1,300 1,500 200 15.4% A100-421-30-43510 PRINTING 300 - (300) -100.0% A100-421-30-43610 GENERAL LIABILITY 1,680 1,270 (410) -24.4% A100-421-30-43630 AUTOMOBILE INSURANCE 920 880 (40) -4.3% A100-421-30-44040 MACH & EQUIP-REPAIR & MTCE 4,000 4,000 - - - A100-421-30-44490 CITY EQUIPMENT RENTAL 5,430 6,200 770 14.2% A100-421-30-44430 CITY RADIO SYSTEM RENTAL 1,020 1,020 - - A100-421-30-44330 DUES AND SUBSCRIPTIONS 90 90 - - A100-421-30-44330 TRAVEL, TRAINING, CONFERENCES 35.000 38.000 3,000 8.6% A100-421	A100-421-30-421	20 MOTOR FUELS	5,500	5,500	-	-
A100-421-30-42400 SMALL TOOLS & MINOR EQUIPMENT 1,000 - (1,000) -100.0% A100-421-30-43210 TELEPHONE SERVICES 1,300 1,500 200 15.4% A100-421-30-43240 PRINTING 300 - (300) -100.0% A100-421-30-43610 GENERAL LIABILITY 1,680 1,270 (410) -24.4% A100-421-30-43630 AUTOMOBILE INSURANCE 920 880 (40) -3.3% A100-421-30-44040 MACH & EQUIP-REPAIR & MTCE 4,000 4,000 - - A100-421-30-44190 CITY EQUIPMENT RENTAL 5,430 6,200 770 14.2% A100-421-30-44190 CITY RADIO SYSTEM RENTAL 1,020 1,020 - - A100-421-30-44330 DUES AND SUBSCRIPTIONS 90 90 - - - A100-421-30-44330 DUES AND SUBSCRIPTIONS 90 2,000 1,100 122.2% A100-421-30-44385 ANIMAL CARE 35,000 38,000 3,000 8.6% A100-421-90-41010	A100-421-30-421	70 CLOTHING	2,600	2,600	-	-
A100-421-30-43210 TELEPHONE SERVICES 1,300 1,500 200 15.4% A100-421-30-43540 PRINTING 300 - (300) -100.0% A100-421-30-43610 GENERAL LIABILITY 1,680 1,270 (410) -24.4% A100-421-30-43630 AUTOMOBILE INSURANCE 920 880 (40) -4.3% A100-421-30-44040 MACH & EQUIP-REPAIR & MTCE 4,000 4,000 - - A100-421-30-44190 CITY EQUIPMENT RENTAL 5,430 6,200 770 14.2% A100-421-30-44195 CITY RADIO SYSTEM RENTAL 1,020 1,020 - - A100-421-30-44195 CITY RADIO SYSTEM RENTAL 1,020 1,020 - - A100-421-30-44385 AND SUBSCRIPTIONS 90 90 - - - A100-421-30-44385 ANIMAL CARE 35,000 38,000 3,000 8.6% COMMUNITY SERVICE OFFICERS EXPENDITURES 241,237 147,604 (93,633) -38.8% A100-421-90-41010 FULL-TIME EMPLOY	A100-421-30-421	90 OPERATING SUPPLIES	1,600	1,200	(400)	-25.0%
A100-421-30-43540 PRINTING 300 - (300) -100.0% A100-421-30-43610 GENERAL LIABILITY 1,680 1,270 (410) -24.4% A100-421-30-43630 AUTOMOBILE INSURANCE 920 880 (40) -4.3% A100-421-30-44040 MACH & EQUIP-REPAIR & MTCE 4,000 4,000 - - - A100-421-30-44190 CITY EQUIPMENT RENTAL 5,430 6,200 770 14.2% A100-421-30-44195 CITY RADIO SYSTEM RENTAL 1,020 1,020 - - A100-421-30-44330 DUES AND SUBSCRIPTIONS 90 90 - - A100-421-30-44385 ANIMAL CARE 35,000 38,000 3,000 8.6% COMMUNITY SERVICE OFFICERS EXPENDITURES 241,237 147,604 (93,633) -38.8% A100-421-90-41010 FULL-TIME EMPLOYEES-REGULAR 163,693 146,934 (16,759) -10.2% A100-421-90-41120 FULL-TIME EMPLOYEES-CVERTIME 53,907 20,661 (33,246) -61.7% A100-421-	A100-421-30-424	00 SMALL TOOLS & MINOR EQUIPMENT	1,000	-	(1,000)	-100.0%
A100-421-30-43810 GENERAL LIABILITY 1,680 1,270 (410) -24.4% A100-421-30-43830 AUTOMOBILE INSURANCE 920 880 (40) -4.3% A100-421-30-44040 MACH & EQUIP-REPAIR & MTCE 4,000 4,000 - - A100-421-30-44190 CITY EQUIPMENT RENTAL 5,430 6,200 770 14.2% A100-421-30-44195 CITY RADIO SYSTEM RENTAL 1,020 1,020 - - A100-421-30-44330 DUES AND SUBSCRIPTIONS 90 90 - - A100-421-30-44330 DUES AND SUBSCRIPTIONS 900 2,000 1,100 122.2% A100-421-30-44330 TRAVEL, TRAINING, CONFERENCES 900 2,000 1,100 122.2% A100-421-30-44385 ANIMAL CARE 35,000 38,000 3,000 8.6% COMMUNITY SERVICE OFFICERS EXPENDITURES 241,237 147,604 (93,633) -38.8% A100-421-90-41100 FULL-TIME EMPLOYEES-REGULAR 163,693 146,934 (16,759) -10.2% A100-421-90-41102	A100-421-30-432	10 TELEPHONE SERVICES	1,300	1,500	200	15.4%
A100-421-30-43630 AUTOMOBILE INSURANCE 920 880 (40) -4.3% A100-421-30-44040 MACH & EQUIP-REPAIR & MTCE 4,000 4,000 - - A100-421-30-44190 CITY EQUIPMENT RENTAL 5,430 6,200 770 14.2% A100-421-30-44195 CITY RADIO SYSTEM RENTAL 1,020 1,020 - - A100-421-30-44330 DUES AND SUBSCRIPTIONS 90 90 - - A100-421-30-44370 TRAVEL, TRAINING, CONFERENCES 900 2,000 1,100 122.2% A100-421-30-44385 ANIMAL CARE 35,000 38,000 3,000 8.6% COMMUNITY SERVICE OFFICERS EXPENDITURES 241,237 147,604 (93,633) -38.8% A100-421-90-41010 FULL-TIME EMPLOYEES-REGULAR 163,693 146,934 (16,759) -10.2% A100-421-90-41102 FULL-TIME EMPLOYEES-OVERTIME 53,907 20,661 (33,246) -61.7% A100-421-90-41110 LONGEVITY AND EDUCATIONAL 3,305 1,655 (1,650) -49.9% A100-421-90-41210 PERA CONTRIBUTIONS 2,573 2,130 (443) </td <td>A100-421-30-435</td> <td>40 PRINTING</td> <td>300</td> <td>-</td> <td>(300)</td> <td>-100.0%</td>	A100-421-30-435	40 PRINTING	300	-	(300)	-100.0%
A100-421-30-44040 MACH & EQUIP-REPAIR & MTCE 4,000 4,000 - - - A100-421-30-44190 CITY EQUIPMENT RENTAL 5,430 6,200 770 14.2% A100-421-30-44195 CITY RADIO SYSTEM RENTAL 1,020 1,020 - - A100-421-30-44330 DUES AND SUBSCRIPTIONS 90 90 90 - - A100-421-30-44370 TRAVEL, TRAINING, CONFERENCES 900 2,000 1,100 122.2% A100-421-30-44385 ANIMAL CARE 35,000 38,000 3,000 8.6% COMMUNITY SERVICE OFFICERS EXPENDITURES 241,237 147,604 (93,633) -38,8% A100-421-90-41010 FULL-TIME EMPLOYEES-REGULAR 163,693 146,934 (16,759) -10.2% A100-421-90-41020 FULL-TIME EMPLOYEES-OVERTIME 53,907 20,661 (33,246) -61.7% A100-421-90-41120 LICATIONAL 3,305 1,655 (1,650) -49.9% A100-421-90-41210 PERA CONTRIBUTIONS 2,573 2,130 (443) -17.2% A100-421-90-41310 HEALTH INSURANCE 15,840	A100-421-30-436	10 GENERAL LIABILITY	1,680	1,270	(410)	-24.4%
A100-421-30-44190 CITY EQUIPMENT RENTAL 5,430 6,200 770 14.2% A100-421-30-44195 CITY RADIO SYSTEM RENTAL 1,020 1,020 - - A100-421-30-44390 DUES AND SUBSCRIPTIONS 90 90 - - A100-421-30-44370 TRAVEL, TRAINING, CONFERENCES 900 2,000 1,100 122.2% A100-421-30-44385 ANIMAL CARE 35,000 38,000 3,000 8.6% COMMUNITY SERVICE OFFICERS EXPENDITURES 241,237 147,604 93,633 -38.8% A100-421-90-41010 FULL-TIME EMPLOYEES-REGULAR 163,693 146,934 (16,759) -10.2% A100-421-90-41020 FULL-TIME EMPLOYEES-OVERTIME 53,907 20,661 (33,246) -61.7% A100-421-90-41120 LONGEVITY AND EDUCATIONAL 3,305 1,655 (1,650) -49.9% A100-421-90-41210 PERA CONTRIBUTIONS 16,512 13,662 (2,850) -17.3% A100-421-90-41310 HEALTH INSURANCE 15,840 16,308 468 3.0%	A100-421-30-436	30 AUTOMOBILE INSURANCE	920	880	(40)	-4.3%
A100-421-30-44195 CITY RADIO SYSTEM RENTAL A100-421-30-44330 DUES AND SUBSCRIPTIONS 90 90 90 - A100-421-30-44370 TRAVEL, TRAINING, CONFERENCES 900 2,000 1,100 122.2% A100-421-30-44385 ANIMAL CARE 35,000 38,000 3,000 8.6% COMMUNITY SERVICE OFFICERS EXPENDITURES 241,237 147,604 (93,633) -38.8% A100-421-90-41010 FULL-TIME EMPLOYEES-REGULAR 163,693 146,934 (16,759) -10.2% A100-421-90-41020 FULL-TIME EMPLOYEES-OVERTIME 53,907 20,661 (33,246) -61.7% A100-421-90-41120 LONGEVITY AND EDUCATIONAL 3,305 1,655 (1,650) -49.9% A100-421-90-41210 PERA CONTRIBUTIONS 16,512 13,662 (2,850) -17.3% A100-421-90-41220 FICA CONTRIBUTIONS 2,573 2,130 (443) -17.2% A100-421-90-41310 HEALTH INSURANCE 15,840 16,308 468 3.0% A100-421-90-41310 WORKER'S COMPENSATION 5,475 5,082 (393) -7.2% A100-421-90-4150 WORKER'S COMPENSATION 5,475 5,082 (393) -7.2% A100-421-90-42120 MOTOR FUELS 4,669 5,079 410 8.8% A100-421-90-42120 MOTOR FUELS 10,350 21,434 11,084 107.1%	A100-421-30-440	40 MACH & EQUIP-REPAIR & MTCE	4,000	4,000	-	-
A100-421-30-44330 DUES AND SUBSCRIPTIONS 90 90 - - - A100-421-30-44370 TRAVEL, TRAINING, CONFERENCES 900 2,000 1,100 122.2% A100-421-30-44385 ANIMAL CARE 35,000 38,000 3,000 8.6% COMMUNITY SERVICE OFFICERS EXPENDITURES 241,237 147,604 (93,633) -38.8% A100-421-90-41010 FULL-TIME EMPLOYEES-REGULAR 163,693 146,934 (16,759) -10.2% A100-421-90-41020 FULL-TIME EMPLOYEES-OVERTIME 53,907 20,661 (33,246) -61.7% A100-421-90-41120 LONGEVITY AND EDUCATIONAL 3,305 1,655 (1,650) -49.9% A100-421-90-41210 PERA CONTRIBUTIONS 16,512 13,662 (2,850) -17.3% A100-421-90-41220 FICA CONTRIBUTIONS 2,573 2,130 (443) -17.2% A100-421-90-41310 HEALTH INSURANCE 15,840 16,308 468 3.0% A100-421-90-41310 WORKER'S COMPENSATION 5,475 5,082 (393)	A100-421-30-441	90 CITY EQUIPMENT RENTAL	5,430	6,200	770	14.2%
A100-421-30-44370 TRAVEL, TRAINING, CONFERENCES 900 2,000 1,100 122.2% A100-421-30-44385 ANIMAL CARE 35,000 38,000 3,000 8.6% COMMUNITY SERVICE OFFICERS EXPENDITURES 241,237 147,604 (93,633) -38.8% A100-421-90-41010 FULL-TIME EMPLOYEES-REGULAR 163,693 146,934 (16,759) -10.2% A100-421-90-41020 FULL-TIME EMPLOYEES-OVERTIME 53,907 20,661 (33,246) -61.7% A100-421-90-41120 LONGEVITY AND EDUCATIONAL 3,305 1,655 (1,650) -49.9% A100-421-90-41210 PERA CONTRIBUTIONS 16,512 13,662 (2,850) -17.3% A100-421-90-41220 FICA CONTRIBUTIONS 2,573 2,130 (443) -17.2% A100-421-90-41310 HEALTH INSURANCE 15,840 16,308 468 3.0% A100-421-90-41330 LIFE INSURANCE 90 72 (18) -20.0% A100-421-90-41510 WORKER'S COMPENSATION 5,475 5,082 (393) -7.2% A100-421-90-42080 OFFICE SUPPLIES 4,669 5,079 410 8.8% A100-421-90-42120 MOTOR FUELS 2,240 2,240 A100-421-90-42190 OPERATING SUPPLIES 10,350 21,434 11,084 107.1%	A100-421-30-441	95 CITY RADIO SYSTEM RENTAL	1,020	1,020	-	-
A100-421-30-44385 ANIMAL CARE COMMUNITY SERVICE OFFICERS EXPENDITURES A100-421-90-41010 FULL-TIME EMPLOYEES-REGULAR A100-421-90-41020 FULL-TIME EMPLOYEES-OVERTIME A100-421-90-41102 LONGEVITY AND EDUCATIONAL A100-421-90-41120 LONGEVITY AND EDUCATIONAL A100-421-90-41210 PERA CONTRIBUTIONS A100-421-90-41220 FICA CONTRIBUTIONS A100-421-90-41310 HEALTH INSURANCE A100-421-90-41330 LIFE INSURANCE A100-421-90-41510 WORKER'S COMPENSATION A100-421-90-42120 MOTOR FUELS A100-421-90-42120 MOTOR FUELS A100-421-90-42120 MOTOR FUELS A100-421-90-42190 OPERATING SUPPLIES A100-421-90-42190 OPERATING	A100-421-30-443	30 DUES AND SUBSCRIPTIONS	90	90	-	-
COMMUNITY SERVICE OFFICERS EXPENDITURES 241,237 147,604 (93,633) -38.8% A100-421-90-41010 FULL-TIME EMPLOYEES-REGULAR 163,693 146,934 (16,759) -10.2% A100-421-90-41020 FULL-TIME EMPLOYEES-OVERTIME 53,907 20,661 (33,246) -61.7% A100-421-90-41120 LONGEVITY AND EDUCATIONAL 3,305 1,655 (1,650) -49.9% A100-421-90-41210 PERA CONTRIBUTIONS 16,512 13,662 (2,850) -17.3% A100-421-90-41220 FICA CONTRIBUTIONS 2,573 2,130 (443) -17.2% A100-421-90-41310 HEALTH INSURANCE 15,840 16,308 468 3.0% A100-421-90-41330 LIFE INSURANCE 90 72 (18) -20.0% A100-421-90-41510 WORKER'S COMPENSATION 5,475 5,082 (393) -7.2% A100-421-90-42080 OFFICE SUPPLIES 4,669 5,079 410 8.8% A100-421-90-42120 MOTOR FUELS 2,240 2,240 - - A100-421-90-42190 OPERATING SUPPLIES 10,350 21,434 11,084 107.1%	A100-421-30-443	70 TRAVEL, TRAINING, CONFERENCES	900	2,000	1,100	122.2%
A100-421-90-41010 FULL-TIME EMPLOYEES-REGULAR A100-421-90-41020 FULL-TIME EMPLOYEES-OVERTIME 53,907 20,661 (33,246) -61.7% A100-421-90-41120 LONGEVITY AND EDUCATIONAL 3,305 1,655 (1,650) -49.9% A100-421-90-41210 PERA CONTRIBUTIONS 16,512 13,662 (2,850) -17.3% A100-421-90-41220 FICA CONTRIBUTIONS 2,573 2,130 (443) -17.2% A100-421-90-41310 HEALTH INSURANCE 15,840 16,308 468 3.0% A100-421-90-41330 LIFE INSURANCE 90 72 (18) -20.0% A100-421-90-41510 WORKER'S COMPENSATION 5,475 5,082 (393) -7.2% A100-421-90-42080 OFFICE SUPPLIES 4,669 5,079 410 8.8% A100-421-90-42120 MOTOR FUELS 2,240 2,240	A100-421-30-443	85 ANIMAL CARE	35,000	38,000	3,000	8.6%
A100-421-90-41020 FULL-TIME EMPLOYEES-OVERTIME 53,907 20,661 (33,246) -61.7% A100-421-90-41120 LONGEVITY AND EDUCATIONAL 3,305 1,655 (1,650) -49.9% A100-421-90-41210 PERA CONTRIBUTIONS 16,512 13,662 (2,850) -17.3% A100-421-90-41220 FICA CONTRIBUTIONS 2,573 2,130 (443) -17.2% A100-421-90-41310 HEALTH INSURANCE 15,840 16,308 468 3.0% A100-421-90-41330 LIFE INSURANCE 90 72 (18) -20.0% A100-421-90-41510 WORKER'S COMPENSATION 5,475 5,082 (393) -7.2% A100-421-90-42080 OFFICE SUPPLIES 4,669 5,079 410 8.8% A100-421-90-42120 MOTOR FUELS 2,240 2,240 A100-421-90-42190 OPERATING SUPPLIES 10,350 21,434 11,084 107.1%		COMMUNITY SERVICE OFFICERS EXPENDITURI	≘S -241,237	147,604	(93,633)	-38.8%
A100-421-90-41120 LONGEVITY AND EDUCATIONAL A100-421-90-41210 PERA CONTRIBUTIONS 16,512 13,662 (2,850) -17.3% A100-421-90-41220 FICA CONTRIBUTIONS 2,573 2,130 (443) -17.2% A100-421-90-41310 HEALTH INSURANCE 15,840 16,308 468 3.0% A100-421-90-41330 LIFE INSURANCE 90 72 (18) -20.0% A100-421-90-41510 WORKER'S COMPENSATION 5,475 5,082 (393) -7.2% A100-421-90-42080 OFFICE SUPPLIES 4,669 5,079 410 8.8% A100-421-90-42120 MOTOR FUELS 2,240 2,240 A100-421-90-42190 OPERATING SUPPLIES 10,350 21,434 11,084 107.1%	A100-421-90-410	10 FULL-TIME EMPLOYEES-REGULAR	163,693	146,934	(16,759)	-10.2%
A100-421-90-41210 PERA CONTRIBUTIONS 16,512 13,662 (2,850) -17.3% A100-421-90-41220 FICA CONTRIBUTIONS 2,573 2,130 (443) -17.2% A100-421-90-41310 HEALTH INSURANCE 15,840 16,308 468 3.0% A100-421-90-41330 LIFE INSURANCE 90 72 (18) -20.0% A100-421-90-41510 WORKER'S COMPENSATION 5,475 5,082 (393) -7.2% A100-421-90-42080 OFFICE SUPPLIES 4,669 5,079 410 8.8% A100-421-90-42120 MOTOR FUELS 2,240 2,240 - - - A100-421-90-42190 OPERATING SUPPLIES 10,350 21,434 11,084 107.1%	A100-421-90-410	20 FULL-TIME EMPLOYEES-OVERTIME	53,907	20,661	(33,246)	-61.7%
A100-421-90-41220 FICA CONTRIBUTIONS 2,573 2,130 (443) -17.2% A100-421-90-41310 HEALTH INSURANCE 15,840 16,308 468 3.0% A100-421-90-41330 LIFE INSURANCE 90 72 (18) -20.0% A100-421-90-41510 WORKER'S COMPENSATION 5,475 5,082 (393) -7.2% A100-421-90-42080 OFFICE SUPPLIES 4,669 5,079 410 8.8% A100-421-90-42120 MOTOR FUELS 2,240 2,240 A100-421-90-42190 OPERATING SUPPLIES 10,350 21,434 11,084 107.1%	A100-421-90-411	20 LONGEVITY AND EDUCATIONAL	3,305	1,655	(1,650)	-49.9%
A100-421-90-41310 HEALTH INSURANCE 15,840 16,308 468 3.0% A100-421-90-41330 LIFE INSURANCE 90 72 (18) -20.0% A100-421-90-41510 WORKER'S COMPENSATION 5,475 5,082 (393) -7.2% A100-421-90-42080 OFFICE SUPPLIES 4,669 5,079 410 8.8% A100-421-90-42120 MOTOR FUELS 2,240 2,240 - - A100-421-90-42190 OPERATING SUPPLIES 10,350 21,434 11,084 107.1%	A100-421-90-412	10 PERA CONTRIBUTIONS	16,512	13,662	(2,850)	-17.3%
A100-421-90-41330 LIFE INSURANCE 90 72 (18) -20.0% A100-421-90-41510 WORKER'S COMPENSATION 5,475 5,082 (393) -7.2% A100-421-90-42080 OFFICE SUPPLIES 4,669 5,079 410 8.8% A100-421-90-42120 MOTOR FUELS 2,240 2,240 - - A100-421-90-42190 OPERATING SUPPLIES 10,350 21,434 11,084 107.1%	A100-421-90-412	20 FICA CONTRIBUTIONS	2,573	2,130	(443)	-17.2%
A100-421-90-41510 WORKER'S COMPENSATION 5,475 5,082 (393) -7.2% A100-421-90-42080 OFFICE SUPPLIES 4,669 5,079 410 8.8% A100-421-90-42120 MOTOR FUELS 2,240 2,240 A100-421-90-42190 OPERATING SUPPLIES 10,350 21,434 11,084 107.1%	A100-421-90-413	10 HEALTH INSURANCE	15,840	16,308	468	3.0%
A100-421-90-42080 OFFICE SUPPLIES 4,669 5,079 410 8.8% A100-421-90-42120 MOTOR FUELS 2,240 2,240 - - - A100-421-90-42190 OPERATING SUPPLIES 10,350 21,434 11,084 107.1%	A100-421-90-413	30 LIFE INSURANCE	90	72	(18)	-20.0%
A100-421-90-42120 MOTOR FUELS 2,240 2,240 A100-421-90-42190 OPERATING SUPPLIES 10,350 21,434 11,084 107.1%	A100-421-90-415	10 WORKER'S COMPENSATION	5,475	5,082	(393)	-7.2%
A100-421-90-42190 OPERATING SUPPLIES 10,350 21,434 11,084 107.1%	A100-421-90-420	80 OFFICE SUPPLIES	4,669	5,079	410	8.8%
	A100-421-90-421	20 MOTOR FUELS	2,240	2,240	-	-
A100-421-90-42400 SMALL TOOLS & MINOR EQUIPMENT 16,500 7,400 (9,100) -55.2%	A100-421-90-421	90 OPERATING SUPPLIES	10,350	21,434	11,084	107.1%
	A100-421-90-424	00 SMALL TOOLS & MINOR EQUIPMENT	16,500	7,400	(9,100)	-55.2%

Account Description	2004 BUDGET	2005 BUDGET	INCREASE (DECREASE)	% CHG
A100-421-90-43100 PROFESSIONAL SERVICES	38,763	37,089	(1,674)	-4.3%
A100-421-90-43210 TELEPHONE SERVICES	720	975	255	35.4%
A100-421-90-43610 GENERAL LIABILITY	1,580	590	(990)	-62.7%
A100-421-90-43630 AUTOMOBILE INSURANCE	340	190	(150)	-44.1%
A100-421-90-44040 MACH & EQUIP-REPAIR & MTCE	1,500	3,030	1,530	102.0%
A100-421-90-44180 RENTALS	-	500	500	-
A100-421-90-44190 CITY EQUIPMENT RENTAL	2,000	2,000	-	-
A100-421-90-44195 CITY RADIO SYSTEM RENTAL	350	350	-	-
A100-421-90-44330 DUES AND SUBSCRIPTIONS	1,850	1,550	(300)	-16.2%
A100-421-90-44370 TRAVEL, TRAINING, CONFERENCES	5,585	5,838	253	4.5%
A100-421-90-44380 GRANTS & PROCUREMENT/MGT	-	14,000	14,000	-
POLICE GRANT ACTIVITY EXPENDITURES	347,842	308,769	(39,073)	-11,2%
A415-421-00-42190 OPERATING SUPPLIES	-	2,465	2,465	-
A415-421-00-42400 SMALL TOOLS & MINOR EQUIPMENT	15,970	12,500	(3,470)	-21.7%
A415-421-00-44010 BUILDING-REPAIR & MAINTENANCE	-	32,500	32,500	-
A415-421-00-45400 MACHINERY & EQUIPMENT	-	45,000	45,000	-
CI - POLICE EXPENDITURES	15,970	92,465	76,495	479.0%
A703-499-60-36210 INTEREST EARNINGS	5,000	-	(5,000)	-100.0%
A703-499-60-38400 SERVICE CHARGES	113,780	119,160	5,380	4.7%
RADIO & COMMUNICATIONS REVENUES	118,780	119,160	380	0.3%
A703-499-60-42190 OPERATING SUPPLIES	4,000	4,000	-	-
A703-499-60-42400 SMALL TOOLS & MINOR EQUIPMENT	4,000	4,000	-	-
A703-499-60-43100 PROFESSIONAL SERVICES	10,000	10,000	-	-
A703-499-60-43210 TELEPHONE SERVICES	500	500	-	-
A703-499-60-43610 GENERAL LIABILITY	80	460	380	475.0%
A703-499-60-44040 MACH & EQUIP-REPAIR & MTCE	50,000	50,000	-	-
A703-499-60-44180 RENTALS	1,000	1,000	-	-
A703-499-60-44330 DUES AND SUBSCRIPTIONS	200	200	-	-
A703-499-60-44370 TRAVEL, TRAINING, CONFERENCES	5,000	5,000	-	-
A703-499-60-45400 MACHINERY AND EQUIPMENT	44,000	44,000	-	-
RADIO & COMMUNICATIONS EXPENDITURES	118,780	119,160	380	0.3%

TOTAL POLICE REVENUES \$1,464,247 \$1,364,181

TOTAL POLICE EXPENDITURES \$5,620,976 \$5,561,425

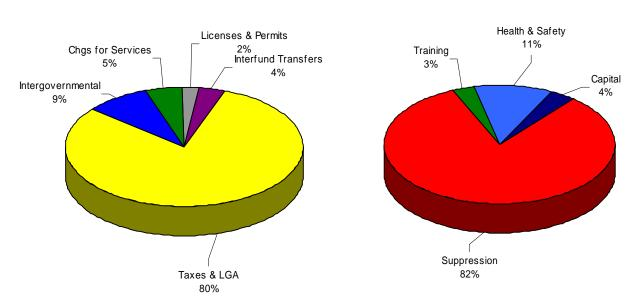


MOORHEAD FIRE DEPARTMENT



FINANCING PLAN

PROGRAM ALLOCATION



MISSION STATEMENT – The mission of Moorhead Fire & Rescue is to save lives and property from hostile fire, medical emergencies, hazardous material incidents, and natural disasters in the most effective and efficient manner.

A blueprint for Moorhead ...





MOORHEAD FIRE DEPARTMENT (Continued)

DEPARTMENT HIGHLIGHTS: The Moorhead Fire Department continues to improve community services within existing personnel limitations and limited budgets. Highlights from FY 2004 include:

- Retirements Of Chief Soeth and Assistant Chief Beach
- Appointment and Installation Of A New Fire Chief
- Hiring Of A New Firefighter
- Promotional Opportunities For Current Staff
- Placed New Aerial Apparatus Into Service
- Received FEMA Grant for a Station Exhaust Removal System
- Advertisement Of Bids For A New Pumping Engine
- Writing Of Specifications For New Turnout Gear & SCBA's



Highlights for FY 2005 center upon continued improvements to our human and capital resources; including increased training opportunities, outfitting with new SCBA, Turnout Gear and Class A uniforms, and needed station improvements to enhance the work environment for our fire fighters. Major capital improvements will include a new pumping engine and multipurpose Bobcat apparatus.







MOORHEAD FIRE DEPARTMENT (Continued)

FUTURE ISSUES: As the City prepares itself for future opportunities and growth, the Moorhead Fire Department is developing long-term strategies to address the resultant operational and programmatic challenges. Highlighted below are just a few of the issues likely to face the Department in the future:

- Future SE/SW Station Locations/ South Station Upgrades, perhaps including a Regional Training Center
- Maintaining A Proactive Approach In Fire Service Delivery to a Growing Community
- Integration of Technology Into Fire Department Services
- Discovering Additional Operational and Staffing Efficiencies



- Providing Leadership/Empowerment/Succession Training
- Building Additional Community Partnerships & Dialogues









MOORHEAD FIRE DEPARTMENT (Continued)

Highlighted Program

Reinstitute Citizens Fire Academy (2005)

The Moorhead Citizens Fire Academy is an opportunity for the Fire Department to educate the public in several different subjects and operations, such as: Fire Prevention and investigations, firefighting, vehicle extrication, water rescue and hazardous materials mitigation.

Open to the Citizens of Moorhead, members of the media, city officials and city employees participate in this 13 week program experiencing hands on training evolutions.

This academy gives the participate first hand information and experience to know what it is like to be a Moorhead Firefighter, providing the

department opportunities to bond with the community and have the students understand the challenges that are faced by not only the individual firefighter but the entire fire department as well.

The classes are presented by many member of the department who spend a great amount of preparation time, in addition to the time actually teaching the class. The past Academies have been met with great enthusiasm by not only the participates but the firefighters as well. This is a great program that we are excited to offer again to the citizens of Moorhead





07/28/04 3:01 PM

CITY OF MOORHEAD 2005 BUDGET SUPPLEMENTAL BUDGET REQUESTS

DEPARTMENT Fire
PREPARED BY Joel Hewitt

ACCOUNT	DESCRIPTION	FUNDING SOURCE	AMOUNT REQUESTED	MANAGER PROPOSAL
para di karangan di Malaya	FIRE SUPPRESSI	ON:		
A100-422-00-41020	FULL-TIME EMPLOYEES-OVERTIME	Gen Operating		
	Training - Schools		-	
	Fill back for Staffing Levels		9,360	
	Stand-by Personnel		1,500	
	TOTAL:		10,860	
A100-422-00-44010	BUILDING-REPAIR & MAINTENANCE	Gen Operating		
	Interior Walls Maintenance		1,000	1,000
	Exterior Wall Maintenance		2,000	2,000
	Floor Covering - Paint		3,500	3,500
	Door/Window Repair-Replacement		3,000	3,000
	Furniture		2,500	2,500
	TOTAL:		12,000	
A100-422-00-44030	IMPROVEMENTS OTHER THAN BLDGS	Gen Operating		
	Lawn Care	- Con operating	1,000	
	Up-keep of Property		3,500	1,250
	TOTAL:		4,500	1,200
A100-422-00-44040	MACH & EQUIP-REPAIR & MTCE	Gen Operating		
A100-422-00-44040	VEHICLES	Gen Operating		
	Brakes and Tire Repair/Replacement		1,500	
	Engine & Transmission work		8,000	
	Fire Pump Repair and Maintenance		3,000	
	Misc. Repairs		2,500	
	EQUIPMENT	Con Operation		
<u> </u>	Misc. Repairs	Gen Operating	2.000	
	Fitness Equipment Repair and Replaces.		2,000	
	TOTAL:		3,000 20,000	
	TOTAL.		20,000	, 1L-
A100-422-00-44050	MASK-REPAIR & MTCE	Gen Operating		
	Air Test		300	300
	SCBA maintenance Kit		1,700	1,700
	TOTAL:		2,000	
A100-422-00-44330	DUES AND SUBSCRIPTIONS	Gen Operating		
	Forum		500	500
	Fire House Online		60	60
	Fire Nuggets Online		10	10
	TOTAL:		570	
A100-422-00-44370	TRAVEL, TRAINING, CONFERENCES	Gen Operating		
	Incident Management Symposium	22 Spordanig	3,000	3,000
	TOTAL:		3,000	5,000

ACCOUNT	DESCRIPTION	FUNDING SOURCE	AMOUNT REQUESTED	MANAGER PROPOSAL
	FIRE TRAINING	160 1864 - 170	Transfer (1997)	A
A100-422-20-41020	FULL TIME EMPLOYEES-OVERTIME	Gen Operating	300	
	TOTAL:		300	
A100-422-20-42180	CPR/EMERGENCY MEDICAL	Gen Operating		
	Medical Emergency Supplies		700	700
	First Aid Supplies for City Dept.		2,000	
	TOTAL:		2,700	
A100-422-20-42190	OPERATING SUPPLIES	Gen Operating		
	Training Props			
	Training Smoke		250	
	Automobiles		500	
	Construction Material		750	
	Training Foam		500	
	TOTAL:		2,000	1,000
262 to 1932 1833 1	FIRE PREVENTION	10 5 5 19 19 19 19 19 19 19 19 19 19 19 19 19	4. VA	
A100-422-30-41020	FULL TIME EMPLOYEES-OVERTIME			
	Fire/Arson Investigation	Gen Operating	1,001	
A100-422-30-42400	SMALL TOOLS AND MINOR EQUIPMENT			
	Hand Tools And Weatherproof Digital Camera And Flash For Fire/Arson Investigation	Gen Operating	1,500	1,500
· ·	CAPITAL CAPITAL			
A415-422-	RIDING LAWNMOWER WITH SNOW BLOWER	CI	21,100	17,100
A4;J-422-	(Trade in current mower - \$4,000)	OI .	21,100	17,100
	REFRIGERATOR - NORTH & SOUTH STATION	CI	3,000	2,500
	FURNITURE	CI	5,000	2,500
	COMMERCIAL WASHER & DRYER - BOTH STATIONS	CI	15,000	7,500
	TURN-OUT GEAR (30 @ \$1,600)	Cl	48,000	48,000
	SCBA (30 @ \$3,500) - \$120,000 GRANT (10% match)	CI	105,000	12,000

CITY OF MOORHEAD 2004 - 2005 ADOPTED BUDGET COMPARISON FIRE DEPARTMENT

Acct #		2004 BUDGET	2005 BUDGET	INCREASE (DECREASE)
	Suppression Division:			`
A100-422-00	Fire Protection	1,936,553	1,996,660	60,107
A100-422-15	ND HazMat	10,000	10,000	-
A100-422-90	Grant Funded Activities	45,000	131,400	86,400
		1,991,553	2,138,060	146,507
	Training Division:	······································		
A100-422-20	Fire Training	77,069	78,870	1,801
	Health & Safety Division:			
A100-422-30	Fire Prevention	174,339	181,580	7,241
A100-425-00	Civil Defense	6,000	6,000	- ,
A100-426-00	Rental Reg/Insp	22,735	1,440	(21,295)
A100-428-00	Environmental Health	100,942	98,222	(2,720)
71700 420 00	Environment road.	304,016	287,242	(16,774)
	Capital: *			(.0,,,,,)
A415-422-00	Capital Improvements	400	92,700	92,300
	•			
	Total Fire Department Budget	\$ 2,373,038	\$ 2,596,872	\$ 223,834

CITY OF MOORHEAD FINAL 2005 BUDGET FIRE DEPARTMENT

Account	Description	2004 BUDGET	2005 BUDGET	INCREASE (DECREASE)	% CHG
A100-422-00-33420	STATE- FIRE INS PREM TAX	100,000	100,000	-	_
	FIRE SERVICE FEE	50,000	50,000	-	-
	FIRE CONTRACTS	3,154	3,154	_	_
	FIRE RUN REPORTS	30	, -	(30)	-100.0%
A100-422-00-34206		2,750	-	(2,750)	-100.0%
A100-422-15-34202		10,000	10,000	-	-
	FIRE PREVENTION PERMITS	8,115	11,000	2,885	35.6%
A100-422-90-33160	FEDERAL GRANTS	-	86,400	86,400	-
A100-422-90-33422	STATE GRANTS	45,000	45,000	-	-
A100-426-00-34204	NON TARGETED INSPECTION FEES	600	600	-	-
A100-426-00-34206	HOME RENTAL REHAB APPLIC FEE	2,500	2,500	-	-
A100-426-00-34207	RENTAL HOUSING REGIS FEES	64,375	64,375	-	-
A100-428-00-32120	FOOD,BEVERAGE & LODGING	41,478	41,478	-	-
A100-428-00-32121	FOOD VENDING MACHINE LICENSE	2,705	2,705	-	-
A100-428-00-32122	SWIMMING POOL LICENSE	1,780	1,780	-	-
	GENERAL FUND REVENUES	332,487	418,992	86,505	26.0%
A100-422-00-41010	FULL-TIME EMPLOYEES-REGULAR	1,332,999	1,340,228	7,229	0.5%
A100-422-00-41020	FULL-TIME EMPLOYEES-OVERTIME	36,500	39,500	3,000	8.2%
A100-422-00-41040	TEMPORARY EMPLOYEES-REGULAR	3,000	3,000	-	-
A100-422-00-41120	LONGEVITY AND EDUCATIONAL	4,825	5,000	175	3.6%
A100-422-00-41125	WORKING OUT OF CLASS	8,800	8,800	-	-
A100-422-00-41210	PERA CONTRIBUTIONS	130,520	124,634	(5,886)	-4.5%
A100-422-00-41220	FICA CONTRIBUTIONS	14,284	14,844	560	3.9%
A100-422-00-41310	HEALTH INSURANCE	110,160	122,232	12,072	11.0%
A100-422-00-41330	LIFE INSURANCE	852	852	-	-
A100-422-00-41510	WORKER'S COMPENSATION	58,128	70,350	12,222	21.0%
A100-422-00-42080	OFFICE SUPPLIES	1,000	1,000	-	-
A100-422-00-42120	MOTOR FUELS	7,600	7,800	200	2.6%
A100-422-00-42170	CLOTHING	7,000	7,830	830	11.9%
A100-422-00-42190	OPERATING SUPPLIES	14,150	10,000	(4,150)	-29.3%
A100-422-00-43050	MEDICAL AND DENTAL FEES	500	500	-	-
A100-422-00-43076	PAYMENTS TO COUNTY TREASURER	275	275	-	-
A100-422-00-43090	ELECTRONIC DATA PROCESSING	940	940	-	-
A100-422-00-43210	TELEPHONE SERVICES	11,400	10,910	(490)	-4.3%
A100-422-00-43220	POSTAGE	600	600	-	-
A100-422-00-43610	GENERAL LIABILITY	16,180	11,950	(4,230)	-26.1%
A100-422-00-43630	AUTOMOBILE INSURANCE	6,310	8,340	2,030	32.2%
A100-422-00-43860	UTILITIES	30,000	30,900	900	3.0%
A100-422-00-44010	BUILDING-REPAIR & MAINTENANCE	2,500	16,500	14,000	560.0%

Account	Description	2004 BUDGET	2005 BUDGET	INCREASE (DECREASE)	% CHG
A100-422-00-44030	IMPROVEMENTS OTHER THAN BLDGS	800	3,250	2,450	306.3%
A100-422-00-44040	MACH & EQUIP-REPAIR & MTCE	14,000	20,500	6,500	46.4%
A100-422-00-44050	MASK-REPAIR & MTCE	800	3,270	2,470	308.8%
A100-422-00-44180	RENTALS	49,000	49,000	-	-
A100-422-00-44190	CITY EQUIPMENT RENTAL	49,345	60,400	11,055	22.4%
A100-422-00-44195	CITY RADIO SYSTEM RENTAL	9,850	9,850	-	-
A100-422-00-44330	DUES AND SUBSCRIPTIONS	1,525	1,655	130	8.5%
A100-422-00-44370	TRAVEL, TRAINING, CONFERENCES	12,630	11,750	(880)	-7.0%
A100-422-00-44390	MISCELLANEOUS	80	-	(80)	-100.0%
	FIRE PROTECTION EXPENDITURES	1,936,553	1,996,660	60,107	3.1%
A100-422-15-42120	MOTOR FUELS	1,000	1,000		-
A100-422-15-42190	OPERATING SUPPLIES	2,000	2,000	-	-
A100-422-15-44040	MACH & EQUIP-REPAIR & MTCE	7,000	7,000	-	-
	FIRE - ND HAZMAT EXPENDITURES	10,000	10,000	en e	
A100-422-20-41010	FULL-TIME EMPLOYEES-REGULAR	58,056	57,023	(1,033)	-1.8%
A100-422-20-41020	FULL-TIME EMPLOYEES-OVERTIME	1,000	850	(150)	-15.0%
A100-422-20-41210	PERA CONTRIBUTIONS	5,489	5,303	(186)	-3.4%
A100-422-20-41220	FICA CONTRIBUTIONS	10	-	(10)	-100.0%
A100-422-20-41310	HEALTH INSURANCE	5,520	6,288	768	13.9%
A100-422-20-41330	LIFE INSURANCE	72	72	-	-
A100-422-20-41510	WORKER'S COMPENSATION	2,437	2,993	556	22.8%
A100-422-20-42080	OFFICE SUPPLIES	150	150	-	-
A100-422-20-42180	CPR/EMERGENCY MEDICAL	1,000	1,700	700	70.0%
A100-422-20-42190	OPERATING SUPPLIES	1,050	2,000	950	90.5%
A100-422-20-43610	GENERAL LIABILITY	550	400	(150)	- 27.3%
A100-422-20-44330	DUES AND SUBSCRIPTIONS	115	115	-	-
A100-422-20-44370	TRAVEL, TRAINING, CONFERENCES	1,620	1,976	356	22.0%
	FIRE TRAINING EXPENDITURES	77,069	78,870	1,801	2.3%
A100-422-30-41010	FULL-TIME EMPLOYEES-REGULAR	97,789	92,362	(5,427)	-5.5%
A100-422-30-41020	FULL-TIME EMPLOYEES-OVERTIME	1,500	1,299	(201)	-13.4%
A100-422-30-41210	PERA CONTRIBUTIONS	7,874	7,257	(617)	-7.8%
A100-422-30-41220	FICA CONTRIBUTIONS	4,091	3,529	(562)	-13.7%
A100-422-30-41310	HEALTH INSURANCE	7,740	8,664	924	11.9%
A100-422-30-41330	LIFE INSURANCE	96	96	-	-
A100-422-30-41510	WORKER'S COMPENSATION	2,638	3,173	535	20.3%
A100-422-30-42080	OFFICE SUPPLIES	300	350	50	16.7%
A100-422-30-42120	MOTOR FUELS	1,000	1,000	-	-
A100-422-30-42170	CLOTHING	445	460	15	3.4%
A100-422-30-42190	OPERATING SUPPLIES	1,300	1,350	50	3.8%
A100-422-30-42400	SMALL TOOLS & MINOR EQUIPMENT	-	1,500	1,500	-
A100-422-30-43090	ELECTRONIC DATA PROCESSING	43,960	54,728	10,768	24.5%
A100-422-30-43210	TELEPHONE SERVICES	350	350	-	-

Account	Description	2004 BUDGET	2005 BUDGET	INCREASE (DECREASE)	% CHG
A100-422-30-43610	GENERAL LIABILITY	1,280	900	(380)	-29.7%
A100-422-30-43630	AUTOMOBILE INSURANCE	-	290	290	_
A100-422-30-44040	MACH & EQUIP-REPAIR & MTCE	300	400	100	33.3%
A100-422-30-44190	CITY EQUIPMENT RENTAL	1,704	1,700	(4)	-0.2%
A100-422-30-44195	CITY RADIO SYSTEM RENTAL	150	150	-	_
A100-422-30-44330	DUES AND SUBSCRIPTIONS	132	322	190	143.9%
A100-422-30-44370	TRAVEL, TRAINING, CONFERENCES	1,690	1,700	10	0.6%
	FIRE PREVENTION EXPENDITURES	174,339	181,580	7,241	4.2%
A100-422-90-41020	FULL-TIME EMPLOYEES-ADMIN OT	4,000	5,500	1,500	37.5%
A100-422-90-41021	FULL-TIME EMPLOYEES-A1 TRNG OT	-	7,940	7,940	-
A100-422-90-41022	FULL-TIME EMPLOYEES-A2 TRNG OT	-	1,000	1,000	-
A100-422-90-41210	PERA CONTRIBUTIONS	370	400	30	8.1%
A100-422-90-41220	FICA CONTRIBUTIONS	310	350	40	12.9%
A100-422-90-41510	WORKER'S COMPENSATION	100	100	-	-
A100-422-90-42080	OFFICE SUPPLIES	400	400	-	-
A100-422-90-42120	MOTOR FUELS	700	700	-	-
A100-422-90-42190	OPERATING SUPPLIES	13,000	7,000	(6,000)	-46.2%
A100-422-90-42400	SMALL TOOLS & MINOR EQUIPMENT	2,220	87,400	85,180	3836.9%
A100-422-90-43050	MEDICAL AND DENTAL FEES	13,000	12,000	(1,000)	-7.7%
A100-422-90-43210	TELEPHONE SERVICES	300	300	-	-
A100-422-90-43630	AUTOMOBILE INSURANCE	1,630	1,610	(20)	-1.2%
A100-422-90-44040	MACH & EQUIP-REPAIR & MTCE	2,000	1,700	(300)	-15.0%
A100-422-90-44370	TRAVEL, TRAINING, CONF-ADMIN	6,970	2,000	(4,970)	-71.3%
A100-422-90-44371	TRAVEL, TRAINING, CONF-A1 TRNG	-	2,000	2,000	-
A100-422-90-44372	TRAVEL, TRAINING, CONF-A2 TRNG	-	1,000	1,000	-
	FIRE GRANT ACTIVITY EXPENDITURES	45,000	131,400	86,400	192.0%
A100-425-00-43860	UTILITIES	1,000	1,000	-	-
A100-425-00-44050	C.D. SIREN-MAINTENANCE	5,000	5,000	-	-
	CIVIL DEFENSE EXPENDITURES	6,000	6,000		
A100-426-00-41010	FULL-TIME EMPLOYEES-REGULAR	8,715	-	(8,715)	-100.0%
A100-426-00-42080	OFFICE SUPPLIES	1,000	100	(900)	-90.0%
A100-426-00-42190	OPERATING SUPPLIES	250	250	-	-
A100-426-00-43090	ELECTRONIC DATA PROCESSING	7,000	-	(7,000)	-100.0%
A100-426-00-43210	TELEPHONE SERVICES	280	280	-	-
A100-426-00-43220	POSTAGE	700	700	-	-
A100-426-00-43610	GENERAL LIABILITY	410	110	(300)	-73.2%
A100-426-00-43630	AUTOMOBILE INSURANCE	640	-	(640)	-100.0%
A100-426-00-44040	MACH & EQUIP-REPAIR & MTCE	250	-	(250)	-100.0%
A100-426-00-44190	CITY EQUIPMENT RENTAL	2,290	-	(2,290)	-100.0%
A100-426-00-44370	TRAVEL, TRAINING, CONFERENCES	1,200	<u> </u>	(1,200)	-100.0%
e regionale	RENTAL REGISTRATION/INSPECTION EXPEN	22,735	1,440	(21,295)	-93.7%
A100-428-00-41010	FULL-TIME EMPLOYEES-REGULAR	73,491	72,180	(1,311)	-1.8%

Account	Description	2004 BUDGET	2005 BUDGET	INCREASE (DECREASE)	% CHG
Account	Description	BOBOLI	DODGET	(BEOREAGE)	70 0110
A100-428-00-41210	PERA CONTRIBUTIONS	4,063	3,990	(73)	-1.8%
A100-428-00-41220	FICA CONTRIBUTIONS	5,619	5,520	(99)	-1.8%
A100-428-00-41310	HEALTH INSURANCE	5,130	5,598	468	9.1%
A100-428-00-41330	LIFE INSURANCE	84	84	-	-
A100-428-00-41510	WORKER'S COMPENSATION	697	610	(87)	-12.5%
A100-428-00-42080	OFFICE SUPPLIES	775	400	(375)	-48.4%
A100-428-00-42120	MOTOR FUELS	800	800	-	-
A100-428-00-42170	CLOTHING	351	350	(1)	-0.3%
A100-428-00-42190	OPERATING SUPPLIES	750	600	(150)	-20.0%
A100-428-00-43090	ELECTRONIC DATA PROCESSING	2,220	2,220	-	-
A100-428-00-43210	TELEPHONE SERVICES	665	655	(10)	-1.5%
A100-428-00-43220	POSTAGE	1,030	500	(530)	-51.5%
A100-428-00-43610	GENERAL LIABILITY	710	540	(170)	-23.9%
A100-428-00-43630	AUTOMOBILE INSURANCE	210	190	(20)	-9.5%
A100-428-00-44040	MACH & EQUIP-REPAIR & MTCE	290	100	(190)	-65.5%
A100-428-00-44190	CITY EQUIPMENT RENTAL	1,295	1,300	5	0.4%
A100-428-00-44330	DUES AND SUBSCRIPTIONS	215	200	(15)	-7.0%
A100-428-00-44370	TRAVEL, TRAINING, CONFERENCES	2,547	2,385	(162)	-6.4%
	ENVIRONMENTAL HEALTH EXPENDITURES	100,942	98,222	(2,720)	-2.7%
A415-422-00-42190	OPERATING SUPPLIES	-	9,000	9,000	-
A415-422-00-42400	SMALL TOOLS & MINOR EQUIPMENT	400	59,100	58,700	14675.0%
A415-422-00-45400	MACHINERY & EQUIPMENT	-	24,600	24,600	
	CI - FIRE EXPENDITURES		92,700	92,300	23075.0%

\$332,487 \$418,992

TOTAL FIRE REVENUES \$2,373,038 \$2,596,872

TOTAL FIRE EXPENDITURES



OPERATIONS DEPARTMENT

OPERATIONS

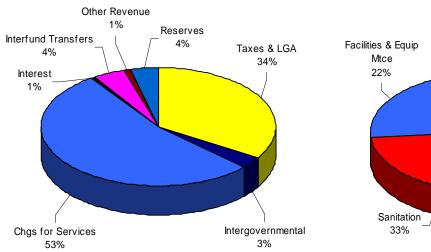
Operating: \$ 8,916,203 Capital: \$ 415,400 FTE's - 54.63

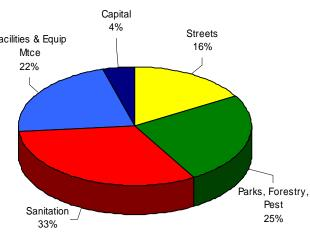
STREET / SANITATION / FLEET DIVISION

PARK / GOLF / BUILDING MAINTENANCE PEST CONTROL / FORESTRY DIVISION

FINANCING PLAN

PROGRAM ALLOCATION





MISSION STATEMENT – The mission of the Operations Department is to provide reliable and professional operations, maintenance, and management of park facilities City infrastructure, and transportation and sanitation systems in compliance with Federal, State and local regulations, standards, codes and policies.

A blueprint for Moorhead ...





OPERATIONS DEPARTMENT (Continued)

DEPARTMENT HIGHLIGHTS: The Operations Department continues to improve community services with existing personnel and budgets. Highlights for FY 2005 include:

- Installation of new parks and park amenities
- Scheduled major repairs of existing park facilities and equipment
- Implementation of automated garbage collection
- Undertaking internal City capitol projects as part of cost saving measures
- Installing entrance signs
- Piloting flexible work crews concept
- Replacing mosquito spraying equipment
- Control of increased Dutch Elm Disease
- Boulevard trees on 20th street bike path with Releaf Grant from DNR
- Increased maintenance of new development streets and services

FUTURE ISSUES: As the City prepares itself for future opportunities and challenges, the Operations Department is developing and implementing both short- and long-term strategies to address operational and programmatic objectives. Highlighted below are just a few of the issues likely to face the Department in the future:

- Long-range infrastructure funding & development associated with community growth
- Providing continued services with only modest increases in staffing resources, assuming community growth occurs
- Maintaining vehicle and equipment replacement schedules, adjusted for current budgetary constraints
- Maintaining a viable pavement management program and identifying long-term remedies for infrastructure maintenance needs





OPERATIONS DEPARTMENT (Continued)

HIGHLIGHTED PROGRAM: AUTOMATED GARBAGE COLLECTION

The Sanitation Department begins collecting residential garbage with three one-man automated trucks in the fall of 2004. The automated garbage collection system will allow a single operator to collect trash from the comfort of the dry, climate controlled truck cab. If implemented properly, operators will be able to minimize having to get out of the truck to manually pick up trash, limiting this to those stops where refuse will not fit within the new garbage carts.



The City will furnish each customer with a 48 gallon cart at a base rate, with larger cart sizes also available at a higher monthly cost. The system is designed to present a clean and neat boulevard during garbage collection while also reducing wear and tear and work-related injuries to City staff.

Automated garbage collection will allow the City to continue to provide quality sanitation services to a growing community at an affordable rate.



CITY OF MOORHEAD 2005 BUDGET SUPPLEMENTAL BUDGET REQUESTS

ACCOUNT	DESCRIPTION	FUNDING SOURCE	AMOUNT REQUESTED	MANAGER PROPOSAL
Action of the State of	GENERAL GOVERNMENT BU	JILDING (1)		110
A100-419-40-45200	Joint PWF Sprinkler system	CI	8,000	
A100-419-40-45300	Pave yard area around Salt Sand building	CI	8,000	8,000
	City entrance marker signs-3	CI	50,000	50,000
A100-419-40-42190	OPERATING SUPPLIES	Gen Operating	2,000	
A100-419-40-42280	REPAIR & MTCE SUPPLIES	Gen Operating	1,000	
A100-419-40-43100	PROFESSIONAL SERVICES	Gen Operating	5,000	
A100-419-40-43860	UTILITIES	Gen Operating	1,000	
A100-419-40-44040	MACH & EQUIP-REPAIR & MTCE	Gen Operating	8,000	
New Downtown Beautifi	ication Area:			
42190	operating supplies	Gen Operating	2,000	
42280	repair & mtce supplies	Gen Operating	1,000	
43100	professional services	Gen Operating	5,000	15,000
43860	utilities	Gen Operating	1,000	15,000
44040	mach & equip-repair & mtce	Gen Operating	8,000	
44040	macif & equip-repair & mice	Gen Operating	8,000	
	STREET AND ALLEY		5 cm 7474 cm	ta Balandia di
A100-431-21-43861	STREET LIGHTING	Gen Operating	41,600	
A100-431-21-45400	Asphalt planer for skid steer	CI	13,000	
A100-431-21-45400	Replace box hoists on 220 & 228	CI	12,000	
	STREET CLEANING.	н и		
A100-431-23-42190	OPERATING SUPPLIES	Gen Operating	1,000	
A100-431-23-44040	MACH & EQUIP-REPAIR & MTCE	Gen Operating	2,000	
	SNOW AND ICE REMOVA			
A100-431-25-42120	MOTOR FUELS	Gen Operating	2,000	
A100-431-25-44040	MACH & EQUIP-REPAIR & MTCE	Gen Operating	4,500	
133	TRAFFIC SIGNS	· // (1.02)		
A100-431-60-42190	OPERATING SUPPLIES	Gen Operating	1,500	
A100-431-60-42260	SIGN REPAIR MATERIALS	Gen Operating	3,000	
10 m		1777	to days of Cillian at Circ	
	CENTRAL MAINTENANCE S			
A100-431-70-45400	Air jack for shop	CI	1,200	
	COLLECTION & DISPOSA	Just german seed on the		
A603-495-10-45400	Add roll off truck	San Reserves	95,000	95,000
A603-495-10-45410	Repair compactor pit	San Reserves	75,000	75,000
A603-495-10-45200	Rework compactor pit office	San Reserves	20,000	20,000
A603-495-10-45400	Hydraulic tarper for roll off #319	San Reserves	8,500	
ACOO 405 00 44000	COMPOSTING COMPOSTING	C O "		
A603-495-20-41020	FULL-TIME EMPLOYEES-OVERTIME	San Operating	1,500	· · · · · · · · · · · · · · · · · · ·
	RECYCLING RECYCLING			
A603-495-30-41020	FULL-TIME EMPLOYEES-OVERTIME	San Operating	6,500	
A603-495-30-42120	MOTOR FUELS	San Operating	1,000	
		. 3		

ACCOUNT	DESCRIPTION	FUNDING SOURCE	AMOUNT REQUESTED	MANAGER PROPOSAL
10	FORESTRY FUND		4.099	4,12
A651-496-00-45300	Christmas lights	CI	40,000	15,000
A651-496-00-45300	Small US flags for light poles (100)	CI	5,000	5,000
A651-496-00-45300	More banners to saturate areas	CI	10,000	10,000
	replace # 257 1 ton	Forestry reserves	25,000	25,000
	replace #285 pickup	Forestry reserves	16,000	16,000
	small boom for banners and flags	Forestry reserves	40,000	40,000
	PEST CONTROL		100 mg	
A652-496-50-45400	3 pickups	Pest Reserves	48,000	48,000

CITY OF MOORHEAD 2005 BUDGET SUPPLEMENTAL BUDGET REQUESTS

DEPARTMENT Park Mtce
PREPARED BY LDA

ACCOUNT	DESCRIPTION	FUNDING SOURCE	AMOUNT REQUESTED	MANAGER PROPOSAL
	PARK MAINTENA	VCE		T. III
A225-452-00-42160	chemicals & chemical products	Park Operating	2,000	
A225-452-00-42190	operating supplies	Park Operating	6,000	
A225-452-00-43100	professional services	Park Operating	1,000	
A225-452-00-43860	utilities	Park Operating	1,500	11,000
A225-452-00-44030	improvements other than bldgs	Park Operating	3,000	
A225-452-00-44040	mach & equip-repair & mtce	Park Operating	6,000	
A225-452-00-44180	rentals	Park Operating	2,000	
1	park ammenities - playground equipment	CI	100,000	100,000
1	Centennial football field irrigation	CI	35,000	35,000
1	paint municipal pool	CI	26,000	26,000
1	reroof Gooseberry large shelter	CI	16,000	16,000
1	add pickup and trailer to mowing crew	CI	16,000	16,000
1	reshingle NRC's (\$5,000 each)	CI	15,000	15,000
1	median cutouts for mowers	CI	12,000	12,000
1	paint Village Green wading pool	CI	2,500	2,500
1	paint Ridgewood wading pool	CI	2,500	2,500
2	repair road west end of Gooseberry	CI	42,000	
2	rip rap bank at pontoon landing	CI	15,000	
2	rip rap observation decks	CI	15,000	
2	upgrade PA system at Matson	CI	6,000	
2	air compressor for PWF pole barn	CI	5,000	·
2	construction flatbed trailer	CI	5,000	
2	dumpster enclosures, pool & Matson	CI	4,000	
2	dock for MB Johnson boat landing	CI	3,000	
3	3 flood emergency gates for roads	CI	6,800	
3	5 flood emergency gates for bike trails	CI	5,500	
3	portable generator	CI	3,000	
	<u> </u>	<u> </u>		

CAPITAL

- * Add and replace play equipment.
- * FM Athletics will reimburse the City for the cost of Centennial irrigation over a 2 year period.
- * Municipal, Village Green and Ridgewood pools need sandblasting and painting badly (6 years).
- * The membrane on Gooseberry shelter exposed and thin.
- * Need pickup and trailer for additional mower and crew.
- * Continue reshingling NRC's
- * Need cutouts on roadway medians so mowers do not have to jump curbs.
- * Gooseberry asphalt road thin, disintegrating.
- * Bank erosion at pontoon landing and 3 observation decks need to be dealt with.
- * Need to add decent speakers to PA system at Matson.
- * Air compressor for mowing crew to do maintenance.
- * Need flatbed construction trailer, (no sides or wheel wells), to off load items with forklift; hockey boards, sod pallets, observation decks.
- * Dumpster enclosures required by City code.
- * Fishermen need a dock to land at MB Johnson boat access.
- * Permanent flood emergency gates instead of barricades.
- * Larger wattage generator to replace existing one.

CITY OF MOORHEAD 2005 BUDGET SUPPLEMENTAL BUDGET REQUESTS

DEPARTMENT VG Mtce
PREPARED BY LDA

ACCOUNT	DESCRIPTION	FUNDING SOURCE	AMOUNT REQUESTED	MANAGER PROPOSAL
ing tree and the second	WILLAGE GREEN MAINT	ENANCE		
A613-497-15-41020	full-time employees-overtime	VG Operating	1,000	
A613-497-15-41040	temporary employees-regular	VG Operating	10,000	5,000
A613-497-15-42120	motor fuels	VG Operating	1,500	750
A613-497-15-42160	chemicals & chemical products	VG Operating	1,000	500
A613-497-15-42175	fertilizers	VG Operating	1,000	500
A613-497-15-42180	seed and soil	VG Operating	3,000	1,000
A613-497-15-43100	professional services	VG Operating	2,000	1,000
A613-497-15-43860	utilities	VG Operating	2,700	1,000
A613-497-15-44040	mach & equip-repair & mtce	VG Operating	1,500	750
A613-497-15-44180	rentals	VG Operating	500	500
A613-497-15-44370	travel, training, conferences	VG Operating	3,000	1,000

11	asphalt between shops - City staff	CI	20,000	10,000
1	greens cover replacement	CI	10,000	10,000
1	plastic fence for pro shop area	CI	3,500	3,500
1	generator	CI	1,700	1,700
1	3" water pump	CI	1,200	1,200
2	add 50 hp small tractor /deep tine aerator for greens	CI	55,000	
2	vibratory rollers for greens mower	CI	6,700	
		 		

OPERATING

- * 1020 Reflect actual costs
- * 1040 Need additional money to hire quality employees
- * 2120 Actual costs have risen
- * 2160 increased product costs
- * 2170 increased product costs
- * 3100 Need to hire out deep tine aeration of back nine greens
- * 2180 traps need sand badly
- * 3860 Public Service increased charges and new double row irrigation puts out more water
- * 4040 Major repair needed on 2 pieces of equipment
- * 4180 Increased costs for Jiffy Jons
- * 4370 Attend national conference and other trade shows

CAPITAL

- * Install asphalt between shops.
- * Continue replacing greens covers.
- * Plastic fence to put around clubhouse.
- * Generator to use out on course. Runs pressure washer to thaw out catch basins in spring, run tools, etc.
- * Pump to pump out traps after rains.
- * Need 50 hp small tractor to run deep tine aerifier and also to pull vacuum. Deep tine aerator for 18" aerifying of greens.
- * Vibratory rollers for smoother greens.

CITY OF MOORHEAD 2005 BUDGET SUPPLEMENTAL BUDGET REQUESTS

DEPARTMENT Meadows Mtce
PREPARED BY LDA

ACCOUNT	DESCRIPTION	FUNDING SOURCE	AMOUNT REQUESTED	MANAGER PROPOSAL
12.15 12.15	MEADOWS MAINTENA	NCE . THE	No.	Part of the second
A613-497-25-41020	full-time employees overtime	Mdws Operating	1,000	
A613-497-25-41040	temporary employees-regular	Mdws Operating	10,000	5,000
A613-497-25-42120	motor fuels	Mdws Operating	3,000	1,000
A613-497-25-42130	lubricants and additives	Mdws Operating	750	
A613-497-25-42160	chemicals & chemical products	Mdws Operating	750	750
A613-497-25-42175	fertilizers	Mdws Operating	2,000	1,000
A613-497-25-42180	seed and soil	Mdws Operating	2,000	1,000
A613-497-25-42190	operating supplies	Mdws Operating	4,200	1,000
A613-497-25-42270	utility system supplies	Mdws Operating	2,000	1,000
A613-497-25-43860	utilities	Mdws Operating	2,700	1,000
A613-497-25-44020	utility system maintenance	Mdws Operating	1,000	500
A613-497-25-44040	mach & equip-reoair & mtce	Mdws Operating	3,400	1,000
A613-497-25-44370	travel, training, conferences	Mdws Operating	3,000	1,000
1	replace VFD for irrigation pumps	CI	17,000	17,000
11	fix bridge on #7	CI	17,000	17,000
11	add utility vehicle	CI	16,000	16,000
1	greens cover replacement	CI	10,000	10,000
1	finish clubhouse concrete	CI	10,000	10,000
1	extend cart paths	CI	5,000	5,000
1	greens mower trailer	CI	1,000	1,000
2	amazon groundskeeper	CI	19,000	
2	building improvements	CI	10,000	
2	clubhouse landscaping	CI	7,000	
2	buy used rain trains from Fargo CC	CI	1,000	
3	buffalo blower	CI	7,500	
3	air conditioner	CI	700	

OPERATING

- * 1020 Reflect actual costs
- * 1040 Reflect actual costs and needed help
- * 2120 Increased fuel costs
- * 2160 5% increase in product costs
- * 2170 Fertilizer prices go up with fuel prices, like to increase fertilizer on roughs
- * 2180 Increase in trucking costs, bunkers need sand
- * 2190 Add a trash pump, generator and uniforms for crew
- * 2270 Casings and gears on irrigation heads need replacement, wear due to age
- * 3860 Public Service has increased fees
- * 4020 Rebuild otterbines
- * 4040 Need to replace motor in old Jacobsen
- * 4370 Would like to attend National seminar and trade shows

CAPITAL

- * High priority to replace VFD's for irrigation pumps.
- * Fix wing wall on bridge, hole #7.
- * Add a utility vehicle for crew.
- * Continue replacing greens covers.
- * Finish concrete around clubhouse.
- * Extend par 3 cart paths, 5 to 6, 8 to 9, 10 to 11.
- * Need trailer for walk behind geensmower.
- * Amazon groundskeeper to clean up fairways when aerifying, decrease mud and complaints.
- * Move chemical room, enlarge lunchroom and make room for ice machine.
- * Fund Clubhouse landscaping as proposed
- * Fargo CC has 4 rain train commercial sprinklers they will sell for \$1,000. Sell for \$1,800 each new.
- * Buffalo blower could be used to blow aerified plugs off fairway, but the Amazon groundkeeper would be preferred.
- * Air conditioner for lunchroom.

CITY OF MOORHEAD 2004 - 2005 ADOPTED BUDGET COMPARISON OPERATIONS DEPARTMENT

Acct #		2004 BUDGET	2005 BUDGET	INCREASE (DECREASE)
Acci #	Street / Sanitation / Fleet Division:		BODGLI	(DECKLAGE)
A100-431-21	Street & Alley	1,062,316	1,074,790	12,474
A100-431-23	Street Cleaning	230,000	232,180	2,180
A100-431-25	Snow & Ice	144,330	147,905	3,575
A100-431-60	Traffic Signs	71,236	72,230	994
A603 Fund	Sanitation	2,644,824	2,977,800	332,976
A100-431-70	Central Mtce Shop	853,379	866,140	12,761
A701 Fund	Vehicles & Equipment	916,984	976,000	59,016
Arorrand	Vernoies & Equipment	5,923,069	6,347,045	423,976
		0,020,000	0,011,010	120,010
	Park / Golf / Building Maintenance	. /		
	Pest Control / Forestry Division:	<u></u>		
A100-419-40	General Govt Bldg	182,425	206,950	24,525
A225-452-00	Park Mtce	607,556	664,010	56,454
A225-451-27	Centennial Complex	44,340	45,670	1,330
A613 Fund	Golf Course Mtce	610,186	666,715	56,529
A614 Fund	Town & Country Course Mtce	-	27,598	27,598
A651 Fund	Forestry	423,270	563,425	140,155
A652 Fund	Pest Control	331,563	394,790	63,227
		2,199,340	2,569,158	369,818
	Capital: *			
A415-419-40	CI - General Govt Bldg		58,000	58,000
A415-431-00	CI - Street & Alley	-	-	-
A415-431-70	CI - Central Mtce Shop	5,000	-	(5,000)
A415-452-00	CI - Park Mtce	274,500	225,000	(49,500)
A415-496-00	CI - Pest Control		30,000	30,000
A415-497-15	CI - Meadows Mtce	35,000	26,400	(8,600)
A415-497-25	CI - Village Green Mtce	56,200	76,000	19,800
		370,700	415,400	44,700
				
	Total Operations Department	\$ 8,493,109	\$ 9,331,603	\$ 838,494

CITY OF MOORHEAD FINAL 2005 BUDGET OPERATIONS DEPARTMENT

Account	Description	2004 BUDGET	2005 BUDGET	INCREASE (DECREASE)	% CHG
A100-419-40-34101	BUILDING MAINTENANCE-PSD	25,790	25,790	-	-
	DUPLICATING AND COPYING	15,000	15,000		-
	OFFICE SUPPLIES	3,000	3,000	-	-
	MUNICIPAL STATE AID-MAINTENANC	18,900	18,900	-	
	MUNICIPAL STATE AID-CONSTRUCT.	145,500	145,500	-	-
	SIGN MAINTENANCE	· <u>-</u>	2,000	2,000	-
A100-431-60-36301	MISCELLANEOUS	_	500	500	-
A100-431-70-34308	GARAGE LABOR	60,000	45,000	(15,000)	-25.0%
A100-431-70-34309	GASOLINE AND OIL	300,000	317,000	17,000	5.7%
A100-431-70-34310	PARTS & MATERIALS	280,000	280,000	_	_
	GENERAL FUND REVENUES	848,190	852,690	4,500	0.5%
A100-419-40-41010	FULL-TIME EMPLOYEES-REGULAR	5,686	5,519	(167)	-2.9%
A100-419-40 - 41210	PERA CONTRIBUTIONS	314	306	(8)	-2.5%
A100-419-40-41220	FICA CONTRIBUTIONS	434	423	(11)	-2.5%
A100-419-40-41310	HEALTH INSURANCE	342	373	31	9.1%
A100-419-40-41330	LIFE INSURANCE	7	7	-	-
A100-419-40-41510	WORKER'S COMPENSATION	152	151	(1)	-0.7%
A100-419-40-42080	OFFICE SUPPLIES	6,000	6,000	•	-
A100-419-40-42120	MOTOR FUELS	1,500	1,800	300	20.0%
A100-419-40-42190	OPERATING SUPPLIES	5,000	7,000	2,000	40.0%
A100-419-40-43076	PAYMENTS TO COUNTY TREASURER	550	550	-	-
A100-419-40-43100	PROFESSIONAL SERVICES	2,400	17,400	15,000	625.0%
A100-419-40-43210	TELEPHONE SERVICES	600	600	-	-
A100-419-40-43220	POSTAGE	-	500	500	-
A100-419-40-43610	GENERAL LIABILITY	9,690	12,270	2,580	26.6%
A100-419-40-43630	AUTOMOBILE INSURANCE	1,330	1,210	(120)	- 9.0%
A100-419-40-43860	UTILITIES	69,000	69,000	-	-
A100-419-40-44010	BUILDING-REPAIR & MAINTENANCE	47,000	48,791	1,791	3.8%
A100-419-40-44040	MACH & EQUIP-REPAIR & MTCE	15,200	15,200	-	•
A100-419-40-44060	ELEVATOR-REPAIR & MTCE.	4,800	4,800	-	-
A100-419-40-44180	RENTALS	400	400	-	-
A100-419-40-44190	CITY EQUIPMENT RENTAL	6,220	8,850	2,630	42.3%
A100-419-40-44330	DUES AND SUBSCRIPTIONS	500	500	-	-
A100-419-40-46120	LONG TERM OGLIGATION-ENERGY LO	1,800	1,800	-	-
A100-419-40-47205	TRANSFER TO PIR FUND	3,500	3,500	-	<u> </u>
	GENERAL GOVERNMENT BUILDING EXPENDITURES		206,950	24,525	13.4%
A100-431-21-41010	FULL-TIME EMPLOYEES-REGULAR	278,269	270,974	(7,295)	-2.6%
A100-431-21-41020	FULL-TIME EMPLOYEES-OVERTIME	5,200	5,200	-	-
A100-431-21-41040	TEMPORARY EMPLOYEES-REGULAR	16,300	16,300	-	-
A100-431-21-41120	LONGEVITY AND EDUCATIONAL	3,290	3,500	210	6.4%
A100-431-21-41210	PERA CONTRIBUTIONS	15,663	14,600	(1,063)	-6.8%
A100-431-21-41220	FICA CONTRIBUTIONS	22,928	21,457	(1,471)	-6.4%

Account	Description	2004 BUDGET	2005 BUDGET	INCREASE (DECREASE)	% CHG
Δ100-431-21-4131	0 HEALTH INSURANCE	, 28,957	35,101	6,144	21.2%
	0 LIFE INSURANCE	321	329	8	2.5%
	0 UNEMPLOYMENT COMPENSATION	650	700	50	7.7%
	0 WORKER'S COMPENSATION	12,328	17,677	5,349	43.4%
	0 OFFICE SUPPLIES	200	200	-	-
A100-431-21-4212		23,000	28,000	5,000	21.7%
A100-431-21-4219	0 OPERATING SUPPLIES	11,500	11,500	-	-
A100-431-21-4224	0 R-C OIL	43,000	43,000	-	-
A100-431-21-4224	1 ASPHALT	52,000	52,000	-	-
A100-431-21-4224	2 PEA ROCK	20,000	20,000	-	-
A100-431-21-4224	4 GRAVEL	700	700	-	-
A100-431-21-4309	0 ELECTRONIC DATA PROCESSING	12,610	10,022	(2,588)	-20.5%
A100-431-21-4321	0 TELEPHONE SERVICES	1,400	1,400	-	-
A100-431-21-4322	0 POSTAGE	-	100	100	-
A100-431-21-4334	4 AUTOMOBILE ALLOWANCE	3,600	3,600	-	-
A100-431-21-4361	0 GENERAL LIABILITY	22,320	19,110	(3,210)	-14.4%
A100-431-21-4363	0 AUTOMOBILE INSURANCE	7,610	7,420	(190)	-2.5%
A100-431-21-4386	1 STREET LIGHTING	275,000	283,400	8,400	3.1%
A100-431-21-4403	0 IMPROVEMENTS OTHER THAN BLDGS	35,000	35,000	-	-
A100-431-21-4404	0 MACH & EQUIP-REPAIR & MTCE	48,000	50,000	2,000	4.2%
A100-431-21-4419	0 CITY EQUIPMENT RENTAL	111,930	112,300	370	0.3%
A100-431-21-4419	5 CITY RADIO SYSTEM RENTAL	5,600	5,600	-	-
A100-431-21-4433	0 DUES AND SUBSCRIPTIONS	100	100	-	-
A100-431-21-4437	0 TRAVEL, TRAINING, CONFERENCES	1,840	2,500	660	35.9%
A100-431-21-4438	0 MUDJACKING	3,000	3,000	-	-
	STREET AND ALLEY EXPENDITURES	1,062,316	1,074,790	12,474	1.2%
A100-431-23-4101	0 FULL-TIME EMPLOYEES-REGULAR	126,725	126,725	-	-
A100-431-23-4121	0 PERA CONTRIBUTIONS	7,010	7,010	-	-
A100-431-23-4122	0 FICA CONTRIBUTIONS	9,690	9,690	-	-
A100-431-23-4131	0 HEALTH INSURANCE	12,410	12,410	-	-
A100-431-23-4151	0 WORKER'S COMPENSATION	5,735	5,735	-	-
A100-431-23-4212	0 MOTOR FUELS	3,000	3,040	40	1.3%
A100-431-23-4219	0 OPERATING SUPPLIES	7,000	7,500	500	7.1%
A100-431-23-4361	0 GENERAL LIABILITY	-	1,580	1,580	-
A100-431-23-4363	0 AUTOMOBILE INSURANCE	430	490	60	14.0%
A100-431-23-4404	0 MACH & EQUIP-REPAIR & MTCE	8,000	8,000	-	-
A100-431-23-4419	0 CITY EQUIPMENT RENTAL	49,100	49,100	-	-
A100-431-23-4419	5 CITY RADIO SYSTEM RENTAL	900	900	- 	as Masters at all about
	STREET CLEANING EXPENDITURES	230,000	232,180	1,180	0.9%
A100-431-25-4101	0 FULL-TIME EMPLOYEES-REGULAR	50,000	50,000	-	-
A100-431-25-4102	0 FULL-TIME EMPLOYEES-OVERTIME	12,000	12,000	-	•
	0 PERA CONTRIBUTIONS	3,430	4,100	670	19.5%
A100-431-25-4122	0 FICA CONTRIBUTIONS	4,745	5,545	800	16.9%
A100-431-25-4131	0 HEALTH INSURANCE	6,065	6,065		<u>-</u>
A100-431-25-4151	0 WORKER'S COMPENSATION	2,790	3,515	725	26.0%

Account	Description	2004 BUDGET	2005 BUDGET	INCREASE (DECREASE)	% CHG
A100-431-25-42120	MOTOR FUELS	4,000	5,000	1,000	25.0%
A100-431-25-42185	ICE CONTROL SUPPLIES	18,000	18,000	-	-
A100-431-25-42190	OPERATING SUPPLIES	7,000	7,000	-	-
A100-431-25-44040	MACH & EQUIP-REPAIR & MTCE	5,000	5,380	380	7.6%
A100-431-25-44190	CITY EQUIPMENT RENTAL	30,400	30,400	-	•
A100-431-25-44195	CITY RADIO SYSTEM RENTAL	900	900	-	-
	SNOW AND ICE REMOVAL EXPENDITURES	144,330	147,905	3,575	2.5%
A100-431-60-41010	FULL-TIME EMPLOYEES-REGULAR	34,611	33,987	(624)	-1.8%
A100-431-60-41020	FULL TIME EMPLOYEES-OVERTIME	500	500	-	-
A100-431-60-41210	PERA CONTRIBUTIONS	1,943	1,879	(64)	-3.3%
A100-431-60-41220	FICA CONTRIBUTIONS	2,686	2,599	(87)	-3.2%
A100-431-60-41310	HEALTH INSURANCE	3,420	3,732	312	9.1%
A100-431-60-41330	LIFE INSURANCE	24	24	-	-
A100-431-60-41510	WORKER'S COMPENSATION	1,182	2,046	864	73.1%
A100-431-60-42120	MOTOR FUELS	1,100	1,300	200	18.2%
A100-431-60-42190	OPERATING SUPPLIES	6,000	7,013	1,013	16.9%
A100-431-60-42260	SIGN REPAIR MATERIALS	10,000	10,000	-	-
A100-431-60-43210	TELEPHONE SERVICES	230	230	-	-
A100-431-60-43610	GENERAL LIABILITY	550	350	(200)	-36.4%
A100-431-60-44040	MACH & EQUIP-REPAIR & MTCE	5,500	5,000	(500)	-9.1%
A100-431-60-44180	RENTALS	100	100	-	-
A100-431-60-44190	CITY EQUIPMENT RENTAL	2,620	2,700	80	3.1%
A100-431-60-44195	CITY RADIO SYSTEM RENTAL	470	470	-	-
A100-431-60-44370	TRAVEL, TRAINING, CONFERENCES	300	300	-	-
	TRAFFIC SIGNS EXPENDITURES	71,236	72,230	994	1.4%
A100-431-70-41010	FULL-TIME EMPLOYEES-REGULAR	106,842	105,205	(1,637)	-1.5%
A100-431-70-41020	FULL-TIME EMPLOYEES-OVERTIME	2,700	2,700	-	-
A100-431-70-41030	PART-TIME EMPLOYEES-REGULAR	18,658	18,325	(333)	-1.8%
A100-431-70-41210	PERA CONTRIBUTIONS	7,089	6,830	(259)	- 3.7%
A100-431-70-41220	FICA CONTRIBUTIONS	9,807	9,446	(361)	-3.7%
A100-431-70-41310	HEALTH INSURANCE	11,172	9,943	(1,229)	-11.0%
A100-431-70-41330	LIFE INSURANCE	82	89	7	8.5%
A100-431-70-41510	WORKER'S COMPENSATION	3,619	4,466	847	23.4%
A100-431-70-42080	OFFICE SUPPLIES	500	900	400	80.0%
A100-431-70-42120	MOTOR FUELS	800	950	150	18.8%
A100-431-70-42170	CLOTHING	400	500	100	25.0%
A100-431-70-42190	OPERATING SUPPLIES	14,900	14,900	-	•
A100-431-70-42600	MACH. & EQUIPPARTS INVENTORY	280,000	280,000	-	-
A100-431-70-42650	MOTOR FUELS-BULK	300,000	317,000	17,000	5.7%
A100-431-70-43076	PAYMENTS TO COUNTY TREASURER	300	300	-	-
A100-431-70-43090	ELECTRONIC DATA PROCESSING	19,570	19,570	-	-
A100-431-70-43100	PROFESSIONAL SERVICES	4,500	4,500	-	-
A100-431-70-43210	TELEPHONE SERVICES	4,500	4,500	-	-
A100-431-70-43220	POSTAGE	200	200		-
	GENERAL LIABILITY	9,730	4,430	(5,300)	-54.5%
	•	-,	· • · - -	,	

Account	Description	2004 BUDGET	2005 BUDGET	INCREASE (DECREASE)	% CHG
A100-431-70-43630	AUTOMOBILE INSURANCE	410	360	(50)	-12.2%
A100-431-70-43860	UTILITIES	46,000	47,806	1,806	3.9%
A100-431-70-44010	BUILDING-REPAIR & MAINTENANCE	8,000	8,000	-	-
A100-431-70-44040	MACH & EQUIP-REPAIR & MTCE	1,000	1,200	200	20.0%
A100-431-70-44190	CITY EQUIPMENT RENTAL	1,100	2,250	1,150	104.5%
A100-431-70-44195	CITY RADIO SYSTEM RENTAL	1,150	1,150	-	-
A100-431-70-44330	DUES AND SUBSCRIPTIONS	120	120	-	-
A100-431-70-44370	TRAVEL, TRAINING, CONFERENCES	230	500	270	117.4%
	CENTRAL MAINTENANCE SHOP EXPENDITURES	853,379	866,140	12,761	1.5%
A225-451-27-42110	CLEANING SUPPLIES	100	100	-	-
A225-451-27-42190	OPERATING SUPPLIES	7,000	7,000	-	-
A225-451-27-42230	BUILDING REPAIR SUPPLIES	500	500	-	-
A225-451-27-43210	TELEPHONE SERVICES	400	400	-	-
A225-451-27-43610	GENERAL LIABILITY	340	350	10	2.9%
A225-451-27-43860	UTILITIES	31,000	31,000	-	-
A225-451-27-44010	BUILDING-REPAIR & MAINTENANCE	500	1,000	500	100.0%
A225-451 - 27-44030	IMPROVEMENTS OTHER THAN BLDGS	2,000	2,000	-	-
A225-451-27-44040	MACH & EQUIP-REPAIR & MTCE	2,500	3,320	820	32.8%
	CENTENNIAL COMPLEX EXPENDITURES	44,340	45,670	1,330	3.0%
A225-452-00-41010	FULL-TIME EMPLOYEES-REGULAR	216,124	224,216	8,092	3.7%
A225-452-00-41020	FULL-TIME EMPLOYEES-OVERTIME	4,000	4,000	-	-
A225-452-00-41040	TEMPORARY EMPLOYEES-REGULAR	100,000	100,000	-	-
A225-452-00-41210	PERA CONTRIBUTIONS	12,169	12,613	444	3.6%
A225-452-00-41220	FICA CONTRIBUTIONS	25,636	25,141	(495)	-1.9%
A225-452-00-41310	HEALTH INSURANCE	19,845	25,524	5,679	28.6%
A225-452-00-41330	LIFE INSURANCE	165	180	15	9.1%
A225-452-00-41510	WORKER'S COMPENSATION	8,691	8,652	(39)	-0.4%
A225-452-00-42080	OFFICE SUPPLIES	200	200	-	-
A225-452-00-42120	MOTOR FUELS	13,000	15,934	2,934	22.6%
A225-452-00-42160	CHEMICALS & CHEMICAL PRODUCTS	3,500	3,500	-	-
A225-452-00-42180	HEATING OIL	350	350	-	-
A225-452-00-42190	OPERATING SUPPLIES	30,000	30,000	-	-
A225-452-00-42280	REPAIR & MTCE SUPPLIES	5,000	5,000	-	-
A225-452-00-43076	PAYMENTS TO COUNTY TREASURER	2,000	2,000	-	-
A225-452-00-43100	PROFESSIONAL SERVICES	1,488	1,500	12	0.8%
A225-452-00-43210	TELEPHONE SERVICES	1,000	1,400	400	40.0%
A225-452-00-43220	POSTAGE	100	100	•	-
A225-452-00-43610	GENERAL LIABILITY	46,060	63,200	17,140	37.2%
A225-452-00-43630	AUTOMOBILE INSURANCE	4,000	3,650	(350)	-8.8%
A225-452-00-43860		2,000	2,000	-	-
	BUILDING-REPAIR & MAINTENANCE	3,200	6,000	2,800	87.5%
	IMPROVEMENTS OTHER THAN BLDGS	3,800	3,800	<u>-</u>	-
	MACH & EQUIP-REPAIR & MTCE	30,498	41,500	11,002	36.1%
A225-452-00-44180		3,000	3,000	-	•
A225-452-00-44190	CITY EQUIPMENT RENTAL	63,580	72,400	8,820	13.9%

Account	Description	2004 BUDGET	2005 BUDGET	INCREASE (DECREASE)	% CHG
A225-452-00-4419	5 CITY RADIO SYSTEM RENTAL	6,350	6,350		-
A225-452-00-4433	D DUES AND SUBSCRIPTIONS	290	300	10	3.4%
A225-452-00-4437	TRAVEL, TRAINING, CONFERENCES	1,510	1,500	(10)	-0.7%
17 a 17 a 17 day	PARK MAINTENANCE EXPENDITURES	607,556	664,010	56,454	9.3%
A415-419-40-4530	IMPROVEMENTS OTHER THAN BLDGS	-	58,000	58,000	-
	CITY HALL - ADMINISTRATION EXPENDITURES		58,000	58,000	Maria Cara
A415-431-70-4401	BUILDING-REPAIR & MAINTENANCE	5,000	-	(5,000)	-100.0%
	CI - PUBLIC WORKS FACILITY EXPENDITURES	5,000		(5,000)	-100.0%
A415-452-00-4219	O OPERATING SUPPLIES	12,000	-	(12,000)	-100.0%
A415-452-00-4401	BUILDING-REPAIR & MAINTENANCE	30,000	15,000	(15,000)	-50.0%
A415-452-00-4403	IMPROVEMENTS OTHER THAN BLDGS	20,500	31,000	10,500	51.2%
A415-452-00-4520	D BUILDINGS	16,000	•	(16,000)	-100.0%
A415-452-00-4521	BUILDING - REHABILITATION	45,000	16,000	(29,000)	- 64.4%
A415-452-00-4530	IMPROVEMENTS OTHER THAN BLDGS	143,000	47,000	(96,000)	-67.1%
A415-452-00-4540	0 MACHINERY & EQUIPMENT	8,000	116,000	108,000	1350.0%
	CI - PARK MAINTENANCE EXPENDITURES	274,500	225,000	(49,500)	-18.0%
A415-496-00-4219	O OPERATING SUPPLIES	- -11)	30,000	30,000	
A445 407 45 4040	CI - COMMUNITY DEVELOPMENT EXPENDITURES	40.000	30,000	(10,000)	-100.0%
	O OPERATING SUPPLIES O SMALL TOOLS & MINOR EQUIPMENT	10,000	- 16,400	16,400	-100.0%
	O IMPROVEMENTS OTHER THAN BLDGS	2,000	10,400	(2,000)	-100.0%
A415-497-15-4520		10,000	- -	(10,000)	-100.0%
	D BUILDING - REHABILITATION	5,000	<u>-</u>	(5,000)	-100.0%
	0 IMPROVEMENTS OTHER THAN BLDGS	19,200	10,000	(9,200)	-47.9%
	0 MACHINERY & EQUIPMENT	10,000	-	(10,000)	-100.0%
	CI - VILLAGE GREEN MAINTENANCE EXPENDITURES	56,200	26,400	(29,800)	-53.0%
A415-497-25-4219	O OPERATING SUPPLIES	10,000	***************************************	(10,000)	-100.0%
A415-497-25-4240	SMALL TOOLS & MINOR EQUIPMENT	-	11,000	11,000	-
A415-497-25-4403	IMPROVEMENTS OTHER THAN BLDGS	10,000	-	(10,000)	-100.0%
A415-497-25-4530	IMPROVEMENTS OTHER THAN BLDGS	5,000	32,000	27,000	540.0%
A415-497-25-4540	MACHINERY & EQUIPMENT	10,000	33,000	23,000	230.0%
	CI - MEADOWS MAINTENANCE EXPENDITURES	35,000	76,000	41,000	117.1%
A603-495-00-3340	4 STATE - PERA AID	4,790	4,790	-	-
A603-495-00-3621	INTEREST EARNINGS	63,260	25,000	(38,260)	-60.5%
A603-495-00-3622	CONTAINER RENTAL	10,000	11,000	1,000	10.0%
A603-495-00-3629	5 SALE OF RECYCABLE MATERIAL	20,000	20,000	-	-
A603-495-00-3629	SALE OF REFUSE BAGS	62,500	25,000	(37,500)	-60.0%
A603-495-00-3701	0 SERVICE CHARGES	2,074,058	2,136,000	61,942	3.0%
A603-495-00-3702	D DUMPING FEES	280,000	450,000	170,000	60.7%
A603-495-00-3999	9 FROM RESERVES	-	175,800	175,800	-
	O COUNTY - RECYCLING ASSISTANCE	128,716	128,710	(6)	0.0%
A603-495-30-3629	5 SALE OF RECYCLABLE CONTAINERS	1,500	1,500	- 	- 40.00
A000 405 40 445	SANITATION REVENUES	2,644,824	2,977,800	332,976	12.6%
	D FULL-TIME EMPLOYEES-REGULAR	554,475	517,677	(36,798)	-6.6% 12.5%
A603-495-10-4102	0 FULL-TIME EMPLOYEES-OVERTIME	40,000	45,000	5,000	12.5%

Account	Description	2004 BUDGET	2005 BUDGET	INCREASE (DECREASE)	% CHG
A603-495-10-41040	TEMPORARY EMPLOYEES-REGULAR	33,000	22,800	(10,200)	-30.9%
A603-495-10-41120	LONGEVITY AND EDUCATIONAL	4,860	5,000	140	2.9%
A603-495-10-41210	PERA CONTRIBUTIONS	32,861	31,670	(1,191)	-3.6%
A603-495-10-41220	FICA CONTRIBUTIONS	47,597	44,781	(2,816)	- 5.9%
A603-495-10-41310	HEALTH INSURANCE	62,142	62,749	607	1.0%
A603-495-10-41330	LIFE INSURANCE	406	377	(29)	-7.1%
A603-495-10-41410	UNEMPLOYMENT COMPENSATION	-	4,000	4,000	-
A603-495-10-41510	WORKER'S COMPENSATION	32,119	33,617	1,498	4.7%
A603-495-10-42080	OFFICE SUPPLIES	750	750	-	•
A603-495-10-42120	MOTOR FUELS	40,000	59,869	19,869	49.7%
A603-495-10-42170	CLOTHING	8,760	8,000	(760)	- 8.7%
A603-495-10-42190	OPERATING SUPPLIES	14,000	16,000	2,000	14.3%
A603-495-10-42281	CONTAINER REPAIR SUPPLIES	15,000	15,000	-	-
A603-495-10-43010	AUDITING AND ACCOUNTING FEES	3,240	4,000	760	23.5%
A603-495-10-43076	PAYMENTS TO COUNTY TREASURER	500	500	-	-
A603-495-10-43090	ELECTRONIC DATA PROCESSING	710	710	-	-
A603-495-10-43100	PROFESSIONAL SERVICES	-	2,000	2,000	-
A603-495-10-43210	TELEPHONE SERVICES	2,250	2,250	-	-
A603-495-10-43220	POSTAGE	-	1,000	1,000	-
A603-495-10-43540	PRINTING	1,500	1,500	-	-
A603-495-10-43610	GENERAL LIABILITY	16,770	10,650	(6,120)	- 36.5%
	AUTOMOBILE INSURANCE	7,320	7,030	(290)	-4.0%
	AUTO LIABILITY DEDUCTIBLE	3,500	3,500	-	-
A603-495-10-43860		22,000	26,500	4,500	20.5%
	BUILDING-REPAIR & MAINTENANCE	5,000	5,000	-	-
	IMPROVEMENTS OTHER THAN BLDGS	-	2,000	2,000	-
	MACH & EQUIP-REPAIR & MTCE	55,000	60,000	5,000	9.1%
	CONTAINER - REPAIR & MTCE	10,000	10,000	-	-
A603-495-10-44180		550	550	-	-
	CITY EQUIPMENT RENTAL	120,904	147,900	26,996	22.3%
	CITY RADIO SYSTEM RENTAL	4,385	4,385	-	-
	DUES AND SUBSCRIPTIONS	200	200	-	-
	TRAVEL, TRAINING, CONFERENCES	500	500	-	7.40/
	COUNTY DUMP-FEES	700,000	750,000	50,000	7.1%
	COLLECTION AND BILLING	80,000	100,000	20,000	25.0%
A603-495-10-45200		-	20,000	20,000 95,000	-
	MACH AND FOLUE MA ION REPAIR	-	95,000 75,000	75,000	_
	MACH AND EQUIP-MAJOR REPAIR	20,000	20,000	-	_
A603-495-10-45800	TRANSFER - GENERAL	359,400	365,530	- 6,130	1.7%
7,000-730-10-47 200	COLLECTION & DISPOSAL EXPENDITURES	2,299,699	2,582,995	283,296	12.3%
A603-495-20-41010	FULL-TIME EMPLOYEES-REGULAR	59,111	92,292	33,181	56.1%
	FULL-TIME EMPLOYEES-OVERTIME	2,500	3,295	795	31.8%
	TEMPORARY EMPLOYEES-REGULAR	10,000	10,000	-	-
	PERA CONTRIBUTIONS	3,408	5,303	1,895	55.6%
100 60 71210		0,.00	3,000	.,	

Account	Description	2004 BUDGET	2005 BUDGET	INCREASE (DECREASE)	% CHG
A603-495-20-41220	FICA CONTRIBUTIONS	5,930	8,058	2,128	35.9%
A603-495-20-41310	HEALTH INSURANCE	6,888	14,069	7,181	104.3%
A603-495-20-41330	LIFE INSURANCE	53	84	31	58.5%
A603-495-20-41410	UNEMPLOYMENT COMPENSATION	1,100	1,200	100	9.1%
A603-495-20-41510	WORKER'S COMPENSATION	3,643	5,854	2,211	60.7%
A603-495-20-42120	MOTOR FUELS	5,000	5,000	-	-
A603-495-20-42170	CLOTHING	800	800	-	-
A603-495-20-42190	OPERATING SUPPLIES	1,200	1,200	-	-
A603-495-20-43210	TELEPHONE SERVICES	300	300	-	-
A603-495-20-43540	PRINTING	150	200	50	33.3%
A603-495-20-43610	GENERAL LIABILITY	2,020	2,400	380	18.8%
A603-495-20-43630	AUTOMOTIVE INSURANCE	760	720	(40)	-5.3%
A603-495-20-43860	UTILITIES	300	300	-	-
A603-495-20-44040	MACH & EQUIP-REPAIR & MTCE	10,000	10,000	-	-
A603-495-20-44190	CITY EQUIPMENT RENTAL	24,040	24,000	(40)	-0.2%
A603-495-20-44195	CITY RADIO SYSTEM RENTAL	450	450	- TO MAKE THE PROPERTY OF THE	-
	COMPOSTING EXPENDITURES	137,653 288 July 1997 (1998)	185,525	47,872	34.8%
A603-495-30-41010	FULL-TIME EMPLOYEES-REGULAR	103,833	101,961	(1,872)	-1.8%
A603-495-30-41020	FULL-TIME EMPLOYEES-OVERTIME	2,500	2,500	-	-
A603-495-30-41120	LONGEVITY AND EDUCATIONAL	1,580	1,600	20	1.3%
A603-495-30-41210	PERA CONTRIBUTIONS	5,879	5,787	(92)	-1.6%
	FICA CONTRIBUTIONS	8,128	7,997	(131)	-1.6%
	HEALTH INSURANCE	10,260	12,396	2,136	20.8%
	LIFE INSURANCE	72	72	-	- 0.0%
	WORKER'S COMPENSATION	5,765	6,297	532	9.2%
A603-495-30-42120		6,000	7,000	1,000	16.7%
A603-495-30-42170		1,000	1,000	-	-
	OPERATING SUPPLIES	500	500	4 000	
	GEN NOTICES AND PUBLIC INFO	3,500	4,500	1,000	28.6%
A603-495-30-43540		500	500	(550)	26.69/
	GENERAL LIABILITY	2,070	1,520	(550)	-26.6%
	AUTOMOBILE INSURANCE	2,320	1,730	(590)	-25.4% 6.4%
	MACH & EQUIP-REPAIR & MTCE	5,000	5,320 22,700	320 35	0.4%
	CITY EQUIPMENT RENTAL	22,665 900	900	-	0.2 /0
	CITY RADIO SYSTEM RENTAL	25,000	25,000	_	_
A603-495-30-44380	RECYCLING EXPENDITURES	207,472	209,280	1,808	0.9%
Δ613-497-15-41010	FULL-TIME EMPLOYEES-REGULAR	102,974	102,870	(104)	-0.1%
	FULL-TIME EMPLOYEES-OVERTIME	4,600	4,600	-	-
	TEMPORARY EMPLOYEES-REGULAR	50,000	55,000	5,000	10.0%
	PERA CONTRIBUTIONS	6,293	5,937	(356)	-5.7%
	FICA CONTRIBUTIONS	12,054	12,066	12	0.1%
	HEALTH INSURANCE	9,600	13,164	3,564	37.1%
	LIFE INSURANCE	60	60	-	-
	UNEMPLOYMENT COMPENSATION	-	1,850	1,850	-
	52.m 25211 00m 210/110H		1,000	.,550	

Account	Description	2004 BUDGET	2005 BUDGET	INCREASE (DECREASE)	% CHG
A613-497-15-41510) WORKER'S COMPENSATION	4,463	4,642	179	4.0%
A613-497-15-42080	OFFICE SUPPLIES	100	100	-	-
A613-497-15-42120	MOTOR FUELS	7,500	8,250	750	10.0%
A613-497-15-42130	LUBRICANTS AND ADDITIVES	925	1,400	475	51.4%
A613-497-15-42160	CHEMICALS & CHEMICAL PRODUCTS	10,500	10,500	-	-
A613-497-15-42175	5 FERTILIZERS	13,000	13,500	500	3.8%
A613-497-15-42180	SEED AND SOIL	9,000	10,000	1,000	11.1%
A613-497-15-42190	OPERATING SUPPLIES	7,948	8,476	528	6.6%
A613-497-15-42270	UTILITY SYSTEM SUPPLIES	2,000	2,000	-	-
A613-497-15-43076	PAYMENTS TO COUNTY TREASURER	275	275	-	-
A613-497-15-43090	ELECTRONIC DATA PROCESSING	1,500	1,500	-	-
A613-497-15-43100	PROFESSIONAL SERVICES	-	1,000	1,000	-
A613-497-15-43210) TELEPHONE SERVICES	300	600	300	100.0%
A613-497-15-43610	GENERAL LIABILITY	1,960	2,200	240	12.2%
	AUTOMOTIVE INSURANCE	400	550	150	37.5%
A613-497-15-43860	UTILITIES	10,300	11,300	1,000	9.7%
	BUILDING-REPAIR & MAINTENANCE	850	850	-	-
	UTILITY SYSTEM MAINTENANCE	1,350	1,350	-	-
) MACH & EQUIP-REPAIR & MTCE	5,500	7,250	1,750	31.8%
A613-497-15-44180		1,300	1,800	500	38.5%
	CITY EQUIPMENT RENTAL	29,780	39,700	9,920	33.3%
	5 CITY RADIO SYSTEM RENTAL	800	800	-	-
	DUES AND SUBSCRIPTIONS	500	500	4 000	200.00/
A613-497-15-44370	TRAVEL, TRAINING, CONFERENCES	500	1,500	1,000	200.0%
A642 407 25 4404	VILLAGE GREEN MAINTENANCE EXPENDITURE) FULL-TIME EMPLOYEES-REGULAR	S 296,332 102,974	325,590 102,870	29,258 (104)	9.9% -0.1%
) FULL-TIME EMPLOYEES-NEGULAR) FULL-TIME EMPLOYEES-OVERTIME	5,000	5,000	(104)	-0.176
) TEMPORARY EMPLOYEES-REGULAR	50,000	55,000	5,000	10.0%
	PERA CONTRIBUTIONS	5,973	5,962	(11)	-0.2%
) FICA CONTRIBUTIONS	12,403	12,065	(338)	-2.7%
) HEALTH INSURANCE	9,600	10,608	1,008	10.5%
) LIFE INSURANCE	60	60	-	-
	UNEMPLOYMENT COMPENSATION	-	1,200	1,200	-
) WORKER'S COMPENSATION	4,584	4,642	58	1.3%
	OFFICE SUPPLIES	100	200	100	100.0%
A613-497-25-42120		8,000	9,000	1,000	12.5%
	LUBRICANTS AND ADDITIVES	750	1,500	750	100.0%
	CHEMICALS & CHEMICAL PRODUCTS	10,250	11,000	750	7.3%
A613-497-25-42175	5 FERTILIZERS	13,000	14,000	1,000	7.7%
A613-497-25-42180	SEED AND SOIL	12,000	13,000	1,000	8.3%
	OPERATING SUPPLIES	8,000	10,000	2,000	25.0%
A613-497-25-42270	UTILITY SYSTEM SUPPLIES	2,200	4,000	1,800	81.8%
A613-497-25-43090	ELECTRONIC DATA PROCESSING	1,390	1,390	-	-
A613-497-25-43210	TELEPHONE SERVICES	600	600	-	-
A613-497-25-43610	GENERAL LIABILITY	1,480	1,960	480	32.4%

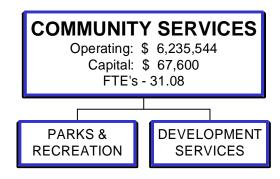
Account	Description	2004 BUDGET	2005 BUDGET	INCREASE (DECREASE)	% CHG
A613-497-25-43630	AUTOMOTIVE INSURANCE	440	560	120	27.3%
A613-497-25-43860	UTILITIES	17,300	18,300	1,000	5.8%
A613-497-25-44010	BUILDING-REPAIR & MAINTENANCE	500	500	-	-
A613-497-25-44020	UTILITY SYSTEM MAINTENANCE	1,350	1,850	500	37.0%
A613-497-25-44030	IMPROVEMENTS OTHER THAN BLDGS	1,000	1,000	-	-
A613-497-25-44040	MACH & EQUIP-REPAIR & MTCE	7,000	8,928	1,928	27.5%
A613-497-25-44180	RENTALS	3,000	3,000	-	-
A613-497-25-44190	CITY EQUIPMENT RENTAL	32,870	39,900	7,030	21.4%
A613-497-25-44195	CITY RADIO SYSTEM RENTAL	1,030	1,030	-	-
A613-497-25-44330	DUES AND SUBSCRIPTIONS	500	500	-	-
A613-497-25-44370	TRAVEL, TRAINING, CONFERENCES	500	1,500	1,000	200.0%
	MEADOWS GOLF COURSE MTCE EXPENDITURES	313,854	341,125	27,271	8.7%
A614-497-15-42120		-	1,000	1,000	-
	CHEMICALS & CHEMICAL PRODUCTS	-	2,500	2,500	-
A614-497-15-42175		-	2,000	2,000	-
A614-497-15-42180		-	2,500	2,500	-
	OPERATING SUPPLIES	-	15,098	15,098	-
	MACH & EQUIP-REPAIR & MTCE	-	1,500	1,500	-
A614-497-15-44190	CITY EQUIPMENT RENTAL	•	3,000	3,000	-
1051 100 00 00101	TOWN & COUNTRY EXPENDITURES	270	27,598 270	27,598	
	STATE - PERA AID INTEREST EARNINGS	270 5,000	3,000	(2,000)	-40.0%
	SERVICE CHARGES	409,000	422,000	13,000	3.2%
	TREE DISPOSAL/BRANCH PICKUP	9,000	12,000	3,000	33.3%
	FROM RESERVES	-	126,155	126,155	-
7001-400 00 00000	FORESTRY REVENUES	423,270	563,425	140,155	33.1%
A651-496-00-41010	FULL-TIME EMPLOYEES-REGULAR	148,864	136,758	(12,106)	-8.1%
	FULL TIME EMPLOYEES-OVERTIME	4,000	4,000	-	-
A651-496-00-41040	TEMPORARY EMPLOYEES-REGULAR	50,000	50,000	-	-
A651-496-00-41210	PERA CONTRIBUTIONS	8,449	7,785	(664)	-7.9%
A651-496-00-41220	FICA CONTRIBUTIONS	15,524	14,607	(917)	-5.9%
A651-496-00-41310	HEALTH INSURANCE	13,941	13,966	25	0.2%
A651-496-00-41330	LIFE INSURANCE	119	118	(1)	-0.8%
A651-496-00-41510	WORKER'S COMPENSATION	4,912	4,666	(246)	-5.0%
A651-496-00-42080	OFFICE SUPPLIES	400	500	100	25.0%
A651-496-00-42120	MOTOR FUELS	8,000	8,000	-	-
A651-496-00-42185	BLACK DIRT	1,000	1,000	-	-
A651-496-00-42190	OPERATING SUPPLIES	46,350	48,120	1,770	3.8%
A651-496-00-43090	ELECTRONIC DATA PROCESSING	2,930	2,930	-	-
A651-496-00-43100	PROFESSIONAL SERVICES	800	800	-	-
A651-496-00-43210	TELEPHONE SERVICES	1,500	600	(900)	-60.0%
A651-496-00-43220	POSTAGE	300	400	100	33.3%
A651-496-00-43540	PRINTING	1,000	1,000	-	-
A651-496-00-43610	GENERAL LIABILITY	3,010	2,170	(840)	-27.9%
A651-496-00-43630	AUTOMOBILE INSURANCE	2,910	2,960	50	1.7%

Account	Description	2004 BUDGET	2005 BUDGET	INCREASE (DECREASE)	% CHG
A651-496-00-44030	IMPROVEMENTS OTHER THAN BLDGS	17,700	17,700	-	-
A651-496-00-44040	MACH & EQUIP-REPAIR & MTCE	15,000	20,000	5,000	33.3%
A651-496-00-44180	RENTALS	3,500	3,500	-	-
A651-496-00-44190	CITY EQUIPMENT RENTAL	24,510	25,900	1,390	5.7%
A651-496-00-44195	CITY RADIO SYSTEM RENTAL	2,150	2,150	-	-
A651-496-00-44330	DUES AND SUBSCRIPTIONS	150	150	-	-
A651-496-00-44370	TRAVEL, TRAINING, CONFERENCES	2,000	945	(1,055)	-52.8%
A651-496-00-44385	COLLECTION AND BILLING	8,100	14,000	5,900	72.8%
A651-496-00-45400	MACHINERY AND EQUIPMENT	-	157,000	157,000	-
A651-496-00-47200	TRANSFER - GENERAL	20,700	21,700	1,000	4.8%
A651-496-00-49999	TO RESERVES	15,451	•	(15,451)	-100.0%
	FORESTRY EXPENDITURES	423,270	563,425	140,155	33,1%
A652-496-50-32240	ANIMAL LICENSES	1,500	1,500	-	-
A652-496-50-33404	STATE - PERA AID	690	690	-	-
A652-496-50-36101	UNCERT S/A, CO PRINC & INTR	2,500	5,000	2,500	100.0%
	INTEREST EARNINGS	1,200	400	(800)	-66.7%
	SERVICE CHARGES	318,473	332,000	13,527	4.2%
A652-496-50-37020		7,200	7,200	-	-
A652-496-50-39999		•	48,000	48,000	-
A652 406 50 41040	MOSQUITO & WEED CONTROL REVENUES FULL-TIME EMPLOYEES-REGULAR	331,563 56,300	394,790 56,061	63,227 (239)	19.1% -0.4%
	FULL-TIME EMPLOYEES-OVERTIME	4,800	4,800	(239)	-0.4%
	TEMPORARY EMPLOYEES-REGULAR	49,000	45,000	(4,000)	-8.2%
	PERA CONTRIBUTIONS	3,382	3,364	(18)	-0.5%
	FICA CONTRIBUTIONS	8,665	8,187	(478)	-5.5%
A652-496-50-41310	HEALTH INSURANCE	4,878	5,344	466	9.6%
A652-496-50-41330	LIFE INSURANCE	47	52	5	10.6%
A652-496-50-41510	WORKER'S COMPENSATION	2,158	2,734	576	26.7%
A652-496-50-42080	OFFICE SUPPLIES	300	300	-	-
A652-496-50-42120	MOTOR FUELS	2,800	4,888	2,088	74.6%
A652-496-50-42160	CHEMICALS & CHEMICAL PRODUCTS	54,798	55,000	202	0.4%
A652-496-50-42190	OPERATING SUPPLIES	2,250	2,250	-	-
A652-496-50-43090	ELECTRONIC DATA PROCESSING	2,470	2,470	-	-
A652-496-50-43100	PROFESSIONAL SERVICES	47,000	47,000	-	-
A652-496-50-43210	TELEPHONE SERVICES	600	500	(100)	-16.7%
A652-496-50-43220	POSTAGE	150	150	-	-
A652-496-50-43540	PRINTING	500	500	-	-
A652-496-50-43610	GENERAL LIABILITY	1,560	1,610	50	3.2%
A652-496-50-43630	AUTOMOBILE INSURANCE	660	620	(40)	-6.1%
A652-496-50-44030	IMPROVEMENTS OTHER THAN BLDGS	1,790	1,790	-	-
A652-496-50-44040	MACH & EQUIP-REPAIR & MTCE	17,300	18,375	1,075	6.2%
A652-496-50-44190	CITY EQUIPMENT RENTAL	12,960	19,400	6,440	49.7%
	CITY RADIO SYSTEM RENTAL	1,055	1,055	-	-
A652-496-50-44370	TRAVEL, TRAINING, CONFERENCES	1,000	1,000	-	-
A652-496-50-44395	COLLECTION AND BILLING	8,000	8,000	-	-

Account	Description	2004 BUDGET	2005 BUDGET	INCREASE (DECREASE)	% CHG
A652-496-50-45400	MACHINERY AND EQUIPMENT	-	57,200	57,200	-
A652-496-50-47200	TRANSFER - GENERAL	47,140	47,140	-	-
	MOSQUITO & WEED CONTROL EXPENDITURES	331,563	394,790	63,227	19.1%
A701-499-50-36210	INTEREST EARNINGS	50,000	25,000	(25,000)	-50.0%
A701 - 499-50-36291	SALE OF EQUIPMENT	20,000	20,000	-	-
A701-499-50-38400	VEHICLE & EQUIPMENT CHARGES	837,984	922,000	84,016	10.0%
A701-499-50-38410	FUEL SYSTEM REPLACE & MTCE	9,000	9,000	-	-
n - Age greeks, Miss - Albanda - Alb	VEHICLES & EQUIPMENT REVENUES	916,984	976,000	59,016	6.4%
A701-499-50-42190	OPERATING SUPPLIES	3,700	3,700	-	-
A701-499-50-44040	MACH & EQUIP-REPAIR & MTCE	6,500	6,500	-	-
A701-499-50-44370	TRAVEL, TRAINING, CONFERENCES	500	500	-	-
A701-499-50-44380	AUCTION	5,000	5,000	-	-
A701-499-50-45400	MACHINERY AND EQUIPMENT	835,102	858,000	22,898	2.7%
A701-499-50 -4 6010	BOND PRINCIPAL	60,000	65,000	5,000	8.3%
A701-499-50-46110	BOND INTEREST	5,782	3,022	(2,760)	-47.7%
A701-499-50-46200	FISCAL AGENTS' FEES	400	400	-	-
A701-499-50-49999	TO RESERVES	-	33,878	33,878	-
CONDITION AND STATE OF A SECTION AND A SECTION AND A SECTION ASSESSMENT ASSES	VEHICLES & EQUIPMENT EXPENDITURES	916.984	976,000	59,016	6.4%

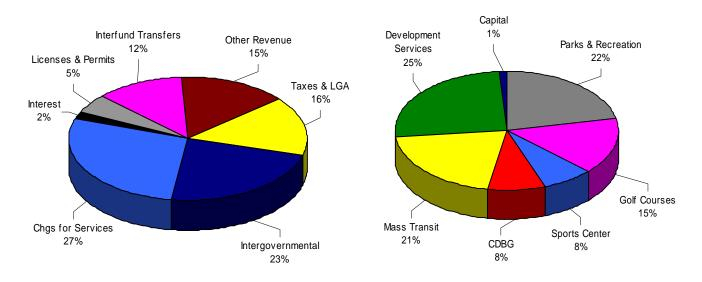


COMMUNITY SERVICES DEPARTMENT



FINANCING PLAN

PROGRAM ALLOCATION



MISSION STATEMENT – The mission of the Community Services Department is to improve the quality of life for its citizens by providing a comprehensive system of parks, recreation, cultural and human services programs and by assisting residents and businesses in creating a quality living environment through community development and revitalization.

A blueprint for Moorhead ...



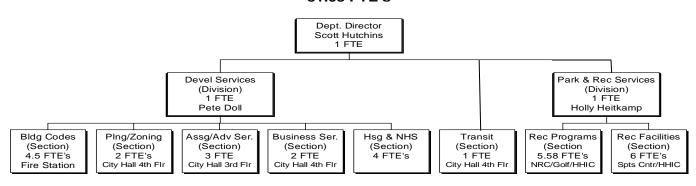
... building tomorrow today!



COMMUNITY SERVICES DEPARTMENT (Continued)

The Community Services Department (CSD) plays a key role in making Moorhead a community in which people are proud to live, work, invest, learn, and play. CSD programs and projects seek to improve the economic, residential, and aesthetic environment of the community by retaining existing business and attracting new ones, preserving and/or redeveloping aging and blighted areas, ensuring a mix of quality housing choices, supporting and strengthening Moorhead's distinct and diverse neighborhoods and providing exceptional recreational offerings.

Community Services Dept. 31.08 FTE's



DEPARTMENTAL HIGHLIGHTS: 2004 was a banner year for Moorhead and for CSD. Among the most visible and measurable outcomes:

- Economic Growth Across All Sectors of the Moorhead Economy
- Housing Production: January July: 321 housing starts, \$32 million value, poised to outpace past two record years
- Master Planned Community unveiled: Horizon Shores 1,000 housing units plus commercial and recreational amenities

A blueprint for Moorhead ...





COMMUNITY SERVICES DEPARTMENT (Continued)

- Onset of Significant Downtown Redevelopment on East 4th & South Main
- Completion of Community Development Block Grant Five-Year Plan, Housing Market Study, and Comprehensive Plan Update
- Advocated for Greyfields and Venture Capital Legislation
- Extended Infrastructure to McCARA's 3rd Addition
- JOBZ: Midwest Construction Services, RDO Equipment, SM Enterprises





In 2005, the Community Services Department intends to play an equally vital role in positioning Moorhead to achieve continued success. Opportunities for the future include:

- Expand Economic Development Growth (Residential, Commercial, Industrial)
- Prepare a Parks Capital Improvement Plan
- Undertake Sport Center Facilities Plan and Improvements
- Identify Further Opportunity for Transit Consolidation with Fargo
- Undertake Zoning & Subdivision Update Including Design Standards
- Prepare Specific Growth Area, Neighborhood, and Corridor Plans
- Expand JOBZ Marketing Efforts






COMMUNITY SERVICES DEPARTMENT (Continued)

Highlighted Program: The Mayor and City Council recently approved a new Comprehensive Plan for the City of Moorhead. The Plan is a tool for guiding the growth and redevelopment of Moorhead.

The Plan contains a vision for the community's future with general directions, policies and strategies for reaching that vision. Based upon the direction established in the Plan, new implementation plans, ordinances and codes are being drafted to guide the City towards its new found vision.





CITY OF MOORHEAD 2005 BUDGET BEOLIE

08/18/04 3:09 PM

SUPPLEMENTAL BUDGET REQUESTS

DEPARTMENT CSD
PREPARED BY las

ACCOUNT	DESCRIPTION	FUNDING SOURCE	AMOUNT REQUESTED	MANAGER PROPOSAL
	ASSESSING			
Revenue	Broker Fees (In-house appraisals)	Revenue	800	800
A100-415-50-44330	Dues & Subscriptions			
7,700 7,70 00 7,700	Broker License Fee Renewal	Gen Operating	800	800
	PLANNING			
A415-	Professional Services			***
A+10-	Near Southside Neighborhood Plan - \$30,000 in 2004	CI	35,000	
	CamTown Corridor Study - \$10,000 in 2004	CI	15,000	
	First Avenue North Corridor Study	CI	15,000	
taa maa aa aa ah ah aa aa ah ah ah ah ah ah a	ECONOMIC DEVELOPM	IENT :		
A231-465-00-44370	Certified Economic Developer	EDA Operating	1,100	1,100
A231-403-00-44370	Continued Economic Developer	LD/ Coperating	1,100	1,100
1400 Sept. 10 Sept. 1	Laboration and discount and the second and the seco	A. 31	A Colonia	
A612 409 10 44020	AIRPORT Improvements Other than Buildings	Airport Operating	7,000	7 000
A612-498-10-44030	Crosswind Runway Construction	Airport Operating	7,000	7,000
	Closswild Rullway Collstituction			
	Moorhead would partner Federal funds (90%)			
	to construct a crosswind runway. Environmental			
	studies completed in 2001 will soon become too			
	outdated to be useful. Public hearings for Cnty,			
	Dilworth and township input will be required.			
	MnDOT will pay 2/3 of the cost.			
	Zoning for a crosswind runway has been delayed			
	for the past three years. Environmental studies			
·····	completed in 2001 will soon become too outdated			
	and void. State funds (2/3 match) will be			
· · · · · · · · · · · · · · · · · · ·	partnered with Moorhead's local match (1/3)			
	Environmental and Zoning work must be			
	completed to be eligible for Federal construction			
	funding.			
	0-24-1			
	Capital Improvements	<u> </u>	. 700	
	Tug Door to Access Main Hangar	CI	1,700	1,700
	Ceiling Fans Main Hangar	CI	3,000	3,000
	Replacement Carpet in Arrival/Departure Space	CI	4,000	4,000

08/18/04 3:09 PM

2005 BUDGET

CITY OF MOORHEAD

SUPPLEMENTAL BUDGET REQUESTS

DEPARTMENT Park Rec & HHIC

PREPARED BY Heitkamp

ACCOUNT	DESCRIPTION	FUNDING SOURCE	AMOUNT REQUESTED	MANAGER PROPOSAL
10 m (10 m) 10 m (10 m)	PARK RECREATIO	N		
	Recreation			
1	Park and open space masterplan \$\\$10,000 i	n 2004 CI	35,000	
1	MBJohnson Use Plan	CI	10,000	
1	Market Analysis partially funded by Fargo - 2004	CI	15,000	
1	registration software update	CI	5,000	5,000
1	Pop up tents (3)	CI	1,500	1,500
2	Volleyball equipment indoor	CI	6,700	
3	Light utility Cart festivals / parades/ hjemkomst	CI	8,000	
	River Projects:			<u></u>
1	Additions to floating platform at 1st Ave bridge	CI	2,000	2,000
2	Portage around North Dam	CI	25,000	5,000
	Supplementals			
A225-451-00-41010	upgrade of Temp employee to Permant full time	Park Operating	11,300	11,300
	Add revenue account for integrated rec	Revenue	500	500
	Add Youth Volleyball League			
A225-451-73-34780	Revenue for League	Revenue	3,000	3,000
A225-451-73-41040	Temp salaries	Park Operating	1,000	1,000
A225-451-73-41220	Fica	Park Operating	77	77
A225-451-73-41510	Workers Comp	Park Operating	30	30
A225-451-73-42190	Operating supplies (balls nets T-Shirts)	Park Operating	1,500	1,893
225-451-24-3	Add revenue account for Wading Pools	Revenue	4,000	
A225-451-72-41040	Add temp staff to manage RiverArts / festivals	Park Operating	2,000	2,000
A225-451-72-36260	Sponsors and Bus Ads for River Arts	Revenue	2,000	2,000
ene kangana dari terlik kanan teru				
	Capital Improvements	Singles S		
1	8 foot table replacement	C.I.	8,000	4,000
1	additional audio visual needs	C.I.	5,000	5,000
1	Dumpster enclosure	C.I.	2,500	2,000
1	Replace outside light bollards	C.I.	5,000	5,000
1	front entrance signage	C.I.	3,000	3,000
3	telephone equipment upgrade	C.I.	6,000	
3	Light cans in museum	C.I.	5,000	
	Supplemental			
A226-451-01-44040	Humidifier Parts/Labor (come off warranty)	HHIC Operating	4,000	4,000
A226-451-01-36270	utilities	HHIC Operating	6,000	3,000

The snack bar has never met revenue projections so service was discontinued in 2004.

Increases in Utilities are based on 2003/2004 expenditures

Humidifiers are coming off warranty from 1999 and will require maintenance (parts/labor). This number is based on past repair history.

Transfer excess money from Building general liabilty into Room Rental general liability, to help cover liquor insuance.

08/18/04 3:09 PM

2005 BUDGET

CITY OF MOORHEAD

SUPPLEMENTAL BUDGET REQUESTS

DEPARTMENT GLF CRS / SPT CT PREPARED BY PRO SHOP / HTH

ACCOUNT	DESCRIPTION	FUNDING SOURCE	AMOUNT REQUESTED	MANAGER PROPOSAL
	MEADOWS PRO SHO)P		
	Meadows Capitals			
1	Patio Furniture	CI	6,000	6,000
2	Shed for driving range ball dispenser &	CI	20,000	
2	Carpet for for Pro Shop	CI	5,000	
2	Windshields on golf carts	CI	2,000	2,000
2	Expand Pro Shop check-in area	CI	30,000	
2	Renovate cart storage area to include locker	CI	20,000	
	Meadows Supplementals			
A613-497-20-41040	Increase Temporary Staff	Mdws Operating	4,000	
A613-497-20-42190	Range Balls/Flags	Mdws Operating	2,500	-
A613-497-21-42190	Jr. Golf Equipment	CI	2,000	2,000
· · · · · · · · · · · · · · · · · · ·				
A613-497-10-33105	Add Golf Events coordinator Commission.	Mdws Operating	25,000	25,000
A613-497-10-380 48	Increase revenue 100,000.	Mdws Operating	(100,000)	(100,000)
33	GPS System		?	
	VILLAGE GREEN PRO S	HOP		
	Village Green Capitals			
1	Dumpster enclosure	Cl	2,000	2,000
2	Roll up gate for food beverage	CI .	2,000	2,000
	Village Green Supplementals			
A613-497-10-44010	paint inside of clubhouse	VG Operating	2,000	2,000
	Sports Center Supplementals		l	
A615-498-50-43860	Utilities Sports Center Supplementals	Sp Ctr Operating	4,000	2,000
Concordia would like an u	pgrade to the boards and would be receptive to a c	onversation about a	financial contribution	n.

08/18/04 3:09 PM

2005 BUDGET SUPPLEMENTAL BUDGET REQUESTS

CITY OF MOORHEAD

DEPARTMENT Mass Transit

PREPARED BY Van Beek

ACCOUNT	DESCRIPTION	FUNDING SOURCE	AMOUNT REQUESTED	MANAGER PROPOSAL
	MASS TRANSIT	14 (14 (14 (14 (14 (14 (14 (14 (14 (14 (1 1 1 1	19
	JOINT F-M TRANSIT MAINTENANCE FACILITY			
A230-490-50-39203	Local Share 20% - Year 2005	CIP 2005	233,333	
	Local Share 20% - Year 2006	CIP 2006	233,334	
A230-490-50-33160	Federal share 80%	Federal Transit	1,866,666	
???	TOTAL MOORHEAD COST		2,333,333	· · · · · · · · · · · · · · · · · · ·
	NOTE: \$7 Million x 1/3 Moorhead's ownership = \$2,333,333 x 20% local share = \$466,667. Spread over two years = \$233,333 per year.			
A230-490-50-45406	REPLACE 2000 FORD PARATRANSIT BUS			
A230-490-50-39203	Local Share 20%	CIP	12,400	12,400
A230-490-50-33160	Federal Share 80%	Federal Transit	49,600	49,600
A230-490-50-45406	TOTAL		62,000	62,000
A230-490-00-33401	LOCAL GOVERNMENT AID	LGA	E 222	E 00:
A230-490-00-33401	NOTE: Insufficient fares and other local funds to cover local share of operating and planning grants.	LGA	5,333	5,33
A230-490-65-	MN/DOT MARKETING GRANT			<u> </u>
A230-490-00-31010	Local Share 20%	LGA	3,000	3,000
A230-490-50-33422	State Share 80% (Federal Funds Passed Thru)	Mn/DOT	12,000	12,000
	TOTAL		15,000	12,00
	NOTE: This grant wil pay \$5,000 or approx. 12% of Office Specialist Wages previously paid thru Gen. Fund.			
A230-490-65-43430	Marketing	MN/Dot	10,000	10,00
	REALLOCATION OF WAGES/BENEFITS RELATED TO TRANSFER OF J ENGEL FROM GEN. FUND TO MASS TRANSIT (DUE TO			
A230-490-65-41010	FT Employee-Reg (Engel - 12%) - MT Planning		3,993	3,993
A230-490-65-41210	PERA		221	22
A230-490-65-41220	FICA		306	300
A230-490-65-41310	Health		439	43
A230-490-65-41330	Life		8	
A230-490-65-41510	Workers Comp		35	3
A230-490-40-41010	FT Employee-Reg (Engel - 23%) - MT Fixed Rt		7,902	7,902
A230-490-40-41210	PERA		437	43
A230-490-40-41220	FICA		605	60:
A230-490-40-41310	Health		869	869
A230-490-40-41330	Life		17	1
A230-490-40-41510	Workers Comp		69	69

ACCOUNT	DESCRIPTION	FUNDING SOURCE	AMOUNT REQUESTED	MANAGER PROPOSAL
A001-463-00-41010	FT Employee-Reg (Engel - 20%) - CD General		(6,797)	(6,797)
A001-463-00-41210	PERA		(376)	(376)
A001-463-00-41220	FICA		(520)	(520)
A001-463-00-41310	Health		(747)	(747)
A001-463-00-41330	Life		(14)	(14)
A001-463-00-41510	Workers Comp		(59)	(59)
A001-419-10-41010	FT Employee-Reg (Engel - 5%) - Planning		(1,699)	(1,699)
A001-419-10-41210	PERA		(94)	(94)
A001-419-10-41220	FICA		(130)	(130)
A001-419-10-41310	Health		(187)	(187)
A001-419-10-41330	Life		(4)	(4)
A001-419-10-41510	Workers Comp		(15)	(15)
A231-465-00-41010	FT Employee-Reg (Engel - 10%) - EDA		(3,399)	(3,399)
A231-465-00-41210	PERA		(188)	(188)
A231-465-00-41220	FICA		(260)	(260)
A231-465-00-41310	Health		(374)	(374)
A231-465-00-41330	Life		(7)	(7)
A231-465-00-41510	Workers Comp		(30)	(30)

CITY OF MOORHEAD 2004 - 2005 ADOPTED BUDGET COMPARISON COMMUNITY SERVICES DEPARTMENT

		2004	2005	INCREASE
Acct #		BUDGET	BUDGET	(DECREASE)
	Development Services Division:			
A100-415-50	Assessing	177,833	236,066	58,233
A100-419-10	Planning & Zoning	188,910	134,190	(54,720)
A100-463-00	Community Dev General	109,693	157,430	47,737
A100-424-00	Building Codes	339,168	379,730	40,562
A231 Fund	Economic Development	434,293	440,708	6,415
A239 Fund	Economic Development Authority	138,000	140,000	2,000
A612 Fund	Municipal Airport	139,160	120,730	(18,430)
A236 Fund	1995 Housing Program	22,350	-	(22,350)
A237 Fund	1996 Housing Program	24,620	-	(24,620)
A202 Fund	CDBG	525,000	524,236	(764)
A230 Fund	Mass Transit	1,365,733	1,292,636	(73,097)
		3,464,760	3,425,726	(39,034)
	Parks & Recreation Division:			
A225 Fund	Park Fund	844,612	1,023,535	178,923
A226 Fund	HHIC	288,300	310,175	21,875
A227 Fund	Comstock House	-	33,511	33,511
A613 Fund	Golf Courses-Pro Shops & Debt Srv	974,058	867,329	(106,729)
A614 Fund	Town & Country Operations	-	89,702	89,702
A615 Fund	Sports Center	873,496	485,566	(387,930)
		2,980,466	2,809,818	(170,648)
	Capital: *			
A415-451-00	CI - Park Recreation	25,500	13,500	(12,000)
A415-451-01	CI - HHIC		19,000	19,000
A415-490-00	CI - Mass Transit		12,400	12,400
A415-497-10	CI - Village Green Clubhouse	16,000	4,000	(12,000)
A415-497-20	CI - Meadows Clubhouse	15,000	10,000	(5,000)
A415-498-10	CI - Airport	-	8,700	8,700
A415-498-50	CI - Sports Center	40,000	_	(40,000)
		96,500	67,600	(28,900)
	Total Community Services Dept	\$ 6,541,726	\$ 6,303,144	\$ (238,582)

CITY OF MOORHEAD FINAL 2005 BUDGET COMMUNITY SERVICES DEPARTMENT

Account	Description	2004 BUDGET	2005 BUDGET	INCREASE (DECREASE)	% CHG
A100-415-50-34109	BROKERS FEES	-	800	800	-
	PORTABLE SIGN PERMITS	1,500	750	(750)	-50.0%
	ZONING/SUBDIVISION/ANNEXATION	3,500	3,500	-	-
A100-419-10-34104		800	750	(50)	-6.3%
	CONDITIONAL USE CHARGES	5,000	2,500	(2,500)	-50.0%
A100-424-00-32210	BUILDING PERMITS	198,000	227,700	29,700	15.0%
A100-424-00-32220	HEATING PERMITS	33,000	37,950	4,950	15.0%
A100-424-00-32230	PLUMBING PERMITS	42,000	48,300	6,300	15.0%
A100-424-00-34104	BLDG CODES PLAN REVIEW FEES	4,000	24,600	20,600	515.0%
A100-424-00-34204	BLDG CODES INSPECTION FEES	1,000	1,150	150	15.0%
A100-424-00-34206	S STATE SURCHARGE	35,000	40,250	5,250	15.0%
A100-463-00-33422	STATE-MN HOUSING FINANCE AGENC	-	4,000	4,000	-
A100-463-00-36222	CENTER AV SIGN LEASE PAYMENT	550	-	(550)	-100.0%
	GENERAL FUND REVENUES	324,350	392,250	67,900	20.9%
A100-415-50-41010	FULL-TIME EMPLOYEES-REGULAR	95,159	135,287	40,128	42.2%
A100-415-50-41020	FULL-TIME EMPLOYEES-OVERTIME	500	1,000	500	100.0%
A100-415-50-41040	TEMPORARY EMPLOYEES-REGULAR	33,530	23,920	(9,610)	-28.7%
A100-415-50-41210	PERA CONTRIBUTIONS	6,050	7,487	1,437	23.8%
A100-415-50-41220	FICA CONTRIBUTIONS	11,742	10,357	(1,385)	-11.8%
A100-415-50-41310	HEALTH INSURANCE	7,935	15,010	7,075	89.2%
A100-415-50-41330	LIFE INSURANCE	63	87	24	38.1%
A100-415-50-41510	WORKER'S COMPENSATION	1,232	1,131	(101)	-8.2%
A100-415-50-42020	DUPLICATING & COPYING	312	400	88	28.2%
A100-415 - 50-42080	OFFICE SUPPLIES	1,600	1,100	(500)	-31.3%
A100-415 - 50-42120	MOTOR FUELS	100	400	300	300.0%
A100-415-50-42170	CLOTHING	800	300	(500)	-62.5%
A100-415-50-42190	OPERATING SUPPLIES	1,500	2,700	1,200	80.0%
A100-415-50-43090	ELECTRONIC DATA PROCESSING	6,490	24,120	17,630	271.6%
A100-415-50-43210	TELEPHONE SERVICES	3,200	1,500	(1,700)	-53.1%
A100-415-50-43220	POSTAGE	-	1,000	1,000	-
A100-415-50-43540	PRINTING	-	1,000	1,000	-
A100-415-50-43610	GENERAL LIABILITY	1,430	930	(500)	-35.0%
A100-415-50-44040	MACH & EQUIP-REPAIR & MTCE	-	100	100	-
A100-415-50-44330	DUES AND SUBSCRIPTIONS	1,090	2,700	1,610	147.7%
A100-415-50-44370	TRAVEL, TRAINING, CONFERENCES	5,100	5,537	437	8.6%
	ASSESSING EXPENDITURES	177,833	236,066	58,233	32.7%
A100-419-10-41010	FULL-TIME EMPLOYEES-REGULAR	120,863	75,058	(45,805)	-37.9%
A100-419-10-41020	FULL-TIME EMPLOYEES-OVERTIME	700	700	-	-
A100-419-10-41210	PERA CONTRIBUTIONS	6,720	4,047	(2,673)	-39.8%
A100-419-10-41220	FICA CONTRIBUTIONS	9,296	5,598	(3,698)	-39.8%
A100-419-10-41310	HEALTH INSURANCE	10,491	7,604	(2,887)	-27.5%
A100-419-10-41330	LIFE INSURANCE	108	79	(29)	-26.9%
A100-419-10-41510	WORKER'S COMPENSATION	996	668	(328)	-32.9%

Account	Description	2004 BUDGET	2005 BUDGET	INCREASE (DECREASE)	% CHG
A100-419-10-420	20 DUPLICATING & COPYING	1,000	1,000	-	-
A100-419-10-420	30 OFFICE SUPPLIES	1,000	1,000	-	-
A100-419-10-421	70 CLOTHING	56	-	(56)	-100.0%
A100-419-10-421	00 OPERATING SUPPLIES	2,500	3,000	500	20.0%
	00 ELECTRONIC DATA PROCESSING	8,440	8,440	-	-
	00 PROFESSIONAL SERVICES	12,500	15,046	2,546	20.4%
	IO TELEPHONE SERVICES	1,000	980	(20)	-2.0%
A100-419-10-432		· -	750	750	
A100-419-10-435		6,900	5,000	(1,900)	-27.5%
	10 GENERAL LIABILITY	1,200	980	(220)	-18.3%
	30 DUES AND SUBSCRIPTIONS	1,050	1,050	-	•
	70 TRAVEL, TRAINING, CONFERENCES	4,090	3,190	(900)	-22 .0%
A100-410-10-440	PLANNING AND ZONING EXPENDITURES	188,910	134,190	(54,720)	-29.0%
A100-424-00-410	10 FULL-TIME EMPLOYEES-REGULAR	213,260	216,028	2,768	1.3%
	30 PART-TIME EMPLOYEES-REGULAR	10,795	10,400	(395)	-3.7%
	10 PERA CONTRIBUTIONS	11,791	11,943	152	1.3%
	20 FICA CONTRIBUTIONS	17,134	17,318	184	1.1%
		19,959	22,269	2,310	11.6%
	10 HEALTH INSURANCE	117	117	2,510	-
	30 LIFE INSURANCE	2,286	2,022	(264)	-11.5%
	10 WORKER'S COMPENSATION	900	930	30	3.3%
	30 OFFICE SUPPLIES			600	40.0%
	20 MOTOR FUELS	1,500	2,100	250	16.7%
	90 OPERATING SUPPLIES	1,500	1,750		
	90 ELECTRONIC DATA PROCESSING	10,000	37,926	27,926	279.3%
	10 TELEPHONE SERVICES	2,000	2,000	•	•
A100-424-00-432		650	650	-	-
A100-424-00-433		100	100	(00)	4.00/
	10 GENERAL LIABILITY	1,860	1,770	(90)	-4.8%
	30 AUTOMOBILE INSURANCE	650	770	120	18.5%
A100-424-00-440	40 MACH & EQUIP-REPAIR & MTCE	900	1,322	422	46.9%
A100-424-00-440	80 SURCHARGE	35,000	40,250	5,250	15.0%
A100-424-00-441	90 CITY EQUIPMENT RENTAL	3,440	4,600	1,160	33.7%
A100-424-00-443	30 DUES AND SUBSCRIPTIONS	450	465	15	3.3%
A100-424-00-443	70 TRAVEL, TRAINING, CONFERENCES	4,876	5,000	124	2.5%
	BUILDING CODES EXPENDITURES	339,168	379,730	40,562	12.0%
A100-463-00-410	10 FULL-TIME EMPLOYEES-REGULAR	58,218	97,374	39,156	67.3%
A100-463-00-410	20 FULL-TIME EMPLOYEES-OVERTIME	300	300	-	-
A100-463-00-412	10 PERA CONTRIBUTIONS	3,239	5,383	2,144	66.2%
A100-463-00-412	20 FICA CONTRIBUTIONS	4,473	7,448	2,975	66.5%
A100-463-00-413	10 HEALTH INSURANCE	5,076	11,060	5,984	117.9%
A100-463-00-413	30 LIFE INSURANCE	61	73	12	19.7%
A100-463-00-415	10 WORKER'S COMPENSATION	479	769	290	60.5%
A100-463-00-420	20 DUPLICATING & COPYING	1,000	1,000	-	-
A100-463-00-420	80 OFFICE SUPPLIES	2,000	1,053	(947)	-47.4%
A100-463-00-421	20 MOTOR FUELS	200	200	-	-
A100-463-00-421	90 OPERATING SUPPLIES	400	1,000	600	150.0%

Account	Description	2004 BUDGET	2005 BUDGET	INCREASE (DECREASE)	% CHG_
A100-463-00-42400	SMALL TOOLS & MINOR EQUIPMENT	137	-	(137)	-100.0%
A100-463-00-43090	ELECTRONIC DATA PROCESSING	12,080	12,080	-	-
A100-463-00-43100	PROFESSIONAL SERVICES	5,000	5,000	-	-
A100-463-00-43160	CONTRACTED PROGRAMS	500	600	100	20.0%
A100-463-00-43210	TELEPHONE SERVICES	2,800	2,800	-	-
A100-463-00-43220		800	800	-	-
A100-463-00-43344	AUTOMOBILE ALLOWANCE	3,600	3,600	-	-
A100-463-00-43540		500	200	(300)	-60.0%
	GENERAL LIABILITY	3,770	1,580	(2,190)	-58.1%
	AUTOMOBILE INSURANCE	210	200	(10)	-4.8%
	MACH & EQUIP-REPAIR & MTCE	100	110	10	10.0%
	DUES AND SUBSCRIPTIONS	300	300	-	
	TRAVEL, TRAINING, CONFERENCES	4,450	4,500	50	1.1%
A100-403-00-44370	COMMUNITY DEVELOPMENT EXPENDITURES	109,693	157,430	47.737	43.5%
A202-463-00-33130	・ ないないがらない。ないないとは発生がないできます。またからいではは200mではは発生は <u>過ぎませんが、これにおいました。</u> からの	351,000	339,000	(12,000)	-3.4%
	INTEREST EARNINGS	-	130	130	-
		3,266	2,000	(1,266)	-38.8%
A202-463-40-34204		•	•	, , ,	-37.5%
	RENTAL HOUSING REGIS FEES	16,000	10,000	(6,000)	
	SINGLE FAMILY LOAN REPAYMENT	75,000	100,000	25,000	33.3%
A2U2-463-4U-36286	MULTI FAMILY LOAN REPAYMENT	79,734	73,106	(6,628)	-8.3%
1000 100 10 11010	CDBG REVENUES	525,000	524,236	(764)	-0.1%
	FULL-TIME EMPLOYEES-REGULAR	78,367	71,294	(7,073)	-9.0%
	PERA CONTRIBUTIONS	4,333	3,942	(391)	-9.0%
A202-463-10-41220	FICA CONTRIBUTIONS	5,993	5,452	(541)	-9.0%
A202-463-10-41310	HEALTH INSURANCE	5,379	5,933	554	10.3%
A202-463-10-41330	LIFE INSURANCE	107	92	(15)	-14.0%
A202-463-10-41510	WORKER'S COMPENSATION	808	470	(338)	-41.8%
A202-463-10-42020	DUPLICATING & COPYING	500	-	(500)	-100.0%
A202-463-10-42080	OFFICE SUPPLIES	250	-	(250)	-100.0%
A202-463-10-42190	OPERATING SUPPLIES	500	-	(500)	-100.0%
A202-463-10-43090	ELECTRONIC DATA PROCESSING	2,030	2,030	-	-
A202-463-10-43100	PROFESSIONAL SERVICES	500	-	(500)	-100.0%
A202-463-10-43210	TELEPHONE SERVICES	1,000	-	(1,000)	-100.0%
A202-463-10-43220	POSTAGE	-	450	450	-
A202-463-10-43540	PRINTING	1,800	1,000	(800)	-44.4%
A202-463-10-44330	DUES AND SUBSCRIPTIONS	700	700	-	-
A202-463-10-44370	TRAVEL, TRAINING, CONFERENCES	3,000	2,200	(800)	-26.7%
A202-463-10-44390	MISCELLANEOUS	-	24,964	24,964	
ender some same ender som	PROGRAM ADMINISTRATION EXPENDITURES	105,267	118,527	13,260	12.6%
A202-463-15-41010	FULL-TIME EMPLOYEES-REGULAR	15,866	15,584	(282)	-1.8%
A202-463-15-41040	TEMPORARY EMPLOYEES-REGULAR	11,000	10,000	(1,000)	-9.1%
A202-463-15-41210	PERA CONTRIBUTIONS	877	862	(15)	-1.7%
A202-463-15-41220	FICA CONTRIBUTIONS	2,063	1,192	(871)	-42.2%
	HEALTH INSURANCE	1,129	1,232	103	9.1%
A202-463-15-41330		8	8	-	-
	WORKER'S COMPENSATION	286	79	(207)	-72.4%
				` '	

Account	Description	2004 BUDGET	2005 BUDGET	INCREASE (DECREASE)	% CHG
A202-463-15-4438	PROJECT COSTS	43,000	43,000	-	-
	PUBLIC SERVICES EXPENDITURES	74,229°	71,957	(2,272)	-3.1%
A202-463-40-4101	FULL-TIME EMPLOYEES-REGULAR	61,929	51,936	(9,993)	-16.1%
A202-463-40-4121	PERA CONTRIBUTIONS	2,590	2,872	282	10.9%
A202-463-40-4122	FICA CONTRIBUTIONS	3,583	3,972	389	10.9%
A202-463-40-4131	HEALTH INSURANCE	5,325	5,933	608	11.4%
A202-463-40-4133	LIFE INSURANCE	36	50	14	38.9%
A202-463-40-4151) WORKER'S COMPENSATION	304	359	55	18.1%
A202-463-40-4202	DUPLICATING & COPYING	250	50	(200)	-80.0%
A202-463-40-4208	O OFFICE SUPPLIES	50	50	-	-
A202-463-40-4219	OPERATING SUPPLIES	100	100	-	-
A202-463-40-4311	TITLE SEARCH	450	450	-	-
A202-463-40-4311	1 RECORDING FEES	200	200	-	-
	2 CREDIT VERIFICATIONS	180	180	-	-
A202-463-40-4311	3 LEAD INSPECTIONS	2,000	2,000	-	-
A202-463-40-4321) TELEPHONE SERVICES	100	_	(100)	-100.0%
A202-463-40-4322	POSTAGE	500	600	100	20.0%
	PROJECT COSTS	267,907	265,000	(2,907)	-1.1%
man and the state of the state	REHAB & OTHER EXPENDITURES	345,504	333,752	(11,752)	-3.4%
A225-451-00-3340	1 LOCAL GOVERNMENT AID	1,264,827	1,511,265	246,438	19.5%
A225-451-00-3343	\$ STATE - PERA AID	3,160	3,160	-	-
A225-451-00-3411	1 POP COMMISSION	100	100	-	-
A225-451-00-3621) INTEREST EARNINGS	23,000	20,000	(3,000)	-13.0%
A225-451-00-3622	1 RENTAL - MATSON FIELD	4,000	4,000	-	-
A225-451-00-3622	2 RENTAL - MOORVIEW SOCCER FIELD	15,000	10,000	(5,000)	-33.3%
A225-451-00-3622	RENTAL-GOOSEBERRY/WOODLAWN	6,100	6,100	-	-
A225-451-00-3622	FRENTAL - OTHER	100	100	-	-
A225-451-00-3626	ADVERTISING SALES	2,000	2,000	-	-
A225-451-00-3626	5 BEVERAGE CONTRACT	40,000	40,000	-	-
A225-451-24-3411	1 POP COMMISSION	650	650	-	-
A225-451-24-3472) SEASONS PASSES	5,400	5,400	-	-
A225-451-24-3472	1 DAILY ADMISSION	18,000	18,000	-	-
A225-451-24-3472	2 RED CROSS SWIMMING LESSONS	7,000	7,000	-	-
A225-451-24-3622	RENTAL - WADING POOLS	400	400	•	-
A225-451-27-3622	RENTAL-RRV SOFTBALL	15,000	11,000	(4,000)	-26.7%
A225-451-27-3622	1 RENTAL-FIELD USAGE(SOCCR/FOOTB	1,200	1,200	-	-
A225-451-27-3628	MOORHEAD BABE RUTH BASEBALL(IM	5,200	4,530	(670)	-12.9%
A225-451-50-3478	PROGRAM FEES	5,000	4,000	(1,000)	-20.0%
A225-451-53-3478	PROGRAM FEES	2,080	1,820	(260)	-12.5%
A225-451-54-3478	PROGRAM FEES	1,820	1,560	(260)	-14.3%
A225-451-55-3478	PROGRAM FEES	1,560	1,820	260	16.7%
A225-451-56-3478	PROGRAM FEES	1,820	1,560	(260)	-14.3%
A225-451-57-3478	PROGRAM FEES	700	-	(700)	-100.0%
A225-451-58-3478	SR CITIZEN ACTIVITY FEES	5,000	5,000	-	-
	PROGRAM FEES	10,500	10,500	-	-
	PROGRAM FEES	18,500	15,900	(2,600)	-14.1%

Account	Description	2004 BUDGET	2005 BUDGET	INCREASE (DECREASE)	% CHG
A225-451-61-34780	PROGRAM FEES	-	500	500	-
A225-451-62-34780	PROGRAM FEES	4,666	-	(4,666)	-100.0%
A225-451-66-34780	PROGRAM FEES	2,000	2,000	-	-
A225-451-67-34780	PROGRAM FEES	600	600	-	-
A225-451-68-34780	PROGRAM FEES	16,000	16,000	-	
A225-451-69-34780	PROGRAM FEES	6,000	5,000	(1,000)	-16.7%
A225-451-70-34780	PROGRAM FEES	1,875	1,250	(625)	-33.3%
A225-451-71-34780	PROGRAM FEES	5,250	9,300	4,050	77.1%
	REGISTRATION FEES	•	1,000	1,000	-
A225-451-72-36230	GRANTS AND AIDS	800	2,000	1,200	150.0%
	SPONSORS/BUSINESS ADS	1,200	5,500	4,300	358.3%
A225-451-73-34780		-	3,000	3,000	_
7.220 401 70 047.00	PARK REVENUES	1,496,508	1,733,215	236,707	15.8%
A225-451-00-41010	FULL-TIME EMPLOYEES-REGULAR	210,306	221,010	10,704	5.1%
	PART-TIME EMPLOYEES-REGULAR	3,000	3,090	90	3.0%
	TEMPORARY EMPLOYEES-REGULAR	7,000	7,210	210	3.0%
	PERA CONTRIBUTIONS	11,627	11,593	(34)	-0.3%
	FICA CONTRIBUTIONS	16,852	16,037	(815)	-4.8%
		15,825	17,271	1,446	9.1%
	HEALTH INSURANCE	210	210	-	3.170
A225-451-00-41330				(1 140)	-38.4%
	WORKER'S COMPENSATION	2,989 200	1,840 200	(1,149)	-30.4 /6
	DUPLICATING & COPYING			-	_
	OFFICE SUPPLIES	3,000	3,000	-	-
A225-451-00-42120		1,700	1,700	(2.000)	40.70/
	OPERATING SUPPLIES	6,571	3,371	(3,200)	-48.7%
	ELECTRONIC DATA PROCESSING	34,757	45,278	10,521	30.3%
	PROFESSIONAL SERVICES	2,500	1,500	(1,000)	-40.0%
A225-451-00-43210	TELEPHONE SERVICES	8,400	8,400	-	-
A225-451-00-43220	POSTAGE	5,500	5,500	-	-
A225-451-00-43430	ADVERTISING	2,000	3,000	1,000	50.0%
A225-451-00-43540	PRINTING	19,000	19,000	-	-
A225-451-00-43610	GENERAL LIABILITY	6,070	6,070	-	-
A225-451-00-43630	AUTOMOBILE INSURANCE	780	700	(80)	-10.3%
A225-451-00-43860	UTILITIES	48,000	55,000	7,000	14.6%
A225-451-00-44010	BUILDING-REPAIR & MAINTENANCE	400	400	-	-
A225-451-00-44040	MACH & EQUIP-REPAIR & MTCE	3,200	1,200	(2,000)	-62.5%
A225-451-00-44180	RENTALS	600	600	-	-
A225-451-00-44190	CITY EQUIPMENT RENTAL	4,028	4,700	672	16.7%
A225-451-00-44330	DUES AND SUBSCRIPTIONS	1,500	1,500	-	-
A225-451-00-44370	TRAVEL, TRAINING, CONFERENCES	6,420	4,420	(2,000)	- 31.2%
A225-451-00-44380	SALES TAX	1,900	1,900	-	-
A225-451-00-44385	CREDIT CARD SERVICE CHARGES	1,000	1,000	-	-
A225-451-00-47201	TRANSFER - SPORTS CENTER FUND	105,749	91,510	(14,239)	-13.5%
A225-451-00-47203	TRANSFER - GOLF COURSE	11,850	-	(11,850)	-100.0%
A225-451-00-47204	TRANSFER - HHIC	-	166,489	166,489	<u> </u>
THE SECOND PROPERTY.	RECREATION ADMINISTRATION EXPENDITURES	542,934	704,699	-161,765	29.8%

Account	Description	2004 BUDGET	2005 BUDGET	INCREASE (DECREASE)	% CHG
A225-451-24-410	40 TEMPORARY EMPLOYEES-REGULAR	52,500	74,500	22,000	41.9%
A225-451-24-412	20 FICA CONTRIBUTIONS	4,020	5,699	1,679	41.8%
A225-451-24-415	10 WORKER'S COMPENSATION	1,410	2,235	825	58.5%
A225-451-24-421	60 CHEMICALS & CHEMICAL PRODUCTS	28,000	28,000	-	-
A225-451-24-421	90 OPERATING SUPPLIES	5,200	5,200	-	-
A225-451-24-431	00 PROFESSIONAL SERVICES	500	500	-	-
A225-451-24-432	10 TELEPHONE SERVICES	400	400	-	
A225-451-24-435	40 PRINTING	200	200	-	-
A225-451-24-436	10 GENERAL LIABILITY	4,500	5,700	1,200	26.7%
A225-451-24-438	60 UTILITIES	22,000	22,000	-	-
A225-451-24-440	40 MACH & EQUIP-REPAIR & MTCE	1,500	1,500	-	_
A225-451-24-443	70 TRAVEL, TRAINING, CONFERENCES	-	500	500	_
A225-451-24-443	80 SALES TAX	1,000	1,000	_	-
	SWIMMING POOLS EXPENDITURES	121,230	147,434	26,204	21.6%
A225-451-50-410	40 TEMPORARY EMPLOYEES-REGULAR	45,895	25,895	(20,000)	-43.6%
A225-451-50-412	20 FICA CONTRIBUTIONS	3,505	1,981	(1,524)	-43.5%
A225-451-50-415	10 WORKER'S COMPENSATION	1,170	777	(393)	- 33.6%
A225-451-50-421	90 OPERATING SUPPLIES	4,000	5,000	1,000	25.0%
A225-451-50-424	00 SMALL TOOLS & MINOR EQUIPMENT	3,000	-	(3,000)	-100.0%
A225-451-50-441	80 RENTALS	1,000	1,000	-	-
Carl Agretanova (197	SPRING/SUMMER/FALL NRC PROGRAM EXPENDITURE	S 58,570	34,653	(23,917)	-40.8%
A225-451-51-410	40 TEMPORARY EMPLOYEES-REGULAR	21,180	21,500	320	1.5%
A225-451-51-412	20 FICA CONTRIBUTIONS	1,620	1,645	25	1.5%
A225-451-51-415	10 WORKER'S COMPENSATION	530	645	115	21.7%
	WARMINGHOUSES EXPENDITURES	23,330	23,790	460	2.0%
A225-451-53-410-	10 TEMPORARY EMPLOYEES-REGULAR	1,085	1,085	-	-
A225-451-53-412	20 FICA CONTRIBUTIONS	83	83	-	-
A225-451-53-415	10 WORKER'S COMPENSATION	30	30	-	-
A225-451-53-421	90 OPERATING SUPPLIES	563	612	49	8.7%
	SPRING CO-REC VOLLEYBALL ADULT EXPENDITURES	1,761	1,810	49	2.8%
A225-451-54-410	10 TEMPORARY EMPLOYEES-REGULAR	630	630	-	-
A225-451-54-412	20 FICA CONTRIBUTIONS	48	48	-	-
A225-451-54-415	10 WORKER'S COMPENSATION	20	20	-	-
A225-451-54-421	00 OPERATING SUPPLIES	563	602	39	6.9%
2 2 2 2 2 3 2 3 3 3 3 3 3 3 3 3 3 3 3 3	CO-ED VOLLEYBALL FALL & WINTER EXPENDITURES	1,261	1,300	39	3.1%
A225-451-55-410-	10 TEMPORARY EMPLOYEES-REGULAR	475	500	25	5.3%
A225-451-55-412	20 FICA CONTRIBUTIONS	36	38	2	5.6%
A225-451-55-415	10 WORKER'S COMPENSATION	10	15	5	50.0%
A225-451-55-421	00 OPERATING SUPPLIES	563	567	4	0.7%
	MENS VOLLEYBALL EXPENDITURES	1,084	1,120	36	3.3%
A225-451-56-410	10 TEMPORARY EMPLOYEES-REGULAR	630	630	-	-
A225-451-56-412	20 FICA CONTRIBUTIONS	48	48	-	-
A225-451-56-415	10 WORKER'S COMPENSATION	20	20	-	-
A225-451-56-421	00 OPERATING SUPPLIES	563	602	39	6.9%
er verleine ste seltin	WOMENS VOLLEYBALL EXPENDITURES	1,261	1,300	39	3.1%
A225-451-57-410	10 TEMPORARY EMPLOYEES-REGULAR	461	-	(461)	-100.0%

Account	Description	2004 BUDGET	2005 BUDGET	INCREASE (DECREASE)	% CHG
A225-451-57-412	20 FICA CONTRIBUTIONS	39	-	(39)	-100.0%
	90 OPERATING SUPPLIES	200	-	(200)	-100.0%
	MENS BASKETBALL LEAGUES EXPENDITURES	700	•	(700)	-100.0%
A225-451-58-420	80 OFFICE SUPPLIES	300	200	(100)	-33.3%
	90 OPERATING SUPPLIES	100	300	200	200.0%
	00 PROFESSIONAL SERVICES	2,300	2,150	(150)	-6.5%
A225-451-58-432	20 POSTAGE	700	800	100	14.3%
A225-451-58-435		1,600	1,700	100	6.3%
	SENIOR CITIZEN PROGRAMS EXPENDITURES	5,000	5,150	150	3.0%
A225-451-59-410	40 TEMPORARY EMPLOYEES-REGULAR	5,650	5,650	<u> </u>	- 1980 1980 1990
	20 FICA CONTRIBUTIONS	432	432	-	-
	10 WORKER'S COMPENSATION	140	140	-	-
	90 OPERATING SUPPLIES	2,500	3,500	1,000	40.0%
7220 101 00 12	YOUTH BASKETBALL EXPENDITURES	8,722	9,722	1,000	11.5%
A225-451-60-410	40 TEMPORARY EMPLOYEES-REGULAR	6,150	6,150	- Constitution of the second	• 12 de 8 s sesso de
	20 FICA CONTRIBUTIONS	471	471	-	-
	10 WORKER'S COMPENSATION	150	150		-
,,,,,,,,,,,,,,,,,,,,,,,,,,,,,,,,,,,,,,,	90 OPERATING SUPPLIES	4,500	6,200	1,700	37.8%
	00 PROFESSIONAL SERVICES	500	-	(500)	-100.0%
1.65 (3.54)	YOUTH BASEBALL / SOFTBALL EXPENDITURES	11,771	12,971	1,200	10.2%
A225-451-61-410	40 TEMPORARY EMPLOYEES-REGULAR	4,174	4,300	126	3.0%
	20 FICA CONTRIBUTIONS	326	329	3	0.9%
	10 WORKER'S COMPENSATION	80	129	49	61.3%
	00 PROFESSIONAL SERVICES	1,000	1,000	-	-
	INTEGRATED REC PROGRAMS EXPENDITURES	5,580	5,758	178	3.2%
A225-451-62-410	40 TEMPORARY EMPLOYEES-REGULAR	4,300	4,400	100	2.3%
A225-451-62-412	20 FICA CONTRIBUTIONS	360	366	6	1.7%
	10 WORKER'S COMPENSATION	110	132	22	20.0%
A225-451-62-421	90 OPERATING SUPPLIES	200	200	-	-
	TENNIS EXPENDITURES	4,970	5,098	128	2.6%
A225-451-63-410	40 TEMPORARY EMPLOYEES-REGULAR	300	300	en e	•
A225-451-63-412	20 FICA CONTRIBUTIONS	20	20	-	-
A225-451-63-421	90 OPERATING SUPPLIES	200	200	-	-
	RECREATION - OTHER EXPENDITURES	520	520		
A225-451-64-431	00 PROFESSIONAL SERVICES	5,000	5,000	-	-
0.000	SKATE PARK PARTNERSHIP EXPENDITURES	5,000	5,000	- 英語集集	
A225-451-65-431	00 PROFESSIONAL SERVICES	10,000	10,000	-	-
	GOOSEBERRY PARK PLAYERS EXPENDITURES	10,000	10,000		
A225-451-66-410	40 TEMPORARY EMPLOYEES-REGULAR	486	1,000	514	105.8%
A225-451-66-412	20 FICA CONTRIBUTIONS	37	80	43	116.2%
A225-451-66-415	10 WORKER'S COMPENSATION	10	30	20	200.0%
A225-451-66-421	90 OPERATING SUPPLIES	600	600	-	-
Les grandents	MINI BASKETBALL EXPENDITURES		1,710	19 Marine 19 577	50.9%
A225-451-67-410	40 TEMPORARY EMPLOYEES-REGULAR	1,680	1,680	A NAME OF PERSONS AND ADDRESS OF THE PERSONS	
A225-451-67-412	20 FICA CONTRIBUTIONS	129	129	-	•
	10 WORKER'S COMPENSATION	-	51	51	-

Account	Description	2004 BUDGET	2005 BUDGET	INCREASE (DECREASE)	% CHG
	OPEN GYMS - JR HIGH & ARMORY EXPENDITURES	1,809	1,860	51	2.8%
A225-451-68-43100	PROFESSIONAL SERVICES	11,200	11,200	-	-
	YOUTH BASKETBALL CAMP EXPENDITURES	11,200	11,200		
A225-451-69-43100	PROFESSIONAL SERVICES	4,200	3,500	(700)	- 16.7%
	YOUTH VOLLEYBALL CAMP EXPENDITURES	4,200	3,500	(700)	-16.7%
A225-451-70-41040	TEMPORARY EMPLOYEES-REGULAR	560	560	<u>-</u>	-
A225-451-70-41220	FICA CONTRIBUTIONS	43	43	-	•
A225-451-70-41510	WORKER'S COMPENSATION	10	10	-	-
A225-451-70-42190	OPERATING SUPPLIES	488	517	29	5.9%
	CO-REC HIGH SCHOOL VOLLEYBALL EXPENDITURES	1,101	1,130	29	2.6%
A225-451-71-43100	PROFESSIONAL SERVICES	3,675	6,510	2,835	77.1%
	TAE KWON DO EXPENDITURES	3,675	6,510	2,835	77.1%
A225-451-72-41040	TEMPORARY EMPLOYEES-REGULAR	•	2,000	2,000	-
A225-451-72-42190	OPERATING SUPPLIES	2,500	3,500	1,000	40.0%
A225-451-72-43100	PROFESSIONAL SERVICES	9,600	10,000	400	4.2%
A225-451-72-43220	POSTAGE	300	600	300	100.0%
A225-451-72-43430	ADVERTISING	3,900	6,000	2,100	53.8%
A225-451-72-43540	PRINTING	1,000	1,450	450	45.0%
A225-451-72-44180	RENTALS	500	750	250	50.0%
	FESTIVALS EXPENDITURES	17,800	24,300	6,500	.36.5%
A225-451-73-41040	TEMPORARY EMPLOYEES-REGULAR	-	1,000	1,000	-
A225-451-73-41220	FICA CONTRIBUTIONS	-	77	77	-
A225-451-73-41510	WORKER'S COMPENSATION	-	30	30	-
A225-451-73-42190	OPERATING SUPPLIES	-	1,893	1,893	
and the second s	YOUTH VOLLEYBALL EXPENDITURES	Talay is a second	3,000	3,000	The Same Same
A226-451-01-34111	POP COMMISSION	750	1,000	250	33.3%
A226-451-01-36210	INTEREST EARNINGS	3,070	500	(2,570)	-83.7%
A226-451-01-36220	CLAY COUNTY LEASE	42,910	50,410	7,500	17.5%
A226-451-01-36221	CHAMBER OF COMM - LEASE	37,776	37,776	-	-
A226-451-01-36270	SNACK BAR SALES	13,000	1,000	(12,000)	-92.3%
A226-451-01-39201	TRANSFER FROM GENERAL FUND	137,794	166,489	28,695	20.8%
A226-451-02-36220	ROOM RENTALS	42,000	42,000	-	-
A226-451-02-36270	LIQUOR SALES	11,000	11,000	-	_
1.10 (2.10)	HERITAGE HJEMKOMST CENTER REVENUES	288,300	310,175	21,875	7.6%
A226-451-01-41010	FULL-TIME EMPLOYEES-REGULAR	75,720	75,229	(491)	-0.6%
A226-451-01-41020	FULL-TIME EMPLOYEES-OVERTIME	2,500	2,000	(500)	-20.0%
A226-451-01-41040	TEMPORARY EMPLOYEES-REGULAR	16,000	16,500	500	3.1%
A226-451-01-41210	PERA CONTRIBUTIONS	4,185	4,160	(25)	-0.6%
A226-451-01-41220	FICA CONTRIBUTIONS	7,010	5,753	(1,257)	-17.9%
A226-451-01-41310	HEALTH INSURANCE	7,695	8,397	702	9.1%
A226-451-01-41330	LIFE INSURANCE	66	66	-	-
A226-451-01-41510	WORKER'S COMPENSATION	1,019	1,583	564	55.3%
A226-451-01-42080	OFFICE SUPPLIES	400	400	-	-
A226-451-01-42120	MOTOR FUELS	75	75	ī	-
A226-451-01-42190	OPERATING SUPPLIES	12,300	12,300	•	-
A226-451-01-42194	SNACK BAR SUPPLIES	545	100	(445)	-81.7%

Account	Description	2004 BUDGET	2005 BUDGET	INCREASE (DECREASE)	% CHG
A226-451-01-42600	RETAIL MERCHANDISE-SNACK BAR	7,700	600	(7,100)	-92.2%
A226-451-01-43076	PAYMENTS TO COUNTY TREASURER	280	280	-	-
A226-451-01-43090	ELECTRONIC DATA PROCESSING	8,010	8,010	-	-
A226-451-01-43100	PROFESSIONAL SERVICES	1,000	1,000	-	-
A226-451-01-43210	TELEPHONE SERVICES	2,400	2,400	-	-
A226-451-01-43220	POSTAGE	50	50	-	•
A226-451-01-43430	ADVERTISING	1,000	1,000	-	-
A226-451-01-43610	GENERAL LIABILITY	6,450	5,840	(610)	-9.5%
A226-451-01-43860	UTILITIES	80,000	83,000	3,000	3.8%
A226-451-01-44010	BUILDING-REPAIR & MAINTENANCE	35,000	35,000	-	-
A226-451-01-44030	IMPROVEMENTS OTHER THAN BLDGS	4,200	4,200	-	-
A226-451-01-44040	MACH & EQUIP-REPAIR & MTCE	1,000	5,000	4,000	400.0%
	CITY EQUIPMENT RENTAL	290	300	10	3.4%
,	CITY RADIO SYSTEM RENTAL	130	130	-	-
	TRAVEL, TRAINING, CONFERENCES	600	600	_	_
A226-451-01-44380		650	65	(585)	-90.0%
	LONG TERM OBLIGATION-ENERGY LO	1,125	1,026	(99)	-8.8%
A226-451-01-49999		1,120	20,000	20,000	0.070
A220-431-01-49999	HJEMKOMST CENTER EXPENDITURES	277,400	295,064	17,664	6.4%
A226-451-02-42020	DUPLICATING & COPYING	300	300	- -	
	OPERATING SUPPLIES	3,000	3,000	_	-
	LIQUOR SUPPLIES	4,500	4,500	_	_
	PROFESSIONAL SERVICES	3,000	3,000	_	_
A226-451-02-43100		100	100	_	_
	GENERAL LIABILITY	-	3,221	3,221	_
		_	990	990	_
A226-451-02-44380		10,900	15,111	4,211	38.6%
	ROOM RENTALS EXPENDITURES MN HISTORICAL SOCIETY	-	17,344	17,344	- 50.076
		-	1,000	1,000	_
	DAILY ADMISSION	-	500	500	
A227-451-00-34791		-			-
A227-451-00-36230	CLEMENDTSON FAMILY		14,667	14,667	<u>-</u> 348866663888
A007 454 00 44040	COMSTOCK HOUSE REVENUES		33,511	33,511	
	TEMPORARY EMPLOYEES-REGULAR	-	6,000	6,000	-
	FICA CONTRIBUTIONS	-	459	459	-
	OPERATING SUPPLIES	-	3,000	3,000	-
	PROFESSIONAL SERVICES	-	13,477	13,477	-
A227-451-00-43210	TELEPHONE SERVICES	-	450	450	-
A227-451-00-43430		-	1,000	1,000	-
A227-451-00-43860	UTILITIES	-	7,225	7,225	-
A227-451-00-44010	BUILDING-REPAIR & MAINTENANCE	-	1,000	1,000	-
A227-451-00-44030	IMPROVEMENTS OTHER THAN BLDGS	-	500	500	-
A227-451-00-44040	MACH & EQUIP-REPAIR & MTCE	-	250	250	-
A227-451-00-44390	MISCELLANEOUS	T. C. CONSTRUCTION AND TO THE	150	150	Electric College and College a
	COMSTOCK HOUSE EXPENDITURES		33,511	33,511	
A230-490-00-33160	FEDERAL FTA GRANT	223,927	229,190	5,263	2.4%
A230-490-00-33401	LOCAL GOVERNMENT AID	35,281	43,614	8,333	23.6%

Account	Description	2004 BUDGET	2005 BUDGET	INCREASE (DECREASE)	% CHG
A230-490-00-33422	STATE M.T. GRANT	728,676	744,153	15,477	2.1%
A230-490-00-34914	ADVERTISING	12,600	15,200	2,600	20.6%
A230-490-00-36210	INTEREST EARNINGS	8,000	-	(8,000)	-100.0%
A230-490-00-36291	SALE OF EQUIPMENT	_	6,000	6,000	-
A230-490-00-36301	MISCELLANEOUS	1,400	1,400	-	-
A230-490-30-34910	BUS FARES	15,200	19,100	3,900	25.7%
A230-490-40-34910	BUS FARES	145,900	130,200	(15,700)	-10.8%
A230-490-40-34917	CONCORDIA-PARATRANSIT-SER.REIM	9,608	10,615	1,007	10.5%
A230-490-40-34918	MSUM - PARATRANSIT-SER.REIM	9,608	10,615	1,007	10.5%
A230-490-50-33160	FED. FTA GRANT-CAPITAL OUTLAY	6,720	49,600	42,880	638.1%
A230-490-50-39203	TRANSFER - CAPITAL IMPROVEMENT	160,200	12,400	(147,800)	-92.3%
A230-490-60-33160	FEDERAL FTA GRANT	8,613	8,549	(64)	-0.7%
A230-490-65-33422	STATE M.T. GRANT-PLANNING	-	12,000	12,000	-
	MASS TRANSIT REVENUES	1,365,733	1,292,636	(73,097)	-5.4%
A230-490-30-41010	FULL-TIME EMPLOYEES-REGULAR	11,270	9,710	(1,560)	-13.8%
A230-490-30-41210	PERA CONTRIBUTIONS	623	537	(86)	-13.8%
A230-490-30-41220	FICA CONTRIBUTIONS	861	742	(119)	- 13.8%
A230-490-30-41310	HEALTH INSURANCE	928	891	(37)	-4.0%
A230-490-30-41330	LIFE INSURANCE	12	11	(1)	-8.3%
A230-490-30-41510	WORKER'S COMPENSATION	49	50	1	2.0%
A230-490-30-42020	DUPLICATING & COPYING	125	60	(65)	-52.0%
A230-490-30-42080	OFFICE SUPPLIES	150	150	-	-
A230-490-30-43090	ELECTRONIC DATA PROCESSING	-	185	185	-
A230-490-30-43210	TELEPHONE SERVICES	50	50	-	-
A230-490-30-43220	POSTAGE	200	50	(150)	-75.0%
A230-490-30-43540	PRINTING	25	25	-	-
A230-490-30-44330	DUES AND SUBSCRIPTIONS	90	90	-	-
A230-490-30-44370	TRAVEL, TRAINING, CONFERENCES	120	180	60	50.0%
	DIAL-A-RIDE ADMINISTRATION EXPENDITURES	14,503	12,731	(1,772)	-12.2%
A230-490-35-42190	OPERATING SUPPLIES	500	-	(500)	-100.0%
A230-490-35-43430	MARKETING	300	300	-	-
A230-490-35-43610	GENERAL LIABILITY	600	220	(380)	-63.3%
A230-490-35-43630	AUTOMOBILE INSURANCE	2,000	2,000	-	-
A230-490-35-44385	DAILY SERVICE CONTRACT	125,000	131,500	6,500	5.2%
A230-490-35-44390	TRANSIT TERMINAL FACILITY	7,545	7,165	(380)	-5.0%
	DIAL-A-RIDE OPERATIONS EXPENDITURES	135,945	141,185	5,240	3.9%
A230-490-40-41010	FULL-TIME EMPLOYEES-REGULAR	65,304	72,419	7,115	10.9%
A230-490-40-41210	PERA CONTRIBUTIONS	3,611	4,009	398	11.0%
A230-490-40-41220	FICA CONTRIBUTIONS	4,993	5,546	553	11.1%
A230-490-40-41310	HEALTH INSURANCE	5,138	6,634	1,496	29.1%
A230-490-40 - 41330	LIFE INSURANCE	70	88	18	25.7%
A230-490-40-41510	WORKER'S COMPENSATION	309	416	107	34.6%
A230-490-40-42020	DUPLICATING & COPYING	600	600	-	-
A230-490-40-42080	OFFICE SUPPLIES	700	700	-	-
A230-490-40-43090	ELECTRONIC DATA PROCESSING	1,540	1,540	-	-
A230-490-40-43210	TELEPHONE SERVICES	300	375	75	25.0%

Account	Description	2004 BUDGET	2005 BUDGET	INCREASE (DECREASE)	% CHG
A230-490-40-43220	POSTAGE	1,100	2,500	1,400	127.3%
A230-490-40-43345	MILEAGE	-	50	50	-
A230-490-40-43540	PRINTING	100	200	100	100.0%
A230-490-40-44330	DUES AND SUBSCRIPTIONS	560	610	50	8.9%
A230-490-40-44370	TRAVEL, TRAINING, CONFERENCES	1,000	1,420	420	42.0%
A230-490-40-44385	BANK DEPOSIT SECURITY	675	800	125	18.5%
	FIXED ROUTE ADMINISTRATION EXPENDITURES	86,000	97,907	11,907	13.8%
A230-490-45-42120	MOTOR FUELS	67,100	82,000	14,900	22.2%
A230-490-45-42170	UNIFORMS	2,100	2,400	300	14.3%
A230-490-45-42190	OPERATING SUPPLIES	2,800	2,500	(300)	-10.7%
A230-490-45-42285	BUS REPAIR PARTS	110,000	84,550	(25,450)	-23.1%
A230-490-45-42400	SMALL TOOLS & MINOR EQUIPMENT	1,500	500	(1,000)	-66.7%
A230-490-45-43100	PROFESSIONAL SERVICES	780	780		-
A230-490-45-43430		12,000	12,000	-	_
	GENERAL LIABILITY	5,500	3,280	(2,220)	-40.4%
	AUTOMOBILE INSURANCE	69.500	69,500	-	-
A230-490-45-43860		400	400	-	-
	STRUCTURES - REPAIR & MTCE	7,700	8,800	1,100	14.3%
	IMPROVEMENTS OTHER THAN BLDGS	1,500	1,500	-	-
	MACH & EQUIP-REPAIR & MTCE	3,000	3,000	_	_
A230-490-45-44041		-	4,450	4,450	_
A230-490-45-44110		3,600	-	(3,600)	-100.0%
	TRAVEL, TRAINING, CONFERENCES	-	300	300	-
A230-490-45-44380		350	200	(150)	-42.9%
	DAILY SERVICE CONTRACT	613,219	633,975	20,756	3.4%
	TRANSIT TERMINAL FACILITY	45,270	42,990	(2,280)	-5.0%
	MACHINERY AND EQUIPMENT	3,600		(3,600)	-100.0%
A230-490-43-43400	FIXED ROUTE OPERATIONS EXPENDITURES	949,919	953,125	3,206	0.3%
A230-400-50-45400	MACHINERY AND EQUIPMENT	8,400	-	(8,400)	-100.0%
A230-490-50-45406		-	62,000	62,000	-
A230-490-50-49999		160,200	-	(160,200)	-100.0%
A230-490-50-49999	CAPITAL OUTLAY EXPENDITURES		62,000	(106,600)	-63.2%
A220 400 60 44040	FULL-TIME EMPLOYEES-REGULAR	8,896	8,738	(158)	-1.8%
		492	483	(9)	-1.8%
	PERA CONTRIBUTIONS				-1.8%
	FICA CONTRIBUTIONS	681	669	(12)	14.2%
	HEALTH INSURANCE	648	740	92	14.270
A230-490-60-41330		11	11	-	49.40/
A230-490-60-41510	WORKER'S COMPENSATION	38	45	7	18.4%
A000 400 05 44040	SECTION 5307 PLANNING EXPENDITURES	10,766	10,686	3 003	-0.7%
	FULL-TIME EMPLOYEES-REGULAR	-	3,993	3,993	-
	PERA CONTRIBUTIONS	-	221	221	-
	FICA CONTRIBUTIONS	-	306	306	-
	HEALTH INSURANCE	-	439	439	-
A230-490-65-41330		-	8	8	-
A230-490-65-41510	WORKER'S COMPENSATION	-	35	35	-
A230-490-65-43430	MARKETING	-	10,000	10,000	-

SECTION 5303 PLANNING EXPENDITURES 15,002 15,002 A231-465-00-33401 LOCAL GOVERNMENT AID 168,303 175,218 6,915 A231-465-00-33404 STATE - PERA AID 740 740 - A231-465-00-36210 INTEREST EARNINGS 20,000 12,000 (8,000) A231-465-00-36221 LAND LEASE PAYMENT 55,250 62,750 7,500 A231-465-00-39202 TRANSFER-ELECTRIC 50,000 50,000 - A231-465-00-39203 TFR FROM CI-INDUSTR PK LAND 140,000 140,000 - ECONOMIC DEVELOPMENT REVENUES 434,293 440,708 6,415 A231-465-00-41010 FULL-TIME EMPLOYEES-REGULAR 134,885 130,400 (4,485) A231-465-00-41020 FULL-TIME EMPLOYEES-OVERTIME 500 600 100 A231-465-00-41210 PERA CONTRIBUTIONS 7,487 7,303 (184) A231-465-00-41220 FICA CONTRIBUTIONS 10,355 10,102 (253) A231-465-00-41310 HEALTH INSURANCE 10,191 11,230 1,039 A231-465-00-41310 WORKER'S COMPENSATION 1,329 1,141 (188)	4.1% -40.0% 13.6% - 1:5% -3.3% 20.0% -2.5% -2.4%
A231-465-00-33404 STATE - PERA AID 740 740 - A231-465-00-36210 INTEREST EARNINGS 20,000 12,000 (8,000) A231-465-00-36221 LAND LEASE PAYMENT 55,250 62,750 7,500 A231-465-00-39202 TRANSFER-ELECTRIC 50,000 50,000 - A231-465-00-39203 TFR FROM CI-INDUSTR PK LAND 140,000 140,000 - ECONOMIC DEVELOPMENT REVENUES 434,293 440,708 6,415 A231-465-00-41010 FULL-TIME EMPLOYEES-REGULAR 134,885 130,400 (4,485) A231-465-00-41020 FULL-TIME EMPLOYEES-OVERTIME 500 600 100 A231-465-00-41220 FICA CONTRIBUTIONS 7,487 7,303 (184) A231-465-00-41220 FICA CONTRIBUTIONS 10,355 10,102 (253) A231-465-00-41310 HEALTH INSURANCE 10,191 11,230 1,039 A231-465-00-41330 LIFE INSURANCE 159 152 (7) A231-465-00-41510 WORKER'S COMPENSATION 1,329 1,141 (188)	-40.0% 13.6% - - 1.5% -3.3% 20.0% -2.5% -2.4%
A231-465-00-36210 INTEREST EARNINGS 20,000 12,000 (8,000) A231-465-00-36221 LAND LEASE PAYMENT 55,250 62,750 7,500 A231-465-00-39202 TRANSFER-ELECTRIC 50,000 50,000 - A231-465-00-39203 TFR FROM CI-INDUSTR PK LAND 140,000 140,000 - ECONOMIC DEVELOPMENT REVENUES 434,293 440,708 6,415 A231-465-00-41010 FULL-TIME EMPLOYEES-REGULAR 134,885 130,400 (4,485) A231-465-00-41020 FULL-TIME EMPLOYEES-OVERTIME 500 600 100 A231-465-00-41210 PERA CONTRIBUTIONS 7,487 7,303 (184) A231-465-00-41220 FICA CONTRIBUTIONS 10,355 10,102 (253) A231-465-00-41310 HEALTH INSURANCE 10,191 11,230 1,039 A231-465-00-41330 LIFE INSURANCE 159 152 (7) A231-465-00-41510 WORKER'S COMPENSATION 1,329 1,141 (188)	13.6% - - - 1.5% -3.3% 20.0% -2.5% -2.4%
A231-465-00-36221 LAND LEASE PAYMENT 55,250 62,750 7,500 A231-465-00-39202 TRANSFER-ELECTRIC 50,000 50,000 - A231-465-00-39203 TFR FROM CI-INDUSTR PK LAND 140,000 140,000 - ECONOMIC DEVELOPMENT REVENUES 434,293 440,708 6,415 A231-465-00-41010 FULL-TIME EMPLOYEES-REGULAR 134,885 130,400 (4,485) A231-465-00-41020 FULL-TIME EMPLOYEES-OVERTIME 500 600 100 A231-465-00-41210 PERA CONTRIBUTIONS 7,487 7,303 (184) A231-465-00-41220 FICA CONTRIBUTIONS 10,355 10,102 (253) A231-465-00-41310 HEALTH INSURANCE 10,191 11,230 1,039 A231-465-00-41510 WORKER'S COMPENSATION 1,329 1,141 (188)	13.6% - - - 1.5% -3.3% 20.0% -2.5% -2.4%
A231-465-00-39202 TRANSFER-ELECTRIC 50,000 50,000 - A231-465-00-39203 TFR FROM CI-INDUSTR PK LAND 140,000 140,000 - ECONOMIC DEVELOPMENT REVENUES 434,293 440,708 6,415 A231-465-00-41010 FULL-TIME EMPLOYEES-REGULAR 134,885 130,400 (4,485) A231-465-00-41020 FULL-TIME EMPLOYEES-OVERTIME 500 600 100 A231-465-00-41210 PERA CONTRIBUTIONS 7,487 7,303 (184) A231-465-00-41220 FICA CONTRIBUTIONS 10,355 10,102 (253) A231-465-00-41310 HEALTH INSURANCE 10,191 11,230 1,039 A231-465-00-41330 LIFE INSURANCE 159 152 (7) A231-465-00-41510 WORKER'S COMPENSATION 1,329 1,141 (188)	- - -3.3% -3.3% 20.0% -2.5% -2.4%
A231-465-00-39203 TFR FROM CI-INDUSTR PK LAND 140,000 140,000 - ECONOMIC DEVELOPMENT REVENUES 434,293 440,708 6,415 A231-465-00-41010 FULL-TIME EMPLOYEES-REGULAR 134,885 130,400 (4,485) A231-465-00-41020 FULL-TIME EMPLOYEES-OVERTIME 500 600 100 A231-465-00-41210 PERA CONTRIBUTIONS 7,487 7,303 (184) A231-465-00-41220 FICA CONTRIBUTIONS 10,355 10,102 (253) A231-465-00-41310 HEALTH INSURANCE 10,191 11,230 1,039 A231-465-00-41330 LIFE INSURANCE 159 152 (7) A231-465-00-41510 WORKER'S COMPENSATION 1,329 1,141 (188)	-3.3% 20.0% -2.5% -2.4%
ECONOMIC DEVELOPMENT REVENUES 434,293 440,708 6,415 A231-465-00-41010 FULL-TIME EMPLOYEES-REGULAR 134,885 130,400 (4,485) A231-465-00-41020 FULL-TIME EMPLOYEES-OVERTIME 500 600 100 A231-465-00-41210 PERA CONTRIBUTIONS 7,487 7,303 (184) A231-465-00-41220 FICA CONTRIBUTIONS 10,355 10,102 (253) A231-465-00-41310 HEALTH INSURANCE 10,191 11,230 1,039 A231-465-00-41330 LIFE INSURANCE 159 152 (7) A231-465-00-41510 WORKER'S COMPENSATION 1,329 1,141 (188)	-3.3% 20.0% -2.5% -2.4%
A231-465-00-41010 FULL-TIME EMPLOYEES-REGULAR 134,885 130,400 (4,485) A231-465-00-41020 FULL-TIME EMPLOYEES-OVERTIME 500 600 100 A231-465-00-41210 PERA CONTRIBUTIONS 7,487 7,303 (184) A231-465-00-41220 FICA CONTRIBUTIONS 10,355 10,102 (253) A231-465-00-41310 HEALTH INSURANCE 10,191 11,230 1,039 A231-465-00-41330 LIFE INSURANCE 159 152 (7) A231-465-00-41510 WORKER'S COMPENSATION 1,329 1,141 (188)	-3.3% 20.0% -2.5% -2.4%
A231-465-00-41020 FULL-TIME EMPLOYEES-OVERTIME 500 600 100 A231-465-00-41210 PERA CONTRIBUTIONS 7,487 7,303 (184) A231-465-00-41220 FICA CONTRIBUTIONS 10,355 10,102 (253) A231-465-00-41310 HEALTH INSURANCE 10,191 11,230 1,039 A231-465-00-41330 LIFE INSURANCE 159 152 (7) A231-465-00-41510 WORKER'S COMPENSATION 1,329 1,141 (188)	20.0% -2.5% -2.4%
A231-465-00-41210 PERA CONTRIBUTIONS 7,487 7,303 (184) A231-465-00-41220 FICA CONTRIBUTIONS 10,355 10,102 (253) A231-465-00-41310 HEALTH INSURANCE 10,191 11,230 1,039 A231-465-00-41330 LIFE INSURANCE 159 152 (7) A231-465-00-41510 WORKER'S COMPENSATION 1,329 1,141 (188)	-2.5% -2.4%
A231-465-00-41220 FICA CONTRIBUTIONS 10,355 10,102 (253) A231-465-00-41310 HEALTH INSURANCE 10,191 11,230 1,039 A231-465-00-41330 LIFE INSURANCE 159 152 (7) A231-465-00-41510 WORKER'S COMPENSATION 1,329 1,141 (188)	-2.4%
A231-465-00-41310 HEALTH INSURANCE 10,191 11,230 1,039 A231-465-00-41330 LIFE INSURANCE 159 152 (7) A231-465-00-41510 WORKER'S COMPENSATION 1,329 1,141 (188)	
A231-465-00-41330 LIFE INSURANCE 159 152 (7) A231-465-00-41510 WORKER'S COMPENSATION 1,329 1,141 (188)	10.20/
A231-465-00-41510 WORKER'S COMPENSATION 1,329 1,141 (188)	10.2%
	-4.4%
	-14.1%
A231-465-00-42020 DUPLICATING & COPYING 1,600 1,600 -	-
A231-465-00-42080 OFFICE SUPPLIES 900 900 -	-
A231-465-00-42190 OPERATING SUPPLIES 1,815 2,500 685	37.7%
A231-465-00-43076 PAYMENTS TO COUNTY TREASURER 12,000 3,000 (9,000)	- 75.0%
A231-465-00-43090 ELECTRONIC DATA PROCESSING 5,520 5,520 -	-
A231-465-00-43100 PROFESSIONAL SERVICES 10,050 11,500 1,450	14.4%
A231-465-00-43210 TELEPHONE SERVICES 2,297 2,000 (297)	-12.9%
A231-465-00-43220 POSTAGE - 1,000 1,000	-
A231-465-00-43345 MILEAGE 200 200 -	-
A231-465-00-43420 MARKETING 30,300 36,170 5,870	19.4%
A231-465-00-43540 PRINTING 3,000 -	-
A231-465-00-43610 GENERAL LIABILITY 2,040 1,920 (120)	-5.9%
A231-465-00-43860 UTILITIES 500 -	-
A231-465-00-44180 RENTALS - 120 120	_
A231-465-00-44330 DUES AND SUBSCRIPTIONS 1,915 2,700 785	41.0%
A231-465-00-44370 TRAVEL, TRAINING, CONFERENCES 2,000 4,400 2,400	120.0%
A231-465-00-49999 TO RESERVES 195,250 202,750 7,500	3.8%
ECONOMIC DEVELOPMENT EXPENDITURES 434,293 440,708 6,415	1.5%
A236-465-00-31010 AD VALOREM TAXES 22,350 - (22,350)	-100.0%
1995 3-2-1 HOUSING PROGRAM FUND REVENUES 22,350 - (22,350)	-100.0%
A236-465-00-49999 TO RESERVES 22,350 - (22,350)	-100.0%
1995 3-2-1 HOUSING PROGRAM EXPENDITURES 22,350 - (22,350)	-100.0%
A237-465-00-31010 AD VALOREM TAXES 24,620 - (24,620)	-100.0%
1996 3-2-1 HOUSING PROGRAM FUND REVENUES 24,620 - (24,620)	-100.0%
A237-465-00-49999 TO RESERVES 24,620 - (24,620)	-100.0%
1996 3-2-1 HOUSING PROGRAM EXPENDITURES 24,620 - (24,620)	-100.0%
A239-465-00-31010 AD VALOREM TAXES 138,000 140,000 2,000	1.4%
E.D.A.TAX LEVY REVENUES 138,000 140,000 2,000	1.4%
A239-465-00-43420 MARKETING 26,360 31,000 4,640	17.6%
A239-465-00-45100 LAND 111,640 109,000 (2,640)	-2.4%
E D A TAX LEVY EXPENDITURES 138,000 140,000 2,000	CANADA S & GLOS STORY

Account	Description	2004 BUDGET	2005 BUDGET	INCREASE (DECREASE)	% CHG
A415-451-00-421	90 OPERATING SUPPLIES	-	1,500	1,500	-
A415-451-00-424	00 SMALL TOOLS & MINOR EQUIPMENT	-	5,000	5,000	-
A415-451-00-440	10 BUILDING-REPAIR & MAINTENANCE	10,500	-	(10,500)	-100.0%
A415-451-00-440	30 IMPROVEMENTS OTHER THAN BLDGS	-	2,000	2,000	-
A415-451-00-453	00 IMPROVEMENTS OTHER THAN BLDGS	7,000	5,000	(2,000)	-28.6%
A415-451-00-454	00 MACHINERY & EQUIPMENT	8,000		(8,000)	-100.0%
Tark .	CI - PARK RECREATION EXPENDITURES	25,500	13,500	(12,000)	-47.1%
A415-451-01-421	90 OPERATING SUPPLIES	•	4,000	4,000	-
A415-451-01-424	00 SMALL TOOLS & MINOR EQUIPMENT	-	10,000	10,000	-
A415-451-01-440	10 BUILDING-REPAIR & MAINTENANCE	-	5,000	5,000	-
100 (30)	CI - PARK RECREATION EXPENDITURES	or or as Links or	19,000	19,000	
A415-490-00-454	00 MACHINERY & EQUIPMENT	The second secon	12,400	12,400	-
	CI - COMMUNITY DEVELOPMENT EXPENDITURES		12,400	12,400	
A415-497-10-424	00 SMALL TOOLS & MINOR EQUIPMENT	-	4,000	4,000	-
A415-497-10-453	00 IMPROVEMENTS OTHER THAN BLDGS	8,000	-	(8,000)	-100.0%
A415-497-10-454	00 MACHINERY & EQUIPMENT	8,000	-	(8,000)	-100.0%
	CI - VILLAGE GREEN CLUBHOUSE EXPENDITURES	16,000	4,000	(12,000)	-75.0%
A415-497-20-421	90 OPERATING SUPPLIES	-	4,000	4,000	_
A415-497-20-424	00 SMALL TOOLS & MINOR EQUIPMENT	2,000	6,000	4,000	200.0%
A415-497-20-452	10 BUILDING - REHABILITATION	5,000	-	(5,000)	-100.0%
A415-497-20-453	00 IMPROVEMENTS OTHER THAN BLDGS	8,000	-	(8,000)	-100.0%
	CI - MEADOWS CLUBHOUSE EXPENDITURES	15,000 -	10,000	(5,000)	-33.3%
A415-498-10-440	10 BUILDING-REPAIR & MAINTENANCE	-	8,700	8,700	-
	CI - MUNICIPAL AIRPORT EXPENDITURES		8,700	8,700	
A415-498-50-424	00 SMALL TOOLS & MINOR EQUIPMENT	5,000	-	(5,000)	-100.0%
A415-498-50-452	10 BUILDING - REHABILITATION	27,000	-	(27,000)	-100.0%
A415-498-50-454	00 MACHINERY & EQUIPMENT	8,000	-	(8,000)	-100.0%
	CI - SPORTS CENTER EXPENDITURES	40,000		(40,000)	-100.0%
A612-498-10-334	22 STATE AID	25,000	25,000	-	-
A612-498-10-334	23 STATE - LIGHTING	25,200	-	(25,200)	-100.0%
A612-498-10-362	20 HANGAR RENTAL	36,480	38,880	2,400	6.6%
A612-498-10-362	21 LAND LEASE	4,550	-	(4,550)	-100.0%
A612-498-10-362	23 STORAGE UNIT RENTAL FEES	2,280	2,500	220	9.6%
A612-498-10-380	20 FUEL SALES	12,000	5,000	(7,000)	-58.3%
A612-498-10-392	01 TRANSFER - GENERAL	33,650	49,350	15,700	46.7%
general programmer in the second seco	MUNICIPAL AIRPORT REVENUES	139,160	120,730	(18,430)	-13.2%
A612-498-10-421	20 MOTOR FUELS	1,000	1,000	-	-
A612-498-10-421	90 OPERATING SUPPLIES	500	500	-	-
A612-498-10-431	00 PROFESSIONAL SERVICES	40,000	46,500	6,500	16.3%
A612-498-10-431	01 TEE HANGAR LOAN PAYMENT	35,200	35,200	-	-
A612-498-10-432	10 TELEPHONE SERVICES	650	650	-	-
A612-498-10-432	20 POSTAGE	500	500	-	-
A612-498-10-434	30 ADVERTISING	1,000	1,000	-	-
A612-498-10-435	40 PRINTING	500	500	-	-
A612-498-10-436	10 GENERAL LIABILITY	2,450	3,110	660	26.9%
A612-498-10-436	30 AUTOMOBILE INSURANCE	640	380	(260)	-40.6%

Account	Description	2004 BUDGET	2005 BUDGET	INCREASE (DECREASE)	% CHG
A612-498-10-43860	UTILITIES	8,000	8,000	-	-
A612-498-10-44010	BUILDING-REPAIR & MAINTENANCE	2,000	2,000	-	-
A612-498-10-44030	IMPROVEMENTS OTHER THAN BLDGS	9,000	16,000	7,000	77.8%
A612-498-10-44040	MACH & EQUIP-REPAIR & MTCE	4,000	790	(3,210)	-80.3%
A612-498-10-44190	CITY EQUIPMENT RENTAL	4,970	4,050	(920)	-18.5%
A612-498-10-44195	CITY RADIO SYSTEM RENTAL	450	450	-	-
A612-498-10-44330	DUES AND SUBSCRIPTIONS	50	100	50	100.0%
A612-498-10-44370	TRAVEL, TRAINING, CONFERENCES	250	-	(250)	-100.0%
	MACHINERY AND EQUIPMENT	28,000	-	(28,000)	-100.0%
A Spring Street	MUNICIPAL AIRPORT EXPENDITURES	139,160	120,730	(18,430)	-13.2%
A613-497-00-33401	LOCAL GOVERNMENT AID	179,300	· ·	(179,300)	-100.0%
A613-497-00-33404	STATE - PERA AID	1,420	1,420	-	-
A613-497-00-39204	TRANSFER - S/A BOND 1983E	117,610	117,610	_	-
	TRANSFER-STORM WATER UTILITY	58,250	58,250	-	-
	TRANSFER - PARK	11,850	-	(11,850)	-100.0%
A613-497-10-34111		2,000	2,000	· -	-
	INTEREST EARNINGS	80,000	80,000	_	-
	GREEN FEES VOLUNTARY FEES	2,500	2,500	-	-
	MERCHANDISE SALES-OTHER	5,100	5,100	_	-
A613-497-10-36282		2,500	2,500	_	-
	GR FEES-9 WEEKDAY	62,000	62,000	•	-
	GR FEES-18 WEEKDAY	90,000	90,000	_	
	GR FEES-JR/SR 9 WEEKDAY RESTR	14,110	14,110	-	_
	GR FEES-JR/SR 18 WEEKDAY RESTR	7,500	7,500	-	_
	GR FEES-9 WEEKEND/HOLIDAY	25,000	25,000	_	
	GR FEES-18 WEEKEND/HOLIDAY	65,000	65,000	_	-
	GR FEES-JR/SR 9 WKND/HLDY REST	4,000	4,000	_	-
	GR FEES-JR/SR 18 WKND/HLDY RES	2,410	2,410	_	_
	GREEN FEES - TOURNAMENTS	9,000	9,000	_	_
A613-497-10-38050		22,000	22,000	_	_
		60,000	60,000	_	_
	CARTS - 18 HOLES	42,000	42,000	_	
A613-497-10-38060		42,000 350	350	•	_
A613-497-10-38061				_	_
A613-497-10-38062		130,000	130,000	-	-
A613-497-10-38063		850	850	-	-
	PULL CART RENTAL	1,500	1,500	-	-
	PRIVATE CART FEES	6,000	6,000	-	-
	YOUTH ACTIVITY FEES	3,000	3,000	-	-
	RENTAL - MOORHEAD HIGH	500	500	-	-
	GREEN FEES VOLUNTARY FEES	2,500	2,500	-	-
	ADVERTISING SALES	3,000	3,000	-	-
	GPS ADVERTISING	•	32,400	32,400	-
	MERCHANDISE SALES-OTHER	26,000	26,000	-	-
A613-497-20-36282		2,500	2,500	-	-
A613-497-20-38040	GR FEES-9 WEEKDAY	48,000	48,000	-	-
A613-497-20-38041	GR FEES-18 WEEKDAY	85,000	85,000	-	-

Account	Description	2004 BUDGET	2005 BUDGET	INCREASE (DECREASE)	% CHG
A613-497-20-38042	GR FEES-JR/SR 9 WEEKDAY RESTR	2,000	2,000	-	-
A613-497-20-38043	GR FEES-JR/SR 18 WEEKDAY RESTR	4,000	4,000	-	-
A613-497-20-38044	GR FEES-9 WEEKEND/HOLIDAY	10,000	10,000	-	-
A613-497-20-38045	GR FEES-18 WEEKEND/HOLIDAY	75,000	75,000	-	-
A613-497-20-38046	GR FEES-JR/SR 9 WKND/HLDY REST	1,344	1,344	-	-
A613-497-20-38047	GR FEES-JR/SR 18 WKND/HLDY RES	3,450	3,450	-	-
A613-497-20 - 38048	GREEN FEES - 6 HOLES	700	700	-	-
A613-497-20-38049	GREEN FEES - TOURNAMENTS	46,000	46,000	-	_
A613-497-20-38050	CARTS - 9 HOLES	15,000	15,000	-	-
A613-497-20-38051	CARTS - 18 HOLES	85,000	93,550	8,550	10.1%
A613-497-20-38052	CARTS - 6 HOLES	200	200	-	-
A613-497-20-38060		32,500	32,500	_	-
	PATRON PASSES	700	700	-	_
A613-497-20-38062	SEASON PASSES	130,000	130,000	-	-
	PRIVATE CART FEES	2,600	2,600	<u>-</u>	
	YOUTH ACTIVITY FEES	3,000	3,000	<u>-</u>	
	TOURNAMENTS & OUTINGS	-	100,000	100,000	-
7.0.0	GOLF COURSE REVENUES	1,584,244	1,534,044	(50,200)	-3,2%
A613-497-00-46010	BOND PRINCIPAL	140,000	145,000	5,000	3.6%
A613-497-00-46110	BOND INTEREST	235,100	227,958	(7,142)	-3.0%
A613-497-00-46200	FISCAL AGENTS' FEES	200	375	175	87.5%
A613-497-00-49999	TO RESERVES	179,300	-	(179,300)	-100.0%
	GOLF COURSES - GENERAL EXPENDITURES	554,600	373,333	(181,267)	-32.7%
A613-497-10-41010	FULL-TIME EMPLOYEES-REGULAR	28,887	29,316	429	1.5%
A613-497-10-41040	TEMPORARY EMPLOYEES-REGULAR	29,500	29,500	-	-
A613-497-10-41210	PERA CONTRIBUTIONS	1,597	1,621	24	1.5%
A613-497-10-41220	FICA CONTRIBUTIONS	4,469	2,240	(2,229)	-49.9%
A613-497-10-41310	HEALTH INSURANCE	5,947	5,950	3	0.1%
A613-497-10-41330	LIFE INSURANCE	27	27	-	-
A613-497-10-41510	WORKER'S COMPENSATION	1,514	850	(664)	-43.9%
A613-497-10-42080	OFFICE SUPPLIES	250	250	_	-
A613-497-10-42190	OPERATING SUPPLIES	7,700	7,700	_	-
A613-497-10-42280	REPAIR & MTCE SUPPLIES	250	250	-	-
A613-497-10-42400	SMALL TOOLS & MINOR EQUIPMENT	2,000	2,000	-	-
A613-497-10-43090	ELECTRONIC DATA PROCESSING	1,790	1,800	10	0.6%
A613-497-10-43100	PROFESSIONAL SERVICES	5,400	5,400	-	-
A613-497-10-43210	TELEPHONE SERVICES	1,800	1,800	-	-
A613-497-10-43220	POSTAGE	100	100	-	-
A613-497-10-43430			3,500	_	_
	ADVERTISING	3,500	3,300	_	
A613-497-10-43540		3,500 1,600	1,600	-	-
			·	- (1,430)	-8.9%
	PRINTING GENERAL LIABILITY	1,600	1,600	- (1,430) -	-8.9% -
A613-497-10-43610 A613-497-10-43860	PRINTING GENERAL LIABILITY	1,600 16,040	1,600 14,610	- (1,430) - 2,000	-8.9% - 66.7%
A613-497-10-43610 A613-497-10-43860 A613-497-10-44010	PRINTING GENERAL LIABILITY UTILITIES	1,600 16,040 6,500	1,600 14,610 6,500	•	-
A613-497-10-43610 A613-497-10-43860 A613-497-10-44010 A613-497-10-44040	PRINTING GENERAL LIABILITY UTILITIES BUILDING-REPAIR & MAINTENANCE	1,600 16,040 6,500 3,000	1,600 14,610 6,500 5,000	•	-
A613-497-10-43610 A613-497-10-43860 A613-497-10-44010 A613-497-10-44040 A613-497-10-44190	PRINTING GENERAL LIABILITY UTILITIES BUILDING-REPAIR & MAINTENANCE MACH & EQUIP-REPAIR & MTCE	1,600 16,040 6,500 3,000 1,500	1,600 14,610 6,500 5,000 1,500	2,000 -	- 66.7% -

A613-497-10-44370 TRAVEL, TRAINING, CONFERENCES 500 500 - A613-497-10-44380 SALES TAX 29,600 29,600 - A613-497-10-44385 CREDIT CARD SERVICE CHARGES 5,100 5,100 - A613-497-10-44399 TRADE EXPENDITURES 2,500 2,500 - VILLAGE GREEN CLUB HOUSE EXPENDITURES 175,141 174,964 (177) A613-497-11-42190 OPERATING SUPPLIES 900 900 - A613-497-11-43100 PROFESSIONAL SERVICES 1,000 1,000 - A613-497-20-41010 FULL-TIME EMPLOYEES-REGULAR 40,919 43,026 2,107 A613-497-20-41040 TEMPORARY EMPLOYEES-REGULAR 34,000 34,000 - A613-497-20-41210 PERA CONTRIBUTIONS 2,262 2,379 117 A613-497-20-41210 FICA CONTRIBUTIONS 5,889 3,290 (2,599) A613-497-20-41310 HEALTH INSURANCE 6,076 6,417 341 A613-497-20-41510 WORKER'S COMPENSATION 2,003 630 (1,373) A613-497-20-42280 REPAIR & MTCE SUPPLIES 500 500 - A613-497-20-42280 REPAIR & MTCE S	5.1% -44.1% 5.6% 7.1% -68.5%
A613-497-10-44385 CREDIT CARD SERVICE CHARGES 5,100 5,100 - A613-497-10-44399 TRADE EXPENDITURES 2,500 2,500 - VILLAGE GREEN CLUB HOUSE EXPENDITURES 175,141 174,964 (177) A613-497-11-42190 OPERATING SUPPLIES 900 900 - A613-497-11-43100 PROFESSIONAL SERVICES 1,000 1,000 - VIG JUNIOR GOLF PROGRAM EXPENDITURES 1,900 1,900 - A613-497-20-41010 FULL-TIME EMPLOYEES-REGULAR 40,919 43,026 2,107 A613-497-20-41040 TEMPORARY EMPLOYEES-REGULAR 34,000 34,000 - A613-497-20-41210 PERA CONTRIBUTIONS 2,262 2,379 117 A613-497-20-41220 FICA CONTRIBUTIONS 5,889 3,290 (2,599) A613-497-20-41310 HEALTH INSURANCE 6,076 6,417 341 A613-497-20-41310 WORKER'S COMPENSATION 2,003 630 (1,373) A613-497-20-42180 OFFICE SUPPLIES 250 250 -	5.1% - 5.2% -44.1% 5.6% 7.1%
A613-497-10-44399 TRADE EXPENDITURES 2,500 2,500 - VILLAGE GREEN CLUB HOUSE EXPENDITURES 175,141 174,964 (177) A613-497-11-42190 OPERATING SUPPLIES 900 900 - A613-497-11-43100 PROFESSIONAL SERVICES 1,000 1,000 - VIG JUNIOR GOLF PROGRAM EXPENDITURES 1,900 1,900 - A613-497-20-41010 FULL-TIME EMPLOYEES-REGULAR 40,919 43,026 2,107 A613-497-20-41040 TEMPORARY EMPLOYEES-REGULAR 34,000 34,000 - A613-497-20-41210 PERA CONTRIBUTIONS 2,262 2,379 117 A613-497-20-41220 FICA CONTRIBUTIONS 5,889 3,290 (2,599) A613-497-20-41310 HEALTH INSURANCE 6,076 6,417 341 A613-497-20-41310 WORKER'S COMPENSATION 2,003 630 (1,373) A613-497-20-42800 OFFICE SUPPLIES 250 250 - A613-497-20-42280 REPAIR & MTCE SUPPLIES 500 500 -	5.1% - 5.2% -44.1% 5.6% 7.1%
VILLAGE GREEN CLUB HOUSE EXPENDITURES 175,141 174,964 (177) A613-497-11-42190 OPERATING SUPPLIES 900 900 - A613-497-11-43100 PROFESSIONAL SERVICES 1,000 1,000 - V/G JUNIOR GOLF PROGRAM EXPENDITURES 1,900 1,900 - A613-497-20-41010 FULL-TIME EMPLOYEES-REGULAR 40,919 43,026 2,107 A613-497-20-41040 TEMPORARY EMPLOYEES-REGULAR 34,000 34,000 - A613-497-20-41210 PERA CONTRIBUTIONS 2,262 2,379 117 A613-497-20-41220 FICA CONTRIBUTIONS 5,889 3,290 (2,599) A613-497-20-41310 HEALTH INSURANCE 6,076 6,417 341 A613-497-20-41330 LIFE INSURANCE 28 30 2 A613-497-20-41510 WORKER'S COMPENSATION 2,003 630 (1,373) A613-497-20-42080 OFFICE SUPPLIES 250 250 - A613-497-20-42190 OPERATING SUPPLIES 10,050 10,050 - A613-497-20-42280 REPAIR & MTCE SUPPLIES 500 500 - A613-497-20-43000 ELECTRONIC DATA PROCESSING	5.1% - 5.2% -44.1% 5.6% 7.1%
A613-497-11-42190 OPERATING SUPPLIES 900 900 - A613-497-11-43100 PROFESSIONAL SERVICES 1,000 1,000 - VIG JUNIOR GOLF PROGRAM EXPENDITURES 1,900 1,900 - A613-497-20-41010 FULL-TIME EMPLOYEES-REGULAR 40,919 43,026 2,107 A613-497-20-41040 TEMPORARY EMPLOYEES-REGULAR 34,000 34,000 - A613-497-20-41210 PERA CONTRIBUTIONS 2,262 2,379 117 A613-497-20-41220 FICA CONTRIBUTIONS 5,889 3,290 (2,599) A613-497-20-41310 HEALTH INSURANCE 6,076 6,417 341 A613-497-20-41310 LIFE INSURANCE 28 30 2 A613-497-20-41510 WORKER'S COMPENSATION 2,003 630 (1,373) A613-497-20-42080 OFFICE SUPPLIES 250 250 - A613-497-20-42080 OFFICE SUPPLIES 10,050 10,050 - A613-497-20-42280 REPAIR & MTCE SUPPLIES 500 500 500 - A613-497-20-42400 SMALL TOOLS & MINOR EQUIPMENT 5,000 5,000 - A613-497-20-43090 ELECTRONIC DATA PROCESSING 2,800 2,800 - A613-497-20-43100 PROFESSIONAL SERVICES 12,450 12,450 -	5.1% - 5.2% -44.1% 5.6% 7.1%
A613-497-11-43100 PROFESSIONAL SERVICES 1,000 1,000 - V/G JUNIOR GOLF PROGRAM EXPENDITURES 1,900 1,900 - A613-497-20-41010 FULL-TIME EMPLOYEES-REGULAR 40,919 43,026 2,107 A613-497-20-41040 TEMPORARY EMPLOYEES-REGULAR 34,000 34,000 - A613-497-20-41210 PERA CONTRIBUTIONS 2,262 2,379 117 A613-497-20-41220 FICA CONTRIBUTIONS 5,889 3,290 (2,599) A613-497-20-41310 HEALTH INSURANCE 6,076 6,417 341 A613-497-20-41330 LIFE INSURANCE 28 30 2 A613-497-20-41510 WORKER'S COMPENSATION 2,003 630 (1,373) A613-497-20-4280 OFFICE SUPPLIES 250 250 - A613-497-20-42190 OPERATING SUPPLIES 10,050 10,050 - A613-497-20-42200 SMALL TOOLS & MINOR EQUIPMENT 5,000 5,000 - A613-497-20-43100 PROFESSIONAL SERVICES 12,450 12,450 -	5.2% -44.1% 5.6% 7.1%
V/G JUNIOR GOLF PROGRAM EXPENDITURES 1,900 1,900 - A613-497-20-41010 FULL-TIME EMPLOYEES-REGULAR 40,919 43,026 2,107 A613-497-20-41040 TEMPORARY EMPLOYEES-REGULAR 34,000 34,000 - A613-497-20-41210 PERA CONTRIBUTIONS 2,262 2,379 117 A613-497-20-41220 FICA CONTRIBUTIONS 5,889 3,290 (2,599) A613-497-20-41310 HEALTH INSURANCE 6,076 6,417 341 A613-497-20-41330 LIFE INSURANCE 28 30 2 A613-497-20-421610 WORKER'S COMPENSATION 2,003 630 (1,373) A613-497-20-42080 OFFICE SUPPLIES 250 250 - A613-497-20-42190 OPERATING SUPPLIES 10,050 10,050 - A613-497-20-42280 REPAIR & MTCE SUPPLIES 500 500 - A613-497-20-42400 SMALL TOOLS & MINOR EQUIPMENT 5,000 5,000 - A613-497-20-43000 ELECTRONIC DATA PROCESSING 2,800 2,800 - A613-497-20-43100 PROFESSIONAL SERVICES 12,450 12,450 -	5.2% -44.1% 5.6% 7.1%
A613-497-20-41010 FULL-TIME EMPLOYEES-REGULAR A613-497-20-41040 TEMPORARY EMPLOYEES-REGULAR A613-497-20-41210 PERA CONTRIBUTIONS A613-497-20-41220 FICA CONTRIBUTIONS A613-497-20-41220 FICA CONTRIBUTIONS A613-497-20-41230 HEALTH INSURANCE A613-497-20-41310 HEALTH INSURANCE B613-497-20-41330 LIFE INSURANCE B613-497-20-41510 WORKER'S COMPENSATION A613-497-20-42080 OFFICE SUPPLIES A613-497-20-42080 OFFICE SUPPLIES A613-497-20-42190 OPERATING SUPPLIES A613-497-20-42280 REPAIR & MTCE SUPPLIES A613-497-20-42280 REPAIR & MTCE SUPPLIES A613-497-20-42400 SMALL TOOLS & MINOR EQUIPMENT A613-497-20-43090 ELECTRONIC DATA PROCESSING A613-497-20-43100 PROFESSIONAL SERVICES	5.2% -44.1% 5.6% 7.1%
A613-497-20-41040 TEMPORARY EMPLOYEES-REGULAR A613-497-20-41210 PERA CONTRIBUTIONS 2,262 2,379 117 A613-497-20-41220 FICA CONTRIBUTIONS 5,889 3,290 (2,599) A613-497-20-41310 HEALTH INSURANCE 6,076 6,417 341 A613-497-20-41330 LIFE INSURANCE 28 30 2 A613-497-20-41510 WORKER'S COMPENSATION 2,003 630 (1,373) A613-497-20-42080 OFFICE SUPPLIES 250 250 A613-497-20-42190 OPERATING SUPPLIES 10,050 10,050 - A613-497-20-42280 REPAIR & MTCE SUPPLIES 500 500 - A613-497-20-42280 SMALL TOOLS & MINOR EQUIPMENT 5,000 5,000 - A613-497-20-43090 ELECTRONIC DATA PROCESSING 2,800 2,800 - A613-497-20-43100 PROFESSIONAL SERVICES 12,450 12,450	5.2% -44.1% 5.6% 7.1%
A613-497-20-41210 PERA CONTRIBUTIONS 2,262 2,379 117 A613-497-20-41220 FICA CONTRIBUTIONS 5,889 3,290 (2,599) A613-497-20-41310 HEALTH INSURANCE 6,076 6,417 341 A613-497-20-41330 LIFE INSURANCE 28 30 2 A613-497-20-41510 WORKER'S COMPENSATION 2,003 630 (1,373) A613-497-20-42080 OFFICE SUPPLIES 250 250 - A613-497-20-42080 OPFICE SUPPLIES 10,050 10,050 - A613-497-20-42190 OPERATING SUPPLIES 500 500 - A613-497-20-42280 REPAIR & MTCE SUPPLIES 500 500 - A613-497-20-42400 SMALL TOOLS & MINOR EQUIPMENT 5,000 5,000 - A613-497-20-43090 ELECTRONIC DATA PROCESSING 2,800 2,800 - A613-497-20-43100 PROFESSIONAL SERVICES 12,450 12,450 -	-44.1% 5.6% 7.1%
A613-497-20-41220 FICA CONTRIBUTIONS A613-497-20-41310 HEALTH INSURANCE A613-497-20-41330 LIFE INSURANCE A613-497-20-41330 LIFE INSURANCE A613-497-20-41510 WORKER'S COMPENSATION A613-497-20-42080 OFFICE SUPPLIES A613-497-20-42190 OPERATING SUPPLIES A613-497-20-42280 REPAIR & MTCE SUPPLIES A613-497-20-42280 REPAIR & MTCE SUPPLIES A613-497-20-42400 SMALL TOOLS & MINOR EQUIPMENT A613-497-20-43100 PROFESSIONAL SERVICES A613-497-20-43100 PROFESSIONAL SERVICES A613-497-20-43100 PROFESSIONAL SERVICES A613-497-20-43100 T2,450 A613-497-20-43100 PROFESSIONAL SERVICES	-44.1% 5.6% 7.1%
A613-497-20-41310 HEALTH INSURANCE A613-497-20-41330 LIFE INSURANCE 28 30 2 A613-497-20-41510 WORKER'S COMPENSATION 2,003 630 (1,373) A613-497-20-42080 OFFICE SUPPLIES 250 250 - A613-497-20-42190 OPERATING SUPPLIES 10,050 10,050 - A613-497-20-42280 REPAIR & MTCE SUPPLIES 500 500 - A613-497-20-42400 SMALL TOOLS & MINOR EQUIPMENT 5,000 5,000 - A613-497-20-43000 ELECTRONIC DATA PROCESSING 2,800 2,800 - A613-497-20-43100 PROFESSIONAL SERVICES 12,450 12,450 -	5.6% 7.1%
A613-497-20-41330 LIFE INSURANCE 28 30 2 A613-497-20-41510 WORKER'S COMPENSATION 2,003 630 (1,373) A613-497-20-42080 OFFICE SUPPLIES 250 250 - A613-497-20-42190 OPERATING SUPPLIES 10,050 10,050 - A613-497-20-42280 REPAIR & MTCE SUPPLIES 500 500 - A613-497-20-42400 SMALL TOOLS & MINOR EQUIPMENT 5,000 5,000 - A613-497-20-43090 ELECTRONIC DATA PROCESSING 2,800 2,800 - A613-497-20-43100 PROFESSIONAL SERVICES 12,450 12,450 -	7.1%
A613-497-20-41330 LIFE INSURANCE 28 30 2 A613-497-20-41510 WORKER'S COMPENSATION 2,003 630 (1,373) A613-497-20-42080 OFFICE SUPPLIES 250 250 - A613-497-20-42190 OPERATING SUPPLIES 10,050 10,050 - A613-497-20-42280 REPAIR & MTCE SUPPLIES 500 500 - A613-497-20-42400 SMALL TOOLS & MINOR EQUIPMENT 5,000 5,000 - A613-497-20-43090 ELECTRONIC DATA PROCESSING 2,800 2,800 - A613-497-20-43100 PROFESSIONAL SERVICES 12,450 12,450 -	
A613-497-20-41510 WORKER'S COMPENSATION 2,003 630 (1,373) A613-497-20-42080 OFFICE SUPPLIES 250 250 - A613-497-20-42190 OPERATING SUPPLIES 10,050 10,050 - A613-497-20-42280 REPAIR & MTCE SUPPLIES 500 500 - A613-497-20-42400 SMALL TOOLS & MINOR EQUIPMENT 5,000 5,000 - A613-497-20-43000 ELECTRONIC DATA PROCESSING 2,800 2,800 - A613-497-20-43100 PROFESSIONAL SERVICES 12,450 12,450 -	-68.5% -
A613-497-20-42080 OFFICE SUPPLIES 250 250 - A613-497-20-42190 OPERATING SUPPLIES 10,050 10,050 - A613-497-20-42280 REPAIR & MTCE SUPPLIES 500 500 - A613-497-20-42400 SMALL TOOLS & MINOR EQUIPMENT 5,000 5,000 - A613-497-20-43090 ELECTRONIC DATA PROCESSING 2,800 2,800 - A613-497-20-43100 PROFESSIONAL SERVICES 12,450 12,450 -	-
A613-497-20-42190 OPERATING SUPPLIES 10,050 10,050 - A613-497-20-42280 REPAIR & MTCE SUPPLIES 500 500 - A613-497-20-42400 SMALL TOOLS & MINOR EQUIPMENT 5,000 5,000 - A613-497-20-43090 ELECTRONIC DATA PROCESSING 2,800 2,800 - A613-497-20-43100 PROFESSIONAL SERVICES 12,450 12,450 -	
A613-497-20-42280 REPAIR & MTCE SUPPLIES 500 500 - A613-497-20-42400 SMALL TOOLS & MINOR EQUIPMENT 5,000 5,000 - A613-497-20-43090 ELECTRONIC DATA PROCESSING 2,800 2,800 - A613-497-20-43100 PROFESSIONAL SERVICES 12,450 12,450 -	-
A613-497-20-43090 ELECTRONIC DATA PROCESSING A613-497-20-43100 PROFESSIONAL SERVICES 5,000 5,000 - 2,800 2,800 - 12,450 12,450 -	_
A613-497-20-43090 ELECTRONIC DATA PROCESSING 2,800 - A613-497-20-43100 PROFESSIONAL SERVICES 12,450 - 12,450 -	_
A613-497-20-43100 PROFESSIONAL SERVICES 12,450 -	_
	_
A613-497-20-43105 GPS ADVERTISING COMMISSION - 8,100 8,100	_
	_
	_
7,616 16, 26 16226 7 66 1762	_
A613-497-20-43430 ADVERTISING 3,500 -	-
A613-497-20-43540 PRINTING 2,000 -	2 20/
A613-497-20-43610 GENERAL LIABILITY 21,610 21,110 (500)	- 2.3%
A613-497-20-43860 UTILITIES 18,000 -	-
A613-497-20-44010 BUILDING-REPAIR & MAINTENANCE 4,000 -	-
A613-497-20-44030 IMPROVEMENTS OTHER THAN BLDGS 250 -	-
A613-497-20-44040 MACH & EQUIP-REPAIR & MTCE 2,000 -	
A613-497-20-44190 CITY EQUIPMENT RENTAL 22,430 23,950 1,520	6.8%
A613-497-20-44330 DUES AND SUBSCRIPTIONS 700 -	-
A613-497-20-44370 TRAVEL, TRAINING, CONFERENCES 500 -	-
A613-497-20-44380 SALES TAX 31,900 -	-
A613-497-20-44385 CREDIT CARD SERVICE CHARGES 5,800 -	-
A613-497-20-44399 TRADE EXPENDITURES 2,500 -	-
A613-497-20-45400 MACHINERY AND EQUIPMENT - 42,000 42,000	-
MEADOWS PRO SHOP EXPENDITURES 240,117 289,832 49,715	20,7%
A613-497-21-42190 OPERATING SUPPLIES 1,100 -	-
A613-497-21-43100 PROFESSIONAL SERVICES 1,200 1,200 -	-
MDWS JUNIOR GOLF PROGRAM EXPENDITURES 2,300 2,300 -	g Carolina •
A613-497-30-43105 MARKETING COMMISSION - 25,000 25,000	-
MEADOWS GOLF COURSE MTCE EXPENDITURES - 25,000 25,000	
A614-497-00-36221 LAND LEASE - 10,800 10,800	# 1655 £ 7
A614-497-10-34111 POP COMMISSION - 4,000 4,000	-

Account	Description	2004 BUDGET	2005 BUDGET	INCREASE (DECREASE)	% CHG
A614-497-10-34112	2 VENDING MACHINE COMMISSION	-	200	200	-
) GR FEES-9 WEEKDAY	-	41,000	41,000	-
	I GR FEES-18 WEEKDAY	-	9,000	9,000	-
	2 GR FEES-JR/SR 9 WEEKDAY RESTR	-	5,000	5,000	-
	3 GR FEES-JR/SR 18 WEEKDAY RESTR	-	1,500	1,500	_
	GR FEES-9 WEEKEND/HOLIDAY	-	31,100	31,100	-
	5 GR FEES-18 WEEKEND/HOLIDAY	_	8,000	8,000	-
	G GR FEES-JR/SR 9 WKND/HLDY REST	-	1,200	1,200	-
	GR FEES-JR/SR 18 WKND/HLDY RES	-	400	400	-
	GREEN FEES - TOURNAMENTS	-	500	500	-
	PATRON PASSES	-	600	600	-
	2 SEASON PASSES	-	1,500	1,500	-
) YOUTH ACTIVITY FEES	_	2,500	2,500	_
7,014 407 11 047 0	TOWN & COUNTRY REVENUES	(1. ***) (1. ***) (2. ***)	117,300	117,300	Santa a la
A614-497-00-49999	\$\$\\\\\\\\\\\\\\\\\\\\\\\\\\\\\\\\\\\\	- 第3007.8504.846666678	10,800	10,800	
	TOWN & COUNTRY EXPENDITURES		10,800	10,800	
A614-497-10-41040) TEMPORARY EMPLOYEES-REGULAR		60,000	60,000	
A614-497-10-41210	PERA CONTRIBUTIONS	-	3,318	3,318	-
	FICA CONTRIBUTIONS	-	4,590	4,590	-
) WORKER'S COMPENSATION	-	1,644	1,644	
	OFFICE SUPPLIES	-	100	100	•
) INSTRUCTORS FEES	-	1,000	1,000	_
) TELEPHONE SERVICES	-	750	750	-
A614-497-10-43220		-	150	150	_
A614-497-10-43430		-	750	750	-
A614-497-10-43540		-	500	500	-
) GENERAL LIABILITY	-	2,500	2,500	_
A614-497-10-43860		-	1,300	1,300	_
) BUILDING-REPAIR & MAINTENANCE	-	500	500	_
A614-497-10-44180		-	1,300	1,300	_
) TRAVEL, TRAINING, CONFERENCES	_	500	500	_
7014-407-10-4407	TOWN & COUNTRY EXPENDITURES	*	78,902	78,902	
A615-498-50-33401	LOCAL GOVERNMENT AID	370,700	250) 68 (14 54 1 57)	(370,700)	-100.0%
	STATE - PERA AID	520	520	-	-
) TELEPHONE COMMISSION	100	100	-	-
	POP COMMISSION	7,000	7,000	-	_
	2 VENDING MACHINE COMMISSION	4,000	5,000	1,000	25.0%
	3 VIDEO GAMES COMMISSIONS	700	750	50	7.1%
A615-498-50-34740		35,000	35,000		-
) INTEREST EARNINGS	15,000	5,000	(10,000)	-66.7%
) RENTAL - HIGH SCHOOL	79,500	84,286	4,786	6.0%
	MOORHEAD HIGH LEASE PURCHASE	68,400	68,400	-,,,,,,,	-
	RENTAL - CONCORDIA	25,000	25,000	<u>-</u>	-
	RENTAL - CONCORDIA RENTAL - FIGURE SKATING CLUB	48,000	48,000	<u>-</u>	-
		1,000	1,200	200	20.0%
	RENTAL - JUNIOR HOCKEY	64,727	65,000	273	0.4%
A010-498-00-36228	B RENTAL - OTHER	04,121	00,000	213	0.470

Account	Description	2004 BUDGET	2005 BUDGET	INCREASE (DECREASE)	_% CHG
A615-498-50-36229	NON-ICE RENTAL	9,200	9,200	_	-
	ADVERTISING SALES	9,800	10,000	200	2.0%
	SALE OF MERCHANDISE	1,000	500	(500)	-50.0%
A615-498-50-36282	SKATE SHARPENING	1,000	1,000	·	-
	TRANSFER - PARK FUND	105.749	91,510	(14,239)	-13.5%
	ICE SHOW TICKETS	9,000	10,000	1,000	11.1%
	LEARN TO SKATE/MOM & TOT/ADV	9,800	9,800	· •	-
	FIGURE SKATING (ADVANCED)	8,300	8,300	-	-
	SPORT CENTER REVENUES	873,496	485,566	(387,930)	-44,4%
A615-498-50-41010	FULL-TIME EMPLOYEES-REGULAR	110,610	103,856	(6,754)	-6.1%
A615-498-50-41040	TEMPORARY EMPLOYEES-REGULAR	36,000	37,000	1,000	2.8%
	PERA CONTRIBUTIONS	5,894	5,741	(153)	- 2.6%
	FICA CONTRIBUTIONS	10,903	7,942	(2,961)	- 27.2%
	HEALTH INSURANCE	9,277	9,797	520	5.6%
A615-498-50-41330		65	63	(2)	-3.1%
	WORKER'S COMPENSATION	2,675	2,585	(90)	-3.4%
	OFFICE SUPPLIES	300	400	100	33.3%
	CLEANING SUPPLIES	2,500	2,600	100	4.0%
A615-498-50-42120		3,800	3,800	-	-
	CHEMICALS & CHEMICAL PRODUCTS	300	400	100	33.3%
	OPERATING SUPPLIES	11,500	11,800	300	2.6%
	REPAIR & MTCE SUPPLIES	7,500	7,700	200	2.7%
	RETAIL MERCHANDISE-CONCESSIONS	19,000	19,000	_	-
	PROFESSIONAL SERVICES	500	500	-	-
	TELEPHONE SERVICES	1,000	1,000	-	-
A615-498-50-43430		1,000	1,000	-	-
	GENERAL LIABILITY	14,840	11,540	(3,300)	-22.2%
	AUTOMOBILE INSURANCE	210	190	(20)	-9.5%
A615-498-50-43860		140,000	142,000	2,000	1.4%
	BUILDING-REPAIR & MAINTENANCE	14,500	14,500	-	-
	IMPROVEMENTS OTHER THAN BLDGS	1,000	1,000	-	-
	MACH & EQUIP-REPAIR & MTCE	10,500	10,500	-	-
	CITY EQUIPMENT RENTAL	3,430	3,450	20	0.6%
	CITY RADIO SYSTEM RENTAL	270	270	-	-
	DUES AND SUBSCRIPTIONS	250	250	-	-
A615-498-50-44370	TRAVEL, TRAINING, CONFERENCES	1,000	1,000	-	-
A615-498-50-44380	SALES TAX	7,000	7,000	-	-
A615-498-50-46010		40,000	40,000	-	-
A615-498-50-46110		19,722	17,782	(1,940)	-9.8%
	FISCAL AGENTS' FEES	750	750	-	-
A615-498-50-49999		370,700	-	(370,700)	-100.0%
14.3c (1250) 67.46	SPORT CENTER OPERATIONS EXPENDITURES	846,996	465,416	(381,580)	-45.1%
A615-498-51-42190	OPERATING SUPPLIES	1,000	1,000	=	-
A615-498-51-43100	PROFESSIONAL SERVICES	3,000	3,000	-	-
A615-498-51-43540	PRINTING	1,200	2,300	1,100	91.7%
A615-498-51 - 44180	RENTALS	1,800	1,800	-	-

Account	Description	2004 BUDGET	2005 BUDGET	INCREASE (DECREASE)	% CHG
THE STATE OF THE S	ICE SHOW EXPENDITURES	7,000	8,100	1,100	15.7%
A615-498-52-41040	TEMPORARY EMPLOYEES-REGULAR	9,800	9,000	(800)	-8.2%
A615-498-52-41220	FICA CONTRIBUTIONS	750	800	50	6.7%
A615-498-52-41510	WORKER'S COMPENSATION	200	250	50	25.0%
A615-498-52-42190	OPERATING SUPPLIES	2,000	2,000	-	-
	LEARN TO SKATE EXPENDITURES	12,750	12,050	(700)	-5.5%
A615-498-53-41040	TEMPORARY EMPLOYEES-REGULAR	5,700	•	(5,700)	-100.0%
A615-498-53-41220	FICA CONTRIBUTIONS	440	-	(440)	-100.0%
A615-498-53-41510	WORKER'S COMPENSATION	110	-	(110)	-100.0%
A615-498-53-42190	OPERATING SUPPLIES	500	-	(500)	-100.0%
Angle N. St. of Physics and Physics (1997)	SUMMER ICE EXPENDITURES	6,750		(6,750)	-100.0%
	TOTAL CSD REVENUES	\$7,216,054	\$7,124,371		
	TOTAL CSD EXPENDITURES	\$6,541,726	\$6,303,144		

CAPITAL PROJECTS SUMMARY

YEAR	COST	DESCRIPTION	YEAR	COST	DESCRIPTION
2004	1,834,000	3RD STREET RELOCATION			CITY HALL RENOVATION
			2003	134,561	REHAB COUNCIL CHAMBER
2005	1,777,761	AIRPORT IMPROVEMENTS	2004	21,000	SECURITY SYSTEM
			2004	156,059	CHILLER REPLACEMENT
2005	710,446	BUS REPLACEMENTS (3)	2004	140,000	ELEVATOR UPGRADES
			2004	5,000	CHAMBERS - GLASS DOORS/DIVIDERS
2003	100,000	ACQUIRE MARTIN PROP		456,620	
2004	107,103	ACQUIRE MARTIN PROP			·
2005	109,000	ACQUIRE MARTIN PROP			MASS TRANSIT FACILITY
2006	106,000	ACQUIRE MARTIN PROP	2005	233,333	Local Share 20%
2007	103,000	ACQUIRE MARTIN PROP	2006	233,334	Local Share 20%
•	525,103	-		1,866,666	Federal share 80%
		-		2,333,333	_
2004	105,000	PLAY GROUND EQUIP (3 @ \$35K EA)			
2005	105,000	PLAY GROUND EQUIP (3 @ \$35K EA)			DOWNTOWN HAZ. REMOVAL
2006	105,000	PLAY GROUND EQUIP (3 @ \$35K EA)	2004		EAST OF 4TH AND SO OF MAIN
2007	105,000	PLAY GROUND EQUIP (3 @ \$35K EA)	2004		WEST OF 4TH
2008	105,000	PLAY GROUND EQUIP (3 @ \$35K EA)		1,649,400	_
	525,000	_			
					DOWNTOWN DEMOLITION
2004	2,604,502	RAIL SAFETY	2004	•	EAST OF 4TH AND SO OF MAIN
2005	1,111,111				_WEST OF 4TH
	98,276	POTENTIAL COSTS		559,000	_
	206,900	ENGINEERING			
_	4,020,789	_			YEARS NOT YET DETERMINED
				410,000	RESCUE PUMPER
2005	583,530	RAILSCAPE			
					FIRE - UPGRADE SOUTH STATION
2003	1,500,000			•	BAY FOR HAZMAT VEHICLE
	1,000,000	20/21 S.E. MAIN ENG, SITE ACQ			TRAINING TOWER
	2,500,000	_			PROPANE BURN BUILDING
				3,350,000	_
2004	902,037	BRIDGEHEAD PLAZA			
				0	SPORTS CENTER
2003	300,000	BROWNFIELD GRANT - DWNTN		25,000	Phase 2: remodel C&D team rooms
				750 000	Phase 3: remodel A-D team rooms (2006/07)
2004	3,847,785	MCCARA - IMPROVEMENT EXP'N		•	South Rink: floor and boards
					HVAC in Burggraf Area
2003	776,000	SOIL CLEANUP - REGENCY			Running Track Repairs
					Flooring + Stairs in south players boxes
					Trade-in Zamboni (1987 model)
		DOMESTICAL ADDITIONAL PRI			Add ceiling in Burggraf area -
0000	4 000 101	DOWNTOWN ACQUISITION / RPL		954,000	-
2003		EAST OF 4TH AND SO OF MAIN			HUIC EACH ITY
2004		WEST OF 4TH		2 000 000	HHIC FACILITY Poof & Stave Church Security
	2,487,824	-		∠,∪∪∪,∪∪∪	Roof & Stave Church Security